# State Asset Acquisition Program

2003-04



**New South Wales** 

**Budget Paper No. 4** 

#### **TABLE OF CONTENTS**

| Chapter 1: | TOTAL STATE PROGRAM  |      |
|------------|--|------|
| 1.1        | Introduction   | . 1  |
| 1.2        | Expenditure Trends   | . 2  |
| 1.3        | 2003-04 Program  | . 2  |
| Chapter 2: | GENERAL GOVERNMENT SECTOR ASSET ACQUISITION PROGRAM                |      |
| 2.1        | 2002-03 Program Outcome  | 5    |
| 2.2        | 2003-04 Program  | . 5  |
| Chapter 3: | PUBLIC TRADING ENTERPRISE SECTOR ASSET ACQUISITION PROGRAM         |      |
| 3.1        | Overview   | 19   |
| 3.2        | 2002-03 Program Outcome  | 19   |
| 3.3        | 2003-04 Program  | . 20 |
| Chapter 4: | STATE ASSET MANAGEMENT   |      |
| 4.1        | Overview   | 27   |
| 4.2        | General Government Sector  | 27   |
| 4.3        | Public Financial and Trading Enterprise Sectors                    | 30   |
| Chapter 5: | ASSET ACQUISITION PROJECTS   |      |
| 5.1        | Introduction   | 33   |
| 5.2        | General Government Sector Projects (including agency index)        | 35   |
| 5.3        | Public Trading Enterprise Sector Projects (including agency index) | 97   |
| Chapter 6: | AGENCY CONTACTS  | 122  |

#### CHAPTER 1: TOTAL STATE PROGRAM

#### 1.1 INTRODUCTION

An analysis of the State's asset acquisition program and review of the Government's asset management policies is contained in this Budget Paper.

Chapters 2 and 3 contain a complete review of the State's asset acquisition program. A detailed listing of major projects is provided in Chapter 5. Chapter 4 examines the Government's fixed asset management strategies.

The asset acquisition program provides for the construction, acquisition and upgrading of the physical assets of the State. In addition, assets controlled under finance leases are now included as part of asset acquisitions for the first time.

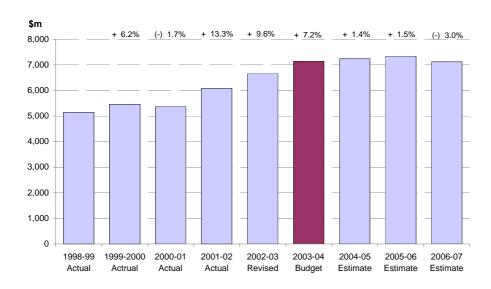
The New South Wales Governments asset acquisition program plays a key role in the growth and development of the State economy by providing the basic infrastructure required by industry for urban and rural development and by providing the social infrastructure essential for the efficient and effective delivery of community services.

The asset acquisition program is presented on an accrual basis. Historical data is presented in nominal dollars.

The state asset acquisition program represents planned expenditure at a point in time and, as with any plan, circumstances and priorities may change during the course of the financial year. In past years there have been moderate variations, either increases or decreases, between the budgeted capital expenditure and the actual outcomes, reflecting a range of factors such as weather conditions, planning delays, price movements varying from those forecast and revisions to the scope of the projects.

#### 1.2 EXPENDITURE TRENDS

**Chart 1.1: State Asset Acquisition Program** 



In the four years to 30 June 2007, the state asset acquisition program is expected to total \$28,836 million.

This is an increase of \$5,268 million, or 22.4 percent, on the \$23,568 million spent in the four years to 30 June 2003.

The increase in the four-year program is driven by new spending on police, schools, rail, housing, roads and electricity infrastructure.

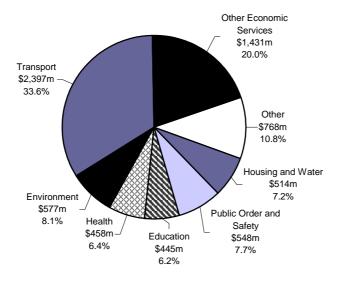
Major new capital works with a completed cost of \$3,412 million will begin in 2003-04 with spending of \$1,165 million in that year.

#### 1.3 2003-04 PROGRAM

The asset acquisition program analysis is presented under policy areas adapted from Australian Bureau of Statistics categories. This classification means that a Department's activities could be spread over a number of policy areas with expenditure classified accordingly. For example, Australian Inland Energy Water Infrastructure's energy-related expenditure is included in other economic services, water-related expenditure in housing and water, and sewerage-related programs in the environment protection policy area.

After the March 2003 State Election, the structure of some Ministerial portfolios and agencies has changed. As a result, their program structures are not finalised and the classification of projects to policy areas may alter.

Chart 1.2: State Asset Acquisition Program, 2003-04, by Policy Area



Total = \$7,138 million

The state asset acquisition program is jointly carried out in the general government and public trading enterprise sectors. General government sector agencies are engaged in essential public services such as roads, health, education and police. On the other hand, public trading enterprise sector agencies provide major economic infrastructure assets such as water, power, housing and public transport, and have a commercial charter.

A summary of forward year expenditure in the general government and public trading enterprise sectors is shown in Table 1.1. An analysis of expenditures in the two sectors is presented in Chapters 2 and 3, respectively.

**Table 1.1: State Asset Acquisition Program Summary** 

|   | 2002-03 | 2002-03 | 2003-04 | 2004-05  | 2005-06  | 2006-07  |
|---|---------|---------|---------|----------|----------|----------|
|   | Budget  | Revised | Budget  | Estimate | Estimate | Estimate |
|   | \$m     | \$m     | \$m     | \$m      | \$m      | \$m      |
| General Government Sector                         | 3,022   | 3,393   | 3,499   | 3,262    | 3,342    | 3,286    |
| Public Trading Enterprise Sector                  | 3,331   | 3,269   | 3,640   | 3,975    | 4,002    | 3,835    |
| State Asset Acquisition<br>Program <sup>(a)</sup> | 6,350   | 6,661   | 7,138   | 7,235    | 7,343    | 7,120    |

<sup>(</sup>a) Total state asset acquisition may not total general government and public trading enterprise sector acquisitions because of intersectoral purchases cancelling out on consolidation.

## CHAPTER 2: GENERAL GOVERNMENT SECTOR ASSET ACQUISITION PROGRAM

#### 2.1 2002-03 PROGRAM OUTCOME

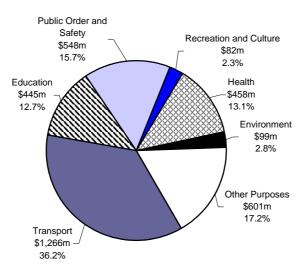
Asset acquisitions by the general government sector in 2002-03 are expected to total \$3,393 million. This is an increase of \$371 million or 12.3 percent against the original estimate, and \$297 million or 9.6 percent against the 2001-02 actual result.

The \$371 million increase over budget is mainly due to increased expenditure in the education, public order and safety, and transport policy areas. In addition, finance leases are now included in asset acquisitions.

#### 2.2 2003-04 PROGRAM

The 2003-04 asset acquisition program of the general government sector is estimated to be \$3,499 million, which is \$106 million or 3.1 percent higher than the 2002-03 revised estimates. Most of the increased spending will be in the public order and safety, and education policy areas.

Chart 1.3: General Government Sector Asset Acquisitions, 2003-04, by Policy Area



Total = \$3,499 million

The main features of the general government sector's 2003-04 asset acquisition program are:

#### **HEALTH**

Asset acquisitions in the health policy area will total \$458 million in 2003-04, of which the Department of Health accounts for \$457 million. The Department will undertake a substantial asset acquisition program amounting to \$1,944 million over the next four years.

During 2003-04, funding has been allocated to the following new projects:

- upgrading of Department of Health and NSW Ambulance Service equipment to improve response and treatment capacity for victims of a terrorist attack, at a total cost of \$4.1 million in 2003-04;
- commencement of Mental Health Stage 3a including a 15-bed Intensive Psychiatric Care Unit at Macquarie Hospital and a 20-bed non-acute facility to service the Western Mental Health Network, at an estimated total cost of \$12 million with spending of \$1 million in 2003-04;

- commencement of a new Forensic Hospital comprising 120 beds for forensic mental health patients and 15 high security non-forensic beds for civilian patients, at an estimated total cost of \$57.6 million with initial planning costs of \$0.5 million in 2003-04;
- ♦ implementation of Information Management and Technology Patient and Clinical Systems to complement the Patient Administration System already underway, at an estimated total cost of \$42.5 million with expenditure of \$2.5 million in 2003-04;
- ◆ provision of the Information Management and Technology Infrastructure to support the current system upgrade to Patient, Clinical and Corporate Services groups, at an estimated total cost of \$15 million with expenditure of \$1 million in 2003-04;
- ♦ planning for future major projects including the redevelopment of Bathurst/Orange Hospitals, Mid North Coast Area Health Service Radiotherapy Service, Wagga Wagga Hospital and the Richmond Clinic at Lismore Base Hospital at a cost of \$1 million in 2003-04; and
- ♦ planning for the Rural Hospital and Health Services Program in Batlow, Bingara, Bombala, Dunedoo, Guyra, Junee, Merriwa, Portland, Berrigan, Tinga, Tottenham, Tullamore, Walcha and Warialda, at a cost of \$1 million in 2003-04.

In additional, significant funding has been allocated to continue work on the following major asset strategies:

- Central Coast Health Access Plan with spending of \$68.8 million in 2003-04;
- ◆ Central Sydney Resource Transition Program with spending of \$16.3 million in 2003-04;
- Newcastle Strategy with spending of \$16.2 million in 2003-04;
- ♦ Illawarra Area Health Service Strategy Stage 2 with spending of \$12.9 million in 2003-04;
- ◆ Royal North Shore Hospital Redevelopment Stages 1 and 2 with spending of \$10.2 million in 2003-04; and
- Macarthur Sector Strategy with spending of \$8.5 million in 2003-04.

Expenditure on other ongoing works is detailed in Chapter 5.

#### **EDUCATION**

Asset acquisitions in the education policy area will total \$445 million in 2003-04. The focus of the program will be on the continuation of the Schools Improvement Package, announced in 2001-02. Over the next four years, around \$1.2 billion will be available to provide for a significant upgrade of school accommodation and the expansion of internet services for staff and students.

#### Funding provides for:

- ♦ commencement of 27 major new works projects in schools, at an estimated total cost of \$200 million (\$36.2 million in 2003-04), including new pre-schools, various upgradings, replacement of demountable classrooms with permanent facilities, libraries, school halls and gymnasiums and expansion of facilities to meet the Government's commitment to lower class sizes;
- ♦ \$50 million in 2003-04 for major enhancements in information and communication technology, including provision for corporate services business reform and network bandwidth at schools and colleges as part of the Government's strategy of improving internet services and e-learning opportunities;
- ♦ continuation of more than 70 school projects commenced in previous years at an estimated total cost of more than \$312 million (\$163 million in 2003-04). These projects comprise new or replacement schools, major upgradings and refurbishments including projects at Banora Point, Bogangar, Denistone East, Dorrigo, Glenbrook, Merrylands, Kiama, Lightning Ridge, Merimbula, Randwick and Sefton.

Sixteen of the above 70 continuing school projects are being undertaken as part of the Revitalisation of Inner Sydney Schools program. These include the redevelopment of facilities for Alexandria Park Community School, Cleveland Street Intensive English High School, Rose Bay Secondary College, and the Sydney Secondary College campuses at Balmain, Blackwattle Bay and Leichhardt. \$45 million will be spent on this program in 2003-04;

- ♦ \$83 million in 2003-04 on a wide range of minor miscellaneous works projects, including continuation of air-conditioning demountable classrooms and upgrading of student and teacher facilities;
- ♦ commencement of 14 new TAFE projects with an estimated total cost of more than \$56 million, including new facilities at Belmont, Blue Mountains, Granville, Mudgee and Wagga Wagga (\$16.5 million in 2003-04);

- ♦ continuation of 24 projects commenced in previous years at an estimated total cost of more than \$120 million including \$41.9 million in 2003-04. These projects include the construction of a new multi-storey building at the Ultimo campus of the TAFE NSW Sydney Institute at an estimated total cost of more than \$28 million;
- commencement of the upgrading of the National Art School at East Sydney at an estimated total cost of more than \$8 million (\$1 million in 2003-04); and
- ♦ \$34 million in 2003-04 for the construction of 9 new schools in new urban release areas of the State using a Privately Financed Project (PFP) arrangement (classified as a finance lease). Six new primary schools are to be constructed at Horsley, Kellyville, Mungerie Park, Shell Cove, Stanhope Gardens, and Wongarah, two new high schools at Glenwood and Horningsea Park and a special needs school at Kellyville.

#### **PUBLIC ORDER AND SAFETY**

The Government will support an asset acquisition program of \$548 million in the public order and safety policy area in 2003-04. This includes \$187.3 million for NSW Police's new corporate headquarters at Parramatta, which is being accounted for as a finance lease.

The program also provides for the following key initiatives:

- ♦ \$69.6 million for capital works by NSW Police including:
  - \$6.5 million to replace police stations at St Mary's, Armidale and Redfern;
  - \$3 million to upgrade educational facilities, including the Goulburn Police Academy;
  - \$3.6 million to establish a new Forensic Research and Investigative Science Centre. This will significantly improve the quality and quantity of forensic services available to NSW Police;
  - \$9.5 million to complete the relocation of the Sydney Water Police to Balmain and provide new police accommodation at Cabramatta, Griffith, Muswellbrook and Thirroul; and

- \$19.2 million for ongoing technology developments, including \$8.8 million for the continuing development of Police's Country Radio Communications Network, \$5.3 million to complete the PhotoTrac project and the Enforcement Notices (e-Notices) Database, and \$5.1 million for the continuing roll-out of Livescan fingerprint equipment and for Police's Integrated Business Information Solution project to improve the delivery of resource management and rostering services;
- ♦ \$109.6 million for capital works by the Department of Corrective Services including:
  - \$16.1 million for an additional 150 remand beds as an extension of the Mid North Coast Correctional Centre;
  - \$3 million (estimated total cost of \$48 million) to redevelop the Mulawa Correctional Facility;
  - \$10 million (estimated total cost of \$24 million) for the construction of Mental Health Assessment Units at the Metropolitan Remand and Reception Centre and Mulawa Correctional Centre at Silverwater; and
  - \$0.6 million (estimated total cost of \$17.7 million) to relocate 109 Head Office Corporate Support positions to Goulburn;
- ♦ \$58.2 million for capital works by the Attorney General's Department including:
  - \$9.8 million (estimated total cost \$35.1 million) to build courthouses at Bankstown, Blacktown, Mount Druitt and Nowra;
  - \$12.6 million to continue implementation of Phase 2 of the Courts Administration System;
  - \$1 million to plan construction of a new Sydney West Trial Court facility at Parramatta. This facility is expected to cost \$58 million and will feature nine trial courts, a court registry, jury assembly rooms and conference and interview rooms; and
  - \$2.1 million to establish a regionally based community residential centre for young Aboriginal people at risk of contact with the criminal justice system;

- ♦ \$45.4 million for capital works by the Department of Juvenile Justice including:
  - \$14.3 million (estimated total cost \$25 million) to commence construction of a young women's facility on the Minda/Minali site at Lidcombe;
  - \$10.9 million (estimated total cost \$23.6 million) for redevelopment of the Reiby Juvenile Justice Centre at Campbelltown;
  - \$9.4 million (estimated total cost \$15.3 million) to construct additional facilities at the Cobham Juvenile Justice Centre, St Mary's; and
- \$37.9 million for capital works by the NSW Fire Brigades including:
  - purchase of state-of-the-art fire fighting appliances and pumpers at a cost of \$18 million in 2003-04.

#### **TRANSPORT**

Asset acquisitions in the transport policy area will total \$1,266 million in 2003-04. Highlights for the 2003-04 asset acquisition program for the transport sector include:

♦ \$1,209 million expenditure on roads in 2003-04 supporting the following major projects:

#### Sydney Region

- in conjunction with the private sector, Orbital roads projects including the Western Sydney Orbital link between M5/Hume Highway at Prestons and the M2 at West Baulkham Hills (\$62.1 million in 2003-04), the Lane Cove Tunnel between the M2 and the Gore Hill Freeway (\$26 million in 2003-04) and the Cross City Tunnel between Darling Harbour and Kings Cross (\$22 million in 2003-04);
- continuation of major upgrading of Windsor Road and Old Windsor Road (\$53 million in 2003-04), continuation of works on the Bangor Bypass (\$37 million in 2003-04) and continuation of major upgrading and widening of Cowpasture Road and Hoxton Park Road (\$24.5 million in 2003-04);

#### Pacific Highway

• ongoing upgrading works including the Ballina Bypass (\$12 million in 2003-04), Coopernook deviation (\$10 million in 2003-04), and jointly funded with the Commonwealth, the Karuah Bypass (\$36 million in 2003-04), Taree to Coopernook duplication (\$14.5 million in 2003-04), and the Bundacree Creek to Possum Brush duplication (\$18.6 million in 2003-04);

#### Wollongong, the Central Coast and Hunter Area

- continuation of the North Kiama Bypass on the Princes Highway (\$32 million in 2003-04) and upgrading the Entrance Road (\$10.4 million in 2003-04);
- continuation of the Federal funded widening of the F3 to 6 lanes from the Hawkesbury River to Calga (\$43 million in 2003-04); and

#### Rural roads

- construction of the Federal funded Moree Bypass on the Newell Highway (\$10 million in 2003-04), widening of the bridge over Coxs River on the Castlereagh River (\$9.7 million in 2003-04); and
- Federation and State funded new bridges and approaches on Murray River crossings (\$22.3 million in 2003-04);

#### **♦** Transitways

- commencement of the NorthWest Transitway Network (Stage 1) at a total cost of \$482 million (\$82 million in 2003-04); and
- continuation of the Liverpool to Parramatta Transitway (\$40 million in 2003-04);

#### ♦ Interchanges

• major ongoing construction of public transport interchanges and commuter parking facilities funded from parking space levy revenue, including works at Mt Druitt, Emu Plains and Wentworthville (\$25 million in 2003-04);

#### ♦ Other

- continuation of priority works to improve rail access for freight to Port Botany and through southern Sydney (\$14.8 million in 2003-04);
- commencement of major restoration works at Manly Wharf at a total cost of \$9.9 million (\$2 million in 2003-04); and
- continuation of major restoration works at Walsh Bay (\$1.9 million in 2003-04), Dawes Point (\$1.5 million in 2003-04) and the Rozelle Bay maritime precinct (\$2.2 million in 2003-04).

(Note: See also Chapter 3 for other rail projects.)

#### **ENVIRONMENT PROTECTION**

Asset acquisitions in the environment protection policy area will total \$99 million in 2003-04. Funding will support the following key initiatives:

- ♦ \$48.1 million for capital works by the National Parks and Wildlife Service including:
  - \$7 million for acquiring land with high conservation values, including \$1 million for purchase of wilderness areas;
  - a further \$2.6 million to finalise land and lease acquisitions in north-east New South Wales, as a follow-on from the North East Forests Agreement;
  - \$15 million towards the upgrade of water, sewerage and road infrastructure in the Perisher Resort; and
  - a further \$2.5 million for the Sewerage Upgrade Program across the State's national park reserve system;
- \$35 million for regionally significant and open space lands within the Sydney metropolitan area, either acquired or improved through funding provided by the Sydney Region Development Fund;
- ♦ \$12.5 million for capital works by the Department of Infrastructure, Planning and Natural Resources, including:
  - \$4.3 million for upgrading of plant and equipment;
  - \$3.5 million for coastal land acquisition;

- \$1.4 million to establish a water information system; and
- \$1.3 million for a salt interception system on the Murray River at Buronga.

#### RECREATION AND CULTURE

Asset acquisitions in the recreation and culture policy area will total \$82 million in 2003-04. Funding will support the following key initiatives:

- ♦ \$10.8 million in 2003-04 for the Sydney Olympic Park Authority to further plan and develop its significant public assets, and for the development of the Millennium Parklands through additional landscaping, picnic facilities, shade structures, cycle ways, educational technology and supporting infrastructure;
- ♦ \$10.9 million over four years, including \$7 million in 2003-04 for the construction of a collections storage facility at Castle Hill for the Museum of Applied Arts and Sciences;
- ◆ funding to the State Library of \$6 million in 2003-04 for the acquisition of collection material including books, journals, pictures, maps, manuscripts and electronic resources and \$5.6 million for the rationalisation of the collection storage, improvement to occupational health and safety and periodic facilities maintenance under the State Library's Total Asset Management Plan;
- further work on the conservation of historic industrial buildings behind the Mint in Macquarie St, Sydney. This is a four year program with \$8.8 million being provided this financial year;
- ♦ continuation of upgrade works at Sport and Recreation Centres and Academies of Sport and Recreation costing \$10.4 million in 2003-04; and
- continuation of the Centennial Park and Moore Park Trust's planned seven-year park improvement plan. The plan is in its second year and \$6.9 million has been provided this financial year.

#### **OTHER**

Asset acquisitions for other policy areas will amount to \$601 million in 2003-04. Major expenditure on each policy area covered in this category includes:

#### **Social Security and Welfare**

- ◆ Spending within the Department of Community Services of \$14.9 million will support:
  - accommodation of additional caseworkers at \$5.9 million;
  - improving service delivery in out-of-home care at \$3.8 million;
  - development of a Corporate Information System for management, performance and external data needs at an estimated cost of \$2 million;
- ♦ Expenditure by the Department of Ageing, Disability and Home Care of \$14.1 million in 2003-04 includes:
  - \$6 million for a new Client Information System to support the operational activities and the management of clients under its care; and
  - \$2 million for asset acquisitions to relocate individuals with a disability from boarding houses.

#### Agriculture, Forestry and Fishing

- ♦ \$24.8 million for capital works by the State Water Branch of the Ministry of Energy and Utilities, including:
  - \$6.1 million for flood security and upgrade works at Chaffey, Burrendong, Copeton, Keepit, Blowering and Wyangala dams;
  - \$4 million for major periodic maintenance of dams;
  - \$5 million for rehabilitating river structures;
  - \$3.6 million to upgrade Warren and Gunningbar weirs on the Macquarie River to ensure efficient supplies for stock, domestic and irrigation users, and town water to Nyngan and Cobar; and
- ♦ \$7.5 million for capital works for the Department of Agriculture, including \$2.5 million to enhance and upgrade information technology infrastructure.

#### **Other Economic Activities**

- ♦ \$22.2 million provided to the Department of Commerce including:
  - \$12.4 million to continue the upgrade of the Government Radio Network;
  - \$3.2 million to the Office of Fair Trading for the amalgamation of call centres into a single integrated, multi-channel contact centre; and
  - \$1 million to provide a network storage solution for data held by the Office of Fair Trading;
- ♦ \$18.4 million for the WorkCover Authority for a range of technology applications to support its business and meet the requirements of the WorkCover Scheme reform and related occupational health and safety legislative changes; and
- ♦ \$5.7 million for the Department of Mineral Resources for the Process System and Improvement Project.

#### **Housing and Community Amenities**

• \$9.6 million for an additional 42 units of Aboriginal housing.

#### **Other Purposes**

- ♦ \$322 million in car purchases under finance-lease arrangement;
- ♦ \$20.4 million to the Crown Property Portfolio in 2003-04 for major government office building construction as follows:
  - \$12.7 million to refurbish and upgrade the services in the historic Chief Secretary's Building to accommodate the NSW Industrial Courts and the State Governor;
  - \$6.6 million to complete the construction of an office building in Lithgow to accommodate the State Debt Recovery Office and the Police Assistance Line; and
  - \$1.1 million for Crown Property Portfolio building refurbishments;
- ♦ \$14.8 million expenditure by the Office of Government Business mainly for information technology projects, including the Central Corporate Services Unit's information systems (\$3.5 million) and information technology infrastructure (\$7.4 million);

- ♦ \$8.2 million to Treasury to:
  - commence redevelopment of the fines management system to deal with larger volume transactions; and
  - software development and computer systems acquisitions to improve processing performance; and
- ♦ \$60 million allocation under the Treasurer's Advance in 2003-04 as a contingency allowance for changes in the scope, expenditure profile of projects and total costs, or other new initiatives.

## CHAPTER 3: PUBLIC TRADING ENTERPRISE SECTOR ASSET ACQUISITION PROGRAM

#### 3.1 OVERVIEW

Public trading enterprises provide major economic infrastructure assets such as water, power and public transport, and operate in markets ranging from monopolistic to competitive.

The public trading enterprise sector in the main, comprises those agencies that finance the bulk of their operations from own source revenues and borrowings. As a result, capital expenditure decisions are mainly driven by commercial considerations.

Some public trading enterprises, however, are provided with budget funding to undertake services required by the Government for social rather than commercial reasons. For instance, the Government provides budget funding to agencies for public rental housing (Department of Housing) and public rail transport (the CityRail and CountryLink services of the State Rail Authority). The provision of budget funding reflects the view that, due to reasons of social policy, the general community should contribute towards these costs.

#### 3.2 2002-03 PROGRAM OUTCOME

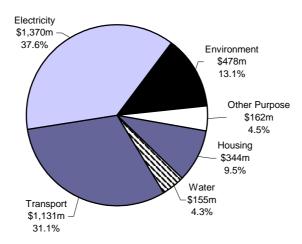
The 2002-03 asset acquisition program within the public trading enterprise sector is expected to be \$62 million below budget at \$3,269 million.

This decrease is mainly attributable to underspending in the electricity sector due to the sale of Powercoal and Pacific Power International, as part of the wind-up of Pacific Power. As a result, most of the capital expenditure in 2002-03 for these businesses is no longer within the public sector.

#### 3.3 2003-04 PROGRAM

The 2003-04 asset acquisition program of the public trading enterprise sector is estimated to be \$3,640 million, which is \$371 million or 11.3 percent higher than the 2002-03 revised estimates. Most of the increased spending will be in the transport and electricity sectors.

Chart 1.4: Public Trading Enterprise Sector Asset Acquisitions, 2003-04, by Policy Area



Total = \$3,640 million

The main features of the public trading enterprise sector's 2003-04 asset acquisition program are:

#### **ELECTRICITY**

The program for the electricity businesses for 2003-04 is estimated at \$1,370 million.

The 2003-04 program for the electricity generators focuses on expenditure to ensure the continuing reliability and output of power stations and ancillary assets. Macquarie Generation's capital expenditure of \$60 million is primarily for efficiency upgrades at the Liddell power station and expenditure at the Bayswater power station to expand capacity.

Delta Electricity will undertake significant capital investment to ensure optimum asset maintenance and efficiency of its generation plant, including continuation of the \$23 million refurbishment of Wallerawang Power Station.

Eraring's major capital projects for 2003-04 are replacement of the Integrated Control Management Systems at Eraring Power Station and continuation of mid-life refurbishment works commenced in 2002-03.

The electricity network businesses are all investing in infrastructure to ensure the ongoing stability and security of the network. Integral Energy is expected to spend \$264 million on capital investments in 2003-04. Major projects for Integral include \$11.7 million for new industrial and commercial customer connections, \$33.6 million for capital contribution works relating to upgrades and new connections, and \$11.5 million for the establishment of the Eastern Creek Zone substation. Integral is also installing capacitors in a number of locations to improve network efficiency in response to increasing demand levels in key parts of the network; this project started in 2000-01 and is due for completion in 2003-04.

EnergyAustralia is projecting to spend \$340 million on capital expenditure in 2003-04, of which \$280 million relates to network infrastructure expenditure required to meet increasing capacity requirements and fund the replacement of ageing assets. Included in this total is \$30.4 million on the Campbell Street Zone substation, \$17.7 million on the Beresfield sub transmission substation, \$10 million on the Tomaree Peninsular Feeder and Nelson Bay Environmental Impact Statement project, \$7.6 million on the Nulkaba Zone substation and \$6 million on the Gosford/Ourimbah 132 kV augmentation project.

Australian Inland will invest \$4.1 million in 2003-04 to augment the electricity network in both the Broken Hill and Wentworth-Balranald regions.

Country Energy plans to spend a total of \$294.6 million in 2003-04 on projects including \$197.5 million on network growth and renewal across its region, and \$84.2 million on regulatory compliance and operational requirements.

The most significant capital expenditure project for TransGrid in 2003-04 is the MetroGrid project. This project involves laying a 330kV underground cable from Picnic Point to Haymarket, to meet growing electricity demand in the Sydney CBD and inner metropolitan area. TransGrid also plans to progress the South Australian inter-connector with projected expenditure of \$28 million in 2003-04, and to replace an existing 330/132kV substation at Yass (\$18.2 million to be spent in 2003-04).

#### **W**ATER

The program for water businesses, excluding environmental protection spending, for 2003-04 is estimated at \$155.4 million. The program includes various projects to ensure the reliability of water networks, provide for growth and include various business related projects.

Sydney Water and Hunter Water plan to spend \$79.9 million and \$13.5 million, respectively in 2003-04 on various projects designed to maintain, upgrade and ensure the security of water treatment and distribution networks.

The Sydney Catchment Authority's asset acquisition program for 2003-04 is anticipated to be \$36.8 million and includes:

- ◆ continued construction of the auxiliary spillway at Warragamba Dam to ensure dam safety, at a total project cost of \$121 million (\$9.7 million in 2003-04); and
- upgrading and renewal of dams, pipelines and other catchment infrastructure totalling \$254.3 million (\$26.5 million in 2003-04).

Australian Inland Energy will spend a total of \$9 million on a new project over the next two years to upgrade its water filtration plant in Broken Hill (\$4.5 million in 2003-04).

#### **ENVIRONMENT PROTECTION**

The projects included in this category focus on the upgrade of waste disposal, wastewater transport systems and treatment plants at an estimated cost of \$478 million in 2003-04.

The estimated cost of Sydney Water's environment protection related program in 2003-04 is estimated at \$419.1 million and includes:

- continued maintenance and renewal of various sewerage systems to improve performance at an estimated cost of \$35 million in 2003-04;
- the sewer overflow abatement program to reduce dry weather and wet weather overflows in relation to the 27 sewerage systems serving Sydney, the Blue Mountains and the Illawarra at an estimated cost of \$99 million in 2003-04;

- ♦ the Government's Priority Sewerage Program designed to connect selected areas, based on wider environmental and health benefits, to the reticulated sewerage network at an estimated cost of \$38.6 million in 2003-04; and
- upgrade of sewage treatment plants discharging into the Hawkesbury/Nepean River systems to further reduce nutrient loads into the river at an estimated cost of \$29 million in 2003-04.

The estimated cost of Hunter Water's environment protection related program in 2003-04 is estimated at \$28.2 million and includes the amplification of the Warners Bay Valentine wastewater transport system at an estimated cost of \$7.6 million in 2003-04.

The Waste Recycling and Processing Corporation will undertake various capital works in support of its waste disposal facilities including \$4.2 million at landfill sites and \$4.4 million at its transfer stations.

#### **TRANSPORT**

The transport portfolio's asset acquisition program in 2003-04 totals \$1,131 million comprising \$336.9 million by the State Rail Authority, \$227.4 million by the Rail Infrastructure Corporation, \$420 million by Parramatta Rail Link Project, \$69.7 million by State Transit Authority and \$76.7 million by the three port corporations.

In response to the findings of the Special Commission of Inquiry into the Glenbrook Rail Accident, the Government initiated a \$1 billion four-year rail improvement package in 2001. Provision is made for the continued implementation of this package which includes the replacement of old infrastructure; new major track construction aimed at increasing flexibility and responsiveness of the system; and new trains for CityRail's metropolitan and outer-suburban operations.

Major works included in StateRail's \$336.9 million program for 2003-04 are:

- ◆ Easy Access station upgrades across the CityRail network including the completion of 7 locations currently in progress (\$17.2 million in 2003-04), as well as the addition of 5 new sites (\$1.4 million in 2003-04);
- ◆ ongoing delivery of the Millennium Train rail cars (\$152.4 million in 2003-04);

- ◆ continuation of works on 41 new outer suburban cars (\$6.9 million in 2003-04);
- ◆ continuation of works on 14 new Hunter Valley Rail Cars (\$10.3 million in 2003-04);
- ongoing implementation of safety improvements including the delivery of a train visibility monitoring system throughout the network (\$5.6 million in 2003-04);
- provision of improved operating systems including the introduction of additional simulator training aids (\$7.8 million in 2003-04);
- ongoing implementation of fire and hazard safety measures (\$12.9 million in 2003-04);
- various infrastructure enhancements including turnback facilities at Bondi Junction and Macdonaldtown (\$26 million in 2003-04); and
- continuation of development works on amplification of the Cronulla line.

Rail Infrastructure Corporation's asset acquisition program for 2003-04 totals \$227.4 million. This includes \$64.1 million for track improvements and \$30.8 million for signalling system upgrades and signalling box rationalisation. The program also provides \$22.6 million for upgrade of wrought iron and other bridges throughout New South Wales, including work on the bridge at Menangle, over the Nepean River.

Construction commenced in 2002-03 on the Chatswood to Epping section of the Parramatta Rail Link. The \$1.6 billion project (2000 dollars), due for completion in 2008, will represent a major transport improvement for Sydney. In 2003-04 \$420 million will be spent on project works, \$119.4 million by StateRail and \$300.6 million by Rail Infrastructure Corporation.

State Transit Authority's \$69.7 million capital works program in 2003-04 includes \$24.1 million for the acquisition of 60 new diesel buses, \$17.4 million for the first 24 of 80 new high capacity compressed natural gas (CNG) buses and \$3.5 million to complete the contract of 30 new Volvo buses for Newcastle.

The portfolio program also includes capital works by the three port corporations at Newcastle, Sydney and Port Kembla totalling \$76.7 million in 2003-04.

#### Housing

Asset acquisitions in the housing policy area will total \$344 million in 2003-04. The policy area includes initiatives of the Department of Housing, City West Housing, Landcom and the Teacher Housing Authority.

Features of the \$329.6 million asset acquisition program of the Department of Housing include:

- ♦ \$62.6 million for the commencement of 298 new units and works in progress in general public housing;
- ♦ \$62.6 million for the commencement of 266 new units and works in progress in general community housing;
- ♦ \$8.3 million for the commencement of 25 units of crisis accommodation; and
- ♦ \$177.4 million allocated to the upgrading of existing general public and community housing stock and crisis accommodation and to improvement programs on large public housing estates.

Additional housing is provided through City West Housing Pty. Ltd. Its program of providing affordable housing will continue in 2003-04, with a total of \$7 million allocated for asset acquisitions.

#### **OTHER**

Asset acquisitions for other policy areas will amount to \$162 million in 2003-04. Significant asset acquisitions for 2003-04 include:

♦ \$46.5 million by the State Forests of New South Wales. Its program primarily involves the establishment of hardwood and softwood plantations and associated infrastructure in accordance with Government policy and initiatives regarding timber resource establishment. Planned outlays for major works in 2003-04 include the establishment of hardwood plantations (\$3.6 million) and softwood plantations (\$12.4 million). A further \$8.2 million is planned to be spent in 2003-04 on major purchases of plant and equipment;

- ♦ \$73.9 million by Sydney Harbour Foreshore Authority on various public assets including Australian Technology Park (\$15 million), Sydney Fish Market site (\$24 million), further development of the Sydney Convention and Exhibition Centre (\$9 million) and other works around the harbour foreshore; and
- ♦ \$36.8 million by the Zoological Parks Board of New South Wales for the construction of new exhibits and continuing redevelopment of Taronga and Western Plains Zoos. This will include \$22.7 million for a new Asian precinct at Taronga Zoo and \$5.3 million for a centralised retail catering food precinct.

#### **CHAPTER 4: STATE ASSET MANAGEMENT**

#### 4.1 OVERVIEW

This Chapter examines the Government's fixed asset management strategies which have been developed with the dual objectives of increasing the capacity to deliver services to the community and minimising the cost of an agency's capital investment, maintenance and asset disposal decisions.

The non-financial assets include land, buildings and physical infrastructure, inventories and other assets. Land, buildings and infrastructure are commonly termed fixed assets.

#### 4.2 GENERAL GOVERNMENT SECTOR

Non-Financial assets in the general government sector include such diverse assets as hospitals, schools and prisons, national parks and botanical gardens, sporting venues such as the Olympic facilities, and the collection of museums and other cultural institutions.

Around 99 percent of general government total non-financial assets are fixed assets. These fixed assets (as shown in Table 4.1) are projected to increase from \$75.2 billion as at 30 June 2003 to \$76.3 billion as at 30 June 2004, an increase of \$1,092 million.

Table 4.1: General Government Sector Non-Financial Assets

| As at 30 June  | 2000          | 2001          | 2002          | 2003          | 2004          |
|--|---------------|---------------|---------------|---------------|---------------|
|  | Actual        | Actual        | Actual        | Estimate      | Budget        |
|  | \$m           | \$m           | \$m           | \$m           | \$m           |
| Non - Financial Assets Property, Infrastructure, Plant and Inventory | 64,710        | 66,306        | 73,916        | 75,229        | 76,321        |
| Other Total Non - Financial Assets                                   | 754           | 847           | 952           | 1,021         | 1,122         |
|  | <b>65,464</b> | <b>67,153</b> | <b>74,868</b> | <b>76,250</b> | <b>77,443</b> |

The projected increase in fixed assets reflects the Government's capital investment strategy to increase its capacity to deliver services to the community.

Capital investment plays a key role in the growth and development of the State economy by providing the physical infrastructure required for urban and rural development throughout New South Wales. Modern and well maintained infrastructure is essential in maintaining the State's economic performance. In addition, it provides essential social, cultural and recreational facilities and simultaneously sustains employment.

Sound management of the existing asset base and newly acquired assets is required to ensure that public services are delivered in the most efficient and effective manner. This is necessary to achieve the priorities and objectives of the Government and meet current and future community needs and to achieve the Government's fiscal targets, which include the reduction of Government net financial liabilities and maintaining or increasing general government net worth.

Fixed assets are held by the Government to ensure that it has the capacity to deliver the services needed by the community over the long term. However, in meeting this objective, it is important that an appropriate level of fixed assets be held.

An excess level of fixed assets unnecessarily increases the overall cost of service delivery of community services, reducing efficiency. These costs include the depreciation, maintenance and operating costs of the fixed assets, as well as the opportunity cost of the funds invested. The Government, therefore, seeks to achieve an appropriate balance between the acquisition of new fixed assets to meet community needs and the efficient utilisation of the existing fixed asset stock.

This balance is achieved through the implementation of the Government's Total Asset Management (TAM) Policy. The TAM Policy requires agencies to take a holistic and strategic approach to fixed asset management, by developing Asset Strategies which guide their capital investment, maintenance and asset disposal decisions. The TAM Policy aims to ensure that agencies' assets support their service delivery in the most appropriate way and to minimise the whole-of-life costs of asset management, as discussed below.

First, to ensure that Government agencies can deliver the services needed by the community requires strategic investment in fixed assets to create the capacity to deliver services over the long term.

Strategic capital investment requires more than simply acquiring assets. It involves reviewing service delivery options, including breaking the nexus between service delivery and asset acquisition. This helps to remove the past bias towards the acquisition of new capital assets at the expense of proper asset maintenance. Opportunities for reducing asset dependency by non-asset or less asset-intensive solutions, including inter-agency solutions and more efficient use of existing assets, should also be explored. Alternatives to asset acquisition can include strategic demand management.

Second, capital investment decisions need to consider the options available to achieve the most efficient and effective long-term whole-of-life cost of assets acquired. This includes assessment of long-term demand drivers, financial and economic appraisals, and value management and risk management techniques in evaluating capital investment options.

These analyses need to include the whole-of-life costs of an asset. Maintenance costs over the life of an asset can exceed the original acquisition cost of an asset. Only by assessing the whole-of-life costs including all anticipated maintenance and operating costs during the expected life of an asset can a meaningful cost comparison be made.

Third, all existing assets (as well as new acquisitions) need to be appropriately maintained to ensure that they can continue to provide services efficiently and effectively during the asset's estimated useful life. An appropriate level of maintenance at the optimum time can be significant in reducing the whole-of-life cost of an asset.

Budget dependent general government agencies with a total non-current physical asset base of \$5 million or more are required to develop asset maintenance plans which identify all assets, set out a maintenance program for each asset or grouping of assets, identify any deferred maintenance requirements and establish a long term maintenance plan.

Fourth, asset disposal strategies are needed to ensure the best utilisation of scarce capital resources, including disposing of unnecessary and non-performing assets. Proceeds from the disposal of these assets can be applied to a more valuable use.

It is important that the assets in the State's balance sheet are recorded at values that are relevant to decision-making. Therefore, fixed assets are recognised in the balance sheet at fair values. This provides meaningful information for pricing, investment and ownership decisions. To ensure that this information is up to date, all agencies are required to revalue their physical non-current assets at least every five years. This is particularly important for infrastructure assets that have extremely long lives.

### 4.3 PUBLIC FINANCIAL AND TRADING ENTERPRISE SECTORS

The Government also has strategic investments in the public trading enterprise (PTE) and public financial enterprise (PFE) sectors of the NSW public sector.

The Government's major objective in terms of asset management of these commercial enterprises is to ensure that assets and liabilities are managed efficiently and effectively to add value to the Government as shareholder. This is achieved by monitoring the financial performance of these enterprises. By targeting returns on the fixed asset investments of these enterprises that at least cover the enterprises' cost of capital, the Government's aim is to achieve an appropriate return on its equity in these enterprises.

The Government negotiates performance agreements with each of these enterprises, which are signed by the Chief Executive, Board Chair, the Portfolio/Shareholding Minister and the Treasurer. These agreements specify, amongst other things, expected rates of return on capital and the expected level of financial distributions (dividends and tax equivalents) payable to the Government. The commercial performance of these enterprises is then monitored against the agreements and advice provided to both the Treasurer and Portfolio/Shareholding Minister of progress through regular reports.

In regard to asset management, the broad approach is for investment decisions to be consistent with the principles underlying the Government's Total Asset Management (TAM) Policy. This includes ensuring that financial appraisal analyses are conducted on any new asset acquisitions or major refurbishment proposals and that any proposed acquisitions meet the benchmark rate of return for the enterprise.

In addition, given the Government's role as shareholder in these enterprises, PTEs and PFEs are required to submit any projects classified as projects of state significance for approval of the Budget Committee of Cabinet. Projects in this category include any joint public/private sector infrastructure projects, any projects with an estimated total cost in excess of \$100 million, complex or innovative projects with significant risks, or investments in interstate or overseas activities.

Table 4.2 shows the trend in non-financial assets for the PTE and PFE sectors. After allowing for new asset acquisitions and depreciation, total fixed assets for the PTE and PFE Sectors in 2003-04 are projected to increase by \$2,747 million to \$69.5 billion as at 30 June 2004.

Table 4.2: PFE and PTE Sectors' Non-Financial Assets

| As at 30 June                       | 2000<br>Actual<br>\$m | 2001<br>Actual<br>\$m | 2002<br>Actual<br>\$m | 2003<br>Estimate<br>\$m | 2004<br>Budget<br>\$m |
|-------------------------------------|-----------------------|-----------------------|-----------------------|-------------------------|-----------------------|
| Non - Financial Assets              |                       |                       |                       |                         |                       |
| Property, Infrastructure, Plant and |                       |                       |                       |                         |                       |
| Inventory                           | 58,887                | 61,724                | 62,621                | 66,782                  | 69,529                |
| Other                               | 295                   | 304                   | 245                   | 279                     | 308                   |
| Total Non - Financial Assets        | 59,182                | 62,028                | 62,866                | 67,061                  | 69,837                |

## **CHAPTER 5: ASSET ACQUISITION PROJECTS**

#### 5.1 INTRODUCTION

For the purpose of this Chapter, major works refers to any specific project with an estimated total cost of \$250,000 or more. Major works are further subdivided into new works (projects which have been approved to commence in 2003-04) and works-in-progress (projects which were commenced in earlier years but have not yet been completed). In addition, an aggregate allocation for minor miscellaneous works (those with an estimated total cost of less than \$250,000) is shown for each agency.

The commencement and completion years shown for projects relate to the calendar years in which projects are started and finished.

As with any plan, circumstances and priorities may change in the course of its implementation. In relation to budget dependent general government agencies (ie those funded directly from the Budget), Ministers have the authority to vary project allocations provided they observe authorisation limit constraints (expenditure limits for the current and future financial years). Hence, the allocations shown against individual projects may alter during the course of the financial year.

In the case of PTEs and PFEs, plans may vary as part of the annual negotiation of Statements of Business Intent or Statements of Corporate Intent.

All expenditures under project allocation for 2003-04 in the following pages are recorded on an accrual basis. The expenditure, therefore, is recognised at the time when work is performed rather than at the time of payment.

Allocations earmarked for minor miscellaneous works are utilised for purposes such as the purchase of minor plant and equipment, and annual provisions for replacements.

The program embraces a large number of individual projects ranging from the acquisition of minor plant and equipment, through construction of roads, rail, ports, hospitals, schools, dams, and other facilities. The sheer volume of projects being undertaken precludes a detailed listing of all projects.

Separate indices are provided for the general government and public trading enterprise asset acquisitions at the beginning of Sections 5.2 and 5.3, respectively.

In view of the competitive nature of the Waste Recycling and Processing Corporation, and the electricity sector agencies, information on individual capital projects for these agencies is regarded as commercial-in-confidence and is therefore not provided in this paper. However, an aggregate total expenditure for these agencies is included under the public trading enterprise sector asset acquisition program under the competitive government sector and a brief description of their program is given under the relevant policy area in Chapter 3.

# 5.2 GENERAL GOVERNMENT SECTOR PROJECTS

| The Legislature -   |    |
|---|----|
| The Legislature   | 38 |
| Premier, Minister for the Arts and Minister for Citizenship - |    |
| Parliamentary Counsel's Office                                | 39 |
| Premier's Department  | 39 |
| Independent Commission Against Corruption                     | 39 |
| Ministry for the Arts   | 40 |
| State Library of New South Wales                              | 40 |
| Australian Museum   | 40 |
| Museum of Applied Arts and Sciences                           | 41 |
| Historic Houses Trust of New South Wales                      | 41 |
| Art Gallery of New South Wales                                | 41 |
| State Records Authority                                       | 42 |
| Community Relations Commission                                | 42 |
| Audit Office of New South Wales                               | 43 |
| Cabinet Office  | 43 |
| Ombudsman's Office  | 43 |
| Independent Pricing and Regulatory Tribunal                   | 43 |
| Sustainable Energy Development Authority                      | 43 |
| New South Wales Film and Television Office                    | 43 |
| Minister for Agriculture and Fisheries -                      |    |
| Department of Agriculture                                     | 44 |
| New South Wales Fisheries                                     | 44 |
| Safe Food Production NSW                                      | 45 |
| Rural Assistance Authority                                    | 45 |
| Attorney General and Minister for the Environment -           |    |
| Attorney General's Department                                 | 46 |
| Legal Aid Commission of New South Wales                       | 47 |
| Office of the Director of Public Prosecutions                 | 47 |
| National Parks and Wildlife Service                           | 47 |
| Royal Botanic Gardens and Domain Trust                        | 48 |
| Public Trust Office – Administration                          | 49 |
| Registry of Births, Deaths and Marriages                      | 49 |
| Judicial Commission of New South Wales                        | 49 |
| Environment Protection Authority                              | 49 |
| Resource NSW  | 49 |
| Minister for Community Services, Minister for Ageing,         |    |
| Minister for Disability Services and Minister for Youth -     |    |
| Department of Community Services                              | 50 |
| Department of Ageing, Disability and Home Care                | 50 |
| Office of the Children's Guardian                             | 51 |
| Home Care Service of New South Wales                          | 51 |
| Commission for Children and Young People                      | 51 |

#### Minister for Education and Training and Minister for Aboriginal Affairs -Department of Education and Training ..... Office of the Board of Studies ..... 61 Department of Aboriginal Affairs ..... 61 Minister for Energy and Utilities and Minister for Science and Medical Research -Ministry of Energy and Utilities ..... 62 Minister for Gaming and Racing -Department of Gaming and Racing ..... 63 Casino Control Authority ..... 63 Minister for Health -Department of Health ..... 64 Minister for Infrastructure and Planning and **Minister for Natural Resources -**Department of Infrastructure, Planning and Natural Resources ...... 68 Department of Lands ..... 69 Environmental Planning and Assessment Act (Incorporating Sydney Region Development Fund and Land Development Contribution 69 Fund) ..... Land and Property Information New South Wales ..... 69 70 Heritage Office..... Honeysuckle Development Corporation ..... 70 Minister for Justice -Department of Corrective Services ..... 71 Minister for Juvenile Justice and Minister for Western Sydney -Department of Juvenile Justice ..... 73 **Minister for Mineral Resources -**Department of Mineral Resources ..... 74 Coal Compensation Board ..... 74 **Minister for Police -**Ministry for Police ..... 75 NSW Police 75 New South Wales Crime Commission ..... 76

Police Integrity Commission .....

| Minister for Roads and Minister for Housing -  |                                  |
|--|----------------------------------|
| Aboriginal Housing Office  | 78<br>78                         |
| Minister for Rural Affairs, Minister for Local Government and Minister for Emergency Services -  |                                  |
| New South Wales Fire Brigades Department of Rural Fire Service State Emergency Service Department of Local Government  | 86<br>86<br>87<br>87             |
| Special Minister of State, Minister for Commerce,<br>Minister for Industrial Relations and<br>Minister for the Central Coast -   |                                  |
| Department of Commerce Superannuation Administration Corporation Office of Government Business Office of Government Procurement WorkCover Authority Building and Construction Industry Long Service Payments Corporation | 88<br>89<br>89<br>90             |
| Motor Accidents Authority  | 91<br>91                         |
| Minister for Tourism and Sport and Recreation and Minister for Women -   |                                  |
| Sydney Olympic Park Authority  Department of Sport and Recreation  Centennial Park and Moore Park Trust  Tourism New South Wales  Department for Women  State Sports Centre Trust  | 92<br>92<br>93<br>93<br>93<br>93 |
| Minister for Transport Services and Minister for the Hunter -  |                                  |
| Ministry of Transport Waterways Authority  | 94<br>94                         |
| Treasurer and Minister for State Development -   |                                  |
| Treasury  Crown Property Portfolio  Department of State and Regional Development   | 96<br>96<br>96                   |

| PROJECT DESCRIPTION                         | LOCATION | START | COMPLETE | ESTIMATED<br>TOTAL COST<br>\$000 | EST. EXPEND<br>TO 30-06-03<br>\$000 | ALLOCATION<br>2003-04<br>\$000 |
|---|----------|-------|----------|----------------------------------|-------------------------------------|--------------------------------|
| THE LEGISLATURE                             |          |       |          |                                  |                                     |                                |
| THE LEGISLATURE                             |          |       |          |                                  |                                     |                                |
| MAJOR WORKS                                 |          |       |          |                                  |                                     |                                |
| WORK-IN-PROGRESS                            |          |       |          |                                  |                                     |                                |
| COMMUNICATIONS AND INFRASTRUCTURE           | Sydney   | 1994  | 2007     | 9,272                            | 6,698                               | 425                            |
| UPGRADE OF PARLIAMENT'S<br>BUSINESS SYSTEMS | Sydney   | 1994  | 2007     | 3,761                            | 2,761                               | 200                            |
| BOSINESS STSTEINS                           |          |       |          |                                  |                                     | 625                            |
| TOTAL, MAJOR WORKS                          |          |       |          |                                  |                                     | 625                            |
| MINOR MISCELLANEOUS WORKS                   |          |       |          |                                  | 2,025                               |                                |
| TOTAL, THE LEGISLATURE                      |          |       |          |                                  |                                     | 2,650                          |

# PREMIER, MINISTER FOR THE ARTS AND MINISTER FOR CITIZENSHIP

#### PARLIAMENTARY COUNSEL'S OFFICE

**NEW WORKS** 

| PROCESS AUTOMATION SYSTEM Sydney     | 2004 | 2005 | 1,370 | 880 |
|--------------------------------------|------|------|-------|-----|
|                                      |      |      |       | 880 |
| TOTAL, MAJOR WORKS                   |      |      |       | 880 |
| MINOR MISCELLANEOUS WORKS            |      |      |       | 50  |
| TOTAL, PARLIAMENTARY COUNSEL'S OFFIC | Ε    |      |       | 930 |

#### PREMIER'S DEPARTMENT

**MAJOR WORKS** 

WORK-IN-PROGRESS

| INFORMATION MANAGEMENT<br>AND TECHNOLOGY<br>STRATEGIES | Sydney | 2002 | 2006 | 1,085 | 475 | 400 |
|--|--------|------|------|-------|-----|-----|
| TOTAL, MAJOR WORKS                                     |        |      |      |       |     | 400 |
| MINOR MISCELLANEOUS WORKS                              |        |      |      |       |     | 245 |
| TOTAL, PREMIER'S DEPARTM                               | ENT    |      |      |       |     | 645 |

#### INDEPENDENT COMMISSION AGAINST CORRUPTION

**MAJOR WORKS** 

WORK-IN-PROGRESS

| RECORDS MANAGEMENT<br>SYSTEM                     | Sydney | 2002 | 2004 | 270 | 170 | 100 |
|--|--------|------|------|-----|-----|-----|
|  |        |      |      |     |     | 100 |
| TOTAL, MAJOR WORKS                               |        |      |      |     |     | 100 |
| MINOR MISCELLANEOUS V                            | VORKS  |      |      |     |     | 479 |
| TOTAL, INDEPENDENT COMMISSION AGAINST CORRUPTION |        |      |      |     | _   | 579 |

| PROJECT DESCRIPTION  | LOCATION        | START | COMPLETE | ESTIMATED<br>TOTAL COST<br>\$000 | EST. EXPEND<br>TO 30-06-03<br>\$000 | ALLOCATION<br>2003-04<br>\$000 |
|--|-----------------|-------|----------|----------------------------------|-------------------------------------|--------------------------------|
| MINISTRY FOR THE ART   | rs              |       |          |                                  |                                     |                                |
| MAJOR WORKS  |                 |       |          |                                  |                                     |                                |
| WORK-IN-PROGRESS   |                 |       |          |                                  |                                     |                                |
| BUILDING UPGRADES  | Sydney          | 2001  | 2006     | 5,284                            | 2,884                               | 900                            |
| DEVELOPMENT OF THE<br>CARRIAGEWORKS AT<br>EVELEIGH             | Sydney          | 2003  | 2007     | 34,858                           | 14                                  | 2,300                          |
| PURCHASE AND RENOVATION<br>OF THE LEICHHARDT<br>PROPERTY       | Leichhardt      | 2000  | 2004     | 10,814                           | 10,314                              | 500                            |
|  |                 |       |          |                                  |                                     | 3,700                          |
| TOTAL, MAJOR WORKS   |                 |       |          |                                  |                                     | 3,700                          |
| MINOR MISCELLANEOUS WO   | RKS             |       |          |                                  |                                     | 182                            |
| TOTAL, MINISTRY FOR THE A                                      | RTS             |       |          |                                  |                                     | 3,882                          |
| STATE LIBRARY OF NEV   | W SOUTH WAL     | ES    |          |                                  |                                     |                                |
| MAJOR WORKS  |                 |       |          |                                  |                                     |                                |
| WORK-IN-PROGRESS   |                 |       |          |                                  |                                     |                                |
| TOTAL ASSET MANAGEMENT   | Sydney          | 2002  | 2006     | 12,850                           | 2,500                               | 5,650                          |
| PLAN   |                 |       |          |                                  |                                     | 5,650                          |
| TOTAL, MAJOR WORKS   |                 |       |          |                                  |                                     | 5,650                          |
| MINOR MISCELLANEOUS WO   | RKS             |       |          |                                  |                                     | 7,931                          |
| TOTAL, STATE LIBRARY OF N                                      | IEW SOUTH WALES | S     |          |                                  |                                     | 13,581                         |
| AUSTRALIAN MUSEUM  |                 |       |          |                                  |                                     |                                |
| MAJOR WORKS  |                 |       |          |                                  |                                     |                                |
| WORK-IN-PROGRESS   |                 |       |          |                                  |                                     |                                |
| ACCOMODATION<br>SUPPLEMENTATION                                | Darlinghurst    | 2003  | 2004     | 3,500                            | 1,807                               | 1,693                          |
| FIRE SAFETY PROJECT STAGE 2                                    | Darlinghurst    | 2002  | 2006     | 4,315                            | 250                                 | 1,270                          |
| INFORMATION TECHNOLOGY -<br>COLLECTIONS AND WEB<br>DEVELOPMENT | Darlinghurst    | 2001  | 2004     | 3,354                            | 2,447                               | 907                            |
| PUBLIC PROGRAMS  | Darlinghurst    | 1997  | 2007     | 11,820                           | 7,340                               | 1,120                          |
|  |                 |       |          |                                  |                                     | 4,990                          |
| TOTAL, MAJOR WORKS   |                 |       |          |                                  |                                     | 4,990                          |
| MINOR MISCELLANEOUS WORKS                                      |                 |       |          |                                  |                                     | 1,210                          |
| TOTAL, AUSTRALIAN MUSEUM                                       |                 |       |          |                                  | 6,200                               |                                |

| PROJECT DESCRIPTION                                | LOCATION        | START | COMPLETE | ESTIMATED<br>TOTAL COST<br>\$000 | EST. EXPEND<br>TO 30-06-03<br>\$000 | ALLOCATION<br>2003-04<br>\$000 |
|--|-----------------|-------|----------|----------------------------------|-------------------------------------|--------------------------------|
| MUSEUM OF APPLIED A                                | ARTS AND SCIE   | NCES  |          |                                  |                                     |                                |
| MAJOR WORKS  |                 |       |          |                                  |                                     |                                |
| NEW WORKS  |                 |       |          |                                  |                                     |                                |
| TOTAL ASSET MANAGEMENT<br>PLAN PROJECTS            | Ultimo          | 2003  | 2007     | 9,300                            |                                     | 1,800                          |
| WORK-IN-PROGRESS                                   |                 |       |          |                                  |                                     |                                |
| CASTLE HILL STORE                                  | Castle Hill     | 2002  | 2006     | 10,866                           | 2,000                               | 6,950                          |
| COLLECTION INFORMATION MANAGEMENT SYSTEMS          | Ultimo          | 2002  | 2004     | 616                              | 376                                 | 240                            |
| IT INFRASTRUCTURE<br>(MINCOM) PROJECT              | Sydney          | 2003  | 2004     | 755                              | 268                                 | 487                            |
| PERMANENT GALLERY REPLACEMENT                      | Ultimo          | 1997  | 2007     | 13,230                           | 7,230                               | 1,500                          |
|  |                 |       |          |                                  |                                     | 9,177                          |
| TOTAL, MAJOR WORKS                                 |                 |       |          |                                  |                                     | 10,977                         |
| MINOR MISCELLANEOUS WO                             | RKS             |       |          |                                  |                                     | 1,518                          |
| TOTAL, MUSEUM OF APPLIED                           | ARTS AND SCIEN  | CES   |          |                                  |                                     | 12,495                         |
| HISTORIC HOUSES TRU                                | IST OF NEW SO   | UTH \ | WALES    |                                  |                                     |                                |
| MAJOR WORKS  |                 |       |          |                                  |                                     |                                |
| WORK-IN-PROGRESS                                   |                 |       |          |                                  |                                     |                                |
| THE MINT - CONSERVATION AND HEAD OFFICE RELOCATION | Sydney          | 2001  | 2005     | 14,737                           | 3,845                               | 8,846                          |
|  |                 |       |          |                                  |                                     | 8,846                          |
| TOTAL, MAJOR WORKS                                 |                 |       |          |                                  |                                     | 8,846                          |
| MINOR MISCELLANEOUS WO                             | RKS             |       |          |                                  |                                     | 366                            |
| TOTAL, HISTORIC HOUSES TI                          | RUST OF NEW SOU | TH WA | LES      |                                  |                                     | 9,212                          |
| ART GALLERY OF NEW                                 | SOUTH WALES     | 3     |          |                                  |                                     |                                |
| MAJOR WORKS  |                 |       |          |                                  |                                     |                                |
| NEW WORKS  |                 |       |          |                                  |                                     |                                |
| BRETT WHITELEY STUDIO<br>MAINTENANCE               | Sydney          | 2003  | 2004     | 257                              |                                     | 257<br>257                     |

| PROJECT DESCRIPTION                   | LOCATION                              | START | COMPLETE | ESTIMATED<br>TOTAL COST<br>\$000 | EST. EXPEND<br>TO 30-06-03<br>\$000 | ALLOCATION<br>2003-04<br>\$000 |  |
|---------------------------------------|---------------------------------------|-------|----------|----------------------------------|-------------------------------------|--------------------------------|--|
| ART GALLERY OF NEW                    | ART GALLERY OF NEW SOUTH WALES (cont) |       |          |                                  |                                     |                                |  |
| WORK-IN-PROGRESS                      |                                       |       |          |                                  |                                     |                                |  |
| ACQUISITION OF WORKS OF ART           | Sydney                                | 1993  | 2007     | 29,165                           | 25,165                              | 1,000                          |  |
| BUILDING UPGRADE PROGRAM              | Sydney                                | 1999  | 2006     | 8,470                            | 4,360                               | 1,370                          |  |
|                                       |                                       |       |          |                                  |                                     | 2,370                          |  |
| TOTAL, MAJOR WORKS                    |                                       |       |          |                                  |                                     | 2,627                          |  |
| MINOR MISCELLANEOUS WO                | RKS                                   |       |          |                                  |                                     | 400                            |  |
| TOTAL, ART GALLERY OF NEW SOUTH WALES |                                       |       |          |                                  |                                     | 3,027                          |  |
| STATE RECORDS AUTH                    | IORITY                                |       |          |                                  |                                     |                                |  |
| MAJOR WORKS                           |                                       |       |          |                                  |                                     |                                |  |
| WORK-IN-PROGRESS                      |                                       |       |          |                                  |                                     |                                |  |
| STAGE 6 REPOSITORY<br>BUILDING        | Kingswood                             | 2003  | 2007     | 14,305                           | 5,480                               | 4,435                          |  |
|                                       |                                       |       |          |                                  |                                     | 4,435                          |  |
| TOTAL, MAJOR WORKS                    |                                       |       |          |                                  |                                     | 4,435                          |  |
| MINOR MISCELLANEOUS WO                | RKS                                   |       |          |                                  |                                     | 345                            |  |
| TOTAL, STATE RECORDS AU               | THORITY                               |       |          |                                  |                                     | 4,780                          |  |
| COMMUNITY RELATIONS COMMISSION        |                                       |       |          |                                  |                                     |                                |  |
| MAJOR WORKS                           |                                       |       |          |                                  |                                     |                                |  |
| WORK-IN-PROGRESS                      |                                       |       |          |                                  |                                     |                                |  |
| ONLINE SERVICES PHASE 2               | Sydney                                | 2002  | 2004     | 951                              | 493                                 | 458                            |  |
|                                       |                                       |       |          |                                  |                                     | 458                            |  |
| TOTAL, MAJOR WORKS                    |                                       |       |          |                                  | 458                                 |                                |  |
| TOTAL, COMMUNITY RELATIONS COMMISSION |                                       |       |          |                                  | 458                                 |                                |  |

| PROJECT DESCRIPTION                         | LOCATION           | START     | COMPLETE | ESTIMATED<br>TOTAL COST<br>\$000 | EST. EXPEND<br>TO 30-06-03<br>\$000 | ALLOCATION<br>2003-04<br>\$000 |
|---|--------------------|-----------|----------|----------------------------------|-------------------------------------|--------------------------------|
| AUDIT OFFICE OF NE                          | W SOUTH WAI        | _ES       |          |                                  |                                     |                                |
| MAJOR WORKS                                 |                    |           |          |                                  |                                     |                                |
| NEW WORKS                                   |                    |           |          |                                  |                                     |                                |
| OFFICE RELOCATION                           | Sydney             | 2003      | 2004     | 2,550                            |                                     | 2,550                          |
|   |                    |           |          |                                  |                                     | 2,550                          |
| TOTAL, MAJOR WORKS                          |                    |           |          |                                  |                                     | 2,550                          |
| TOTAL, AUDIT OFFICE OF NEW SOUTH WALES      |                    |           |          |                                  | 2,550                               |                                |
|   |                    |           |          |                                  |                                     |                                |
| The following agencies have                 | a Minor Works Prog | ram only. |          |                                  |                                     |                                |
| CABINET OFFICE                              |                    |           |          |                                  | 10                                  |                                |
| OMBUDSMAN'S OFFICE                          |                    |           |          |                                  | 447                                 |                                |
| INDEPENDENT PRICING AND REGULATORY TRIBUNAL |                    |           |          |                                  |                                     | 180                            |
| SUSTAINABLE ENERGY DEVELOPMENT AUTHORITY    |                    |           |          |                                  | 50                                  |                                |
| NEW SOUTH WALES FILM AND TELEVISION OFFICE  |                    |           |          |                                  | 44                                  |                                |

## MINISTER FOR AGRICULTURE AND FISHERIES

### **DEPARTMENT OF AGRICULTURE**

|  | RKS |
|--|-----|
|  |     |

| NEW WORKS   |               |      |      |        |        |        |
|---|---------------|------|------|--------|--------|--------|
| CONSTRUCTION OF<br>VOCATIONAL EDUCATIONAL<br>FACILITIES | Orange        | 2003 | 2004 | 690    |        | 690    |
| ORGANIC WASTE RECYCLING FACILITIES                      | Menangle      | 2003 | 2004 | 530    | _      | 530    |
|   |               |      |      |        | _      | 1,220  |
| WORK-IN-PROGRESS  |               |      |      |        |        |        |
| GENETIC PLANT RESEARCH<br>LABORATORY                    | Wagga Wagga   | 2000 | 2005 | 1,850  | 1,050  | 500    |
| INFORMATION TECHNOLOGY INFRASTRUCTURE                   | Orange        | 1991 | 2007 | 20,993 | 10,993 | 2,500  |
| OCCUPATIONAL AND<br>ENVIRONMENTAL HEALTH AND<br>SAFETY  | Various       | 1991 | 2006 | 12,415 | 10,465 | 650    |
| SAFETT  |               |      |      |        | _      | 3,650  |
| TOTAL, MAJOR WORKS                                      |               |      |      |        | _      | 4,870  |
| MINOR MISCELLANEOUS WO                                  | RKS           |      |      |        | _      | 6,977  |
| TOTAL, DEPARTMENT OF AG                                 | RICULTURE     |      |      |        | _      | 11,847 |
| NEW SOUTH WALES FIS                                     | SHERIES       |      |      |        |        |        |
| MAJOR WORKS   |               |      |      |        |        |        |
| NEW WORKS   |               |      |      |        |        |        |
| MANNING BIO-REGION                                      | Taylors Beach | 2003 | 2007 | 1,385  |        | 135    |
| MARINE PARK   |               |      |      |        | _      | 135    |
| WORK-IN-PROGRESS  |               |      |      |        | _      |        |
| INTEGRATED INFORMATION<br>NETWORK SYSTEM (FINS)         | Cronulla      | 1997 | 2007 | 5,115  | 2,915  | 550    |
| MARINE CRAFT REPLACEMENT                                | Various       | 1997 | 2007 | 1,895  | 1,068  | 197    |
|   |               |      |      |        | _      | 747    |
| TOTAL, MAJOR WORKS                                      |               |      |      |        | _      | 882    |
| MINOR MISCELLANEOUS WO                                  | RKS           |      |      |        |        | 873    |
| TOTAL, NEW SOUTH WALES                                  | FISHERIES     |      |      |        |        | 1,755  |

| PROJECT DESCRIPTION            | LOCATION           | START     | COMPLETE | ESTIMATED<br>TOTAL COST<br>\$000 | EST. EXPEND<br>TO 30-06-03<br>\$000 | ALLOCATION<br>2003-04<br>\$000 |  |  |  |
|--------------------------------|--------------------|-----------|----------|----------------------------------|-------------------------------------|--------------------------------|--|--|--|
| SAFE FOOD PRODUCTION NSW       |                    |           |          |                                  |                                     |                                |  |  |  |
| MAJOR WORKS                    |                    |           |          |                                  |                                     |                                |  |  |  |
| WORK-IN-PROGRESS               |                    |           |          |                                  |                                     |                                |  |  |  |
| ACQUISITION OF OFFICE BUILDING | Homebush           | 2002      | 2004     | 7,000                            | 6,080                               | 920                            |  |  |  |
|                                |                    |           |          |                                  |                                     | 920                            |  |  |  |
| TOTAL, MAJOR WORKS             |                    |           |          |                                  |                                     | 920                            |  |  |  |
| MINOR MISCELLANEOUS V          | VORKS              |           |          |                                  |                                     | 200                            |  |  |  |
| TOTAL, SAFE FOOD PROD          | UCTION NSW         |           |          |                                  |                                     | 1,120                          |  |  |  |
|                                |                    |           |          |                                  |                                     |                                |  |  |  |
| The following agencies have    | a Minor Works Prog | ram only. |          |                                  |                                     |                                |  |  |  |

**RURAL ASSISTANCE AUTHORITY** 

# ATTORNEY GENERAL AND MINISTER FOR THE ENVIRONMENT ATTORNEY GENERAL'S DEPARTMENT

| ABORIGINAL OUTSTATION  | Griffith      | 2003 | 2005 | 2,300  |        | 2,100  |
|--|---------------|------|------|--------|--------|--------|
| INFORMATION TECHNOLOGY INFRASTRUCTURE                                | Sydney        | 2003 | 2006 | 11,418 |        | 3,059  |
| SYDNEY WEST TRIAL COMPLEX  | Parramatta    | 2003 | 2008 | 58,000 |        | 1,000  |
|  |               |      |      |        | _      | 6,159  |
| WORK-IN-PROGRESS   |               |      |      |        | _      |        |
| BACKLOG MAINTENANCE<br>PROGRAM IN COURTS                             | Various       | 1996 | 2007 | 54,407 | 26,822 | 8,335  |
| BANKSTOWN COURTHOUSE   | Bankstown     | 2002 | 2006 | 16,000 | 430    | 2,000  |
| BLACKTOWN COURTHOUSE   | Blacktown     | 2002 | 2005 | 4,000  | 400    | 2,350  |
| CHILD SEXUAL ASSAULT COURTS  | Various       | 2003 | 2004 | 1,430  | 1,040  | 390    |
| COURTLINK PHASE I  | Sydney        | 1997 | 2004 | 14,572 | 11,732 | 2,840  |
| COURTLINK PHASE II   | Sydney        | 2002 | 2004 | 15,700 | 3,143  | 12,557 |
| HUNTER CHILDREN'S COURT  | Newcastle     | 2001 | 2005 | 7,600  | 1,500  | 2,500  |
| INDUSTRIAL RELATIONS<br>COURT FITOUT - CHIEF<br>SECRETARY'S BUILDING | Sydney        | 2003 | 2005 | 8,370  | 800    | 3,300  |
| METROPOLITAN CHILDREN'S COURT  | Parramatta    | 2001 | 2006 | 21,835 | 780    | 4,362  |
| MT DRUITT COURTHOUSE   | Mount Druitt  | 2002 | 2005 | 10,341 | 1,441  | 3,000  |
| NOWRA COURTHOUSE   | Nowra         | 2002 | 2005 | 4,800  | 176    | 2,424  |
|  |               |      |      |        | _      | 44,058 |
| TOTAL, MAJOR WORKS   |               |      |      |        |        | 50,217 |
| MINOR MISCELLANEOUS WO   | RKS           |      |      |        | _      | 7,945  |
| TOTAL, ATTORNEY GENERAL  | 'S DEPARTMENT |      |      |        |        | 58,162 |

| PROJECT DESCRIPTION  | LOCATION         | START  | COMPLETE | ESTIMATED<br>TOTAL COST<br>\$000 | EST. EXPEND<br>TO 30-06-03<br>\$000 | ALLOCATION<br>2003-04<br>\$000 |  |  |  |
|--|------------------|--------|----------|----------------------------------|-------------------------------------|--------------------------------|--|--|--|
| LEGAL AID COMMISSION OF NEW SOUTH WALES                    |                  |        |          |                                  |                                     |                                |  |  |  |
| MAJOR WORKS  |                  |        |          |                                  |                                     |                                |  |  |  |
| WORK-IN-PROGRESS   |                  |        |          |                                  |                                     |                                |  |  |  |
| COMPUTER REPLACEMENT PROJECT                               | Various          | 1994   | 2005     | 11,101                           | 9,301                               | 900                            |  |  |  |
| ENHANCED COMPUTER AND COMMUNICATIONS SYSTEMS               | Various          | 2002   | 2006     | 8,452                            | 928                                 | 2,231                          |  |  |  |
| TOTAL, MAJOR WORKS   |                  |        |          |                                  |                                     | 3,131                          |  |  |  |
| MINOR MISCELLANEOUS WO                                     | PRKS             |        |          |                                  |                                     | 560                            |  |  |  |
| TOTAL, LEGAL AID COMMISS                                   | SION OF NEW SOUT | H WALE | ES .     |                                  |                                     | 3,691                          |  |  |  |
|  |                  |        |          |                                  |                                     |                                |  |  |  |
| OFFICE OF THE DIRECT                                       | TOR OF PUBLIC    | PROS   | SECUTION | ONS                              |                                     |                                |  |  |  |
| MAJOR WORKS  |                  |        |          |                                  |                                     |                                |  |  |  |
| WORK-IN-PROGRESS   |                  |        |          |                                  |                                     |                                |  |  |  |
| ELECTRONIC EXCHANGE OF<br>BRIEFS WITH JUSTICE<br>AGENCIES  | Sydney           | 2002   | 2004     | 1,990                            | 1,220                               | 770                            |  |  |  |
|  |                  |        |          |                                  |                                     | 770                            |  |  |  |
| TOTAL, MAJOR WORKS   |                  |        |          |                                  |                                     | 770                            |  |  |  |
| MINOR MISCELLANEOUS WO                                     | RKS              |        |          |                                  |                                     | 1,039                          |  |  |  |
| TOTAL, OFFICE OF THE DIRE                                  | CTOR OF PUBLIC F | PROSEC | UTIONS   |                                  |                                     | 1,809                          |  |  |  |
| NATIONAL PARKS AND   | WILDLIFE SER     | VICE   |          |                                  |                                     |                                |  |  |  |
| MAJOR WORKS  |                  |        |          |                                  |                                     |                                |  |  |  |
| NEW WORKS  |                  |        |          |                                  |                                     |                                |  |  |  |
| ESTABLISH NEWLY ACQUIRED PROPERTIES                        | Various          | 2003   | 2008     | 5,050                            |                                     | 1,000                          |  |  |  |
| KOORAGANG ISLAND -<br>RELOCATE WADER BIRD<br>HABITAT       | Kooragang        | 2003   | 2004     | 1,235                            |                                     | 1,235                          |  |  |  |
| LANE COVE NATIONAL PARK -<br>UPGRADE VISITOR<br>FACILITIES | Lane Cove        | 2003   | 2005     | 1,155                            |                                     | 640                            |  |  |  |
| PEST WEED AND ANIMAL CONTROL                               | Various          | 2003   | 2007     | 1,200                            |                                     | 300                            |  |  |  |
| SPATIAL INFRASTRUCTURE -<br>DEVELOP SYSTEM                 | Hurstville South | 2003   | 2005     | 1,443                            |                                     | 1,068                          |  |  |  |
| STOCKTON BIGHT NATIONAL<br>PARK DEVELOPMENT                | Stockton         | 2003   | 2005     | 541                              |                                     | 236                            |  |  |  |
| WORLD HERITAGE VISITOR<br>CENTRE                           | Bilpin           | 2003   | 2004     | 1,600                            |                                     | 1,600                          |  |  |  |
| - ···-   |                  |        |          |                                  |                                     | 6,079                          |  |  |  |
|  |                  |        |          |                                  |                                     |                                |  |  |  |

| PROJECT DESCRIPTION                                     | LOCATION         | START  | COMPLETE | ESTIMATED<br>TOTAL COST<br>\$000 | EST. EXPEND<br>TO 30-06-03<br>\$000 | ALLOCATION<br>2003-04<br>\$000 |  |  |
|---|------------------|--------|----------|----------------------------------|-------------------------------------|--------------------------------|--|--|
| NATIONAL PARKS AND WILDLIFE SERVICE (cont)              |                  |        |          |                                  |                                     |                                |  |  |
| WORK-IN-PROGRESS  |                  |        |          |                                  |                                     |                                |  |  |
| CONVERSION OF VACANT<br>CROWN LANDS                     | Various          | 2001   | 2005     | 4,020                            | 2,060                               | 980                            |  |  |
| EDEN FOREST -<br>ESTABLISHMENT WORKS                    | Eden             | 2000   | 2004     | 1,245                            | 1,135                               | 110                            |  |  |
| ESTABLISH JERVIS BAY<br>NATIONAL PARK                   | Jervis Bay       | 2000   | 2004     | 22,824                           | 20,824                              | 2,000                          |  |  |
| FINALISE NORTHERN<br>REGIONAL FOREST<br>AGREEMENT       | Various          | 2002   | 2006     | 10,000                           | 2,500                               | 2,000                          |  |  |
| IMPROVEMENTS TO MAJOR<br>METROPOLITAN PARKS             | Various          | 2001   | 2006     | 3,980                            | 980                                 | 1,000                          |  |  |
| KOSCIUSZKO NATIONAL PARK -<br>UPGRADE ROADS AND BRIDGES | Tumbarumba       | 1987   | 2005     | 43,192                           | 40,952                              | 1,120                          |  |  |
| LAND ACQUISITION -<br>DUNPHY WILDERNESS                 | Tamworth         | 2001   | 2006     | 5,001                            | 3,001                               | 1,000                          |  |  |
| LAND ACQUISITION - OPEN SPACES                          | Various          | 1994   | 2007     | 19,333                           | 17,199                              | 600                            |  |  |
| LAND PURCHASES - FUNDED<br>BY GRANTS AND DONATIONS      | Various          | 2002   | 2007     | 21,735                           | 10,735                              | 5,000                          |  |  |
| LOWER PROSPECT CANAL -<br>RECREATION FACILITIES         | Smithfield       | 2001   | 2004     | 6,436                            | 6,336                               | 100                            |  |  |
| NEW PARKS - INITIAL WORKS                               | Various          | 1996   | 2005     | 13,641                           | 11,891                              | 1,000                          |  |  |
| PERISHER RESORT -<br>UPGRADE INFRASTRUCTURE             | Perisher Valley  | 2001   | 2004     | 25,996                           | 10,996                              | 15,000                         |  |  |
| SEWERAGE UPGRADE PROGRAM                                | Various          | 2000   | 2006     | 22,187                           | 15,520                              | 2,529                          |  |  |
| SOUTHERN COMPREHENSIVE<br>REGIONAL ASSESSMENT<br>WORKS  | Bega             | 2000   | 2004     | 2,655                            | 1,940                               | 715                            |  |  |
|   |                  |        |          |                                  |                                     | 33,154                         |  |  |
| TOTAL, MAJOR WORKS                                      |                  |        |          |                                  |                                     | 39,233                         |  |  |
| MINOR MISCELLANEOUS WO                                  | RKS              |        |          |                                  |                                     | 8,901                          |  |  |
| TOTAL, NATIONAL PARKS AN                                | D WILDLIFE SERVI | CE     |          |                                  |                                     | 48,134                         |  |  |
| ROYAL BOTANIC GARD                                      | ENS AND DOM      | AIN TE | RUST     |                                  |                                     |                                |  |  |
| MAJOR WORKS   |                  |        |          |                                  |                                     |                                |  |  |
| WORK-IN-PROGRESS  |                  |        |          |                                  |                                     |                                |  |  |
| WATER SUPPLY  | Sydney           | 2000   | 2004     | 2,970                            | 2,012                               | 958                            |  |  |
|   |                  |        |          |                                  |                                     | 958                            |  |  |
| TOTAL, MAJOR WORKS                                      |                  |        |          |                                  |                                     | 958                            |  |  |
| MINOR MISCELLANEOUS WO                                  | RKS              |        |          |                                  |                                     | 2,320                          |  |  |
| TOTAL, ROYAL BOTANIC GARDENS AND DOMAIN TRUST           |                  |        |          |                                  |                                     |                                |  |  |

| PROJECT DESCRIPTION                         | LOCATION            | START | COMPLETE | ESTIMATED<br>TOTAL COST<br>\$000 | EST. EXPEND<br>TO 30-06-03<br>\$000 | ALLOCATION<br>2003-04<br>\$000 |
|---|---------------------|-------|----------|----------------------------------|-------------------------------------|--------------------------------|
| PUBLIC TRUST OFFICE                         | - ADMINISTRAT       | ΓΙΟΝ  |          |                                  |                                     |                                |
| MAJOR WORKS                                 |                     |       |          |                                  |                                     |                                |
| WORK-IN-PROGRESS                            |                     |       |          |                                  |                                     |                                |
| TRUST ESTATE ASSET<br>MANAGEMENT SYSTEM     | Sydney              | 1998  | 2004     | 5,716                            | 5,216                               | 500                            |
| WILL PRODUCTION SYSTEM                      | Sydney              | 2000  | 2004     | 850                              | 350                                 | 500                            |
|   |                     |       |          |                                  |                                     | 1,000                          |
| TOTAL, MAJOR WORKS                          |                     |       |          |                                  |                                     | 1,000                          |
| MINOR MISCELLANEOUS WO                      | RKS                 |       |          |                                  |                                     | 1,090                          |
| TOTAL, PUBLIC TRUST OFFIC                   | E - ADMINISTRATIO   | NC    |          |                                  |                                     | 2,090                          |
| REGISTRY OF BIRTHS,                         | DEATHS AND N        | IARRI | AGES     |                                  |                                     |                                |
| MAJOR WORKS                                 |                     |       |          |                                  |                                     |                                |
| WORK-IN-PROGRESS                            |                     |       |          |                                  |                                     |                                |
| ASSET BASE ENHANCEMENT PROJECT              | Chippendale         | 1998  | 2006     | 1,145                            | 505                                 | 420                            |
| BUILDING PROGRAM                            | Chippendale         | 2000  | 2007     | 9,818                            | 9,293                               | 175                            |
| BUSINESS DEVELOPMENT                        | Chippendale         | 2001  | 2007     | 822                              | 442                                 | 80                             |
| CONVERSION OF REGISTRY<br>RECORDS 1856-1951 | Chippendale         | 1998  | 2006     | 3,151                            | 2,926                               | 25                             |
| CONVERSION OF REGISTRY<br>RECORDS 1952-1994 | Chippendale         | 1998  | 2007     | 2,180                            | 140                                 | 750                            |
| TECHNOLOGICAL UPGRADE & DEVELOPMENT         | Chippendale         | 1996  | 2007     | 5,196                            | 3,121                               | 710                            |
| DEVELOT MEINT                               |                     |       |          |                                  |                                     | 2,160                          |
| TOTAL, MAJOR WORKS                          |                     |       |          |                                  |                                     | 2,160                          |
| MINOR MISCELLANEOUS WO                      | RKS                 |       |          |                                  |                                     | 80                             |
| TOTAL, REGISTRY OF BIRTH                    | S, DEATHS AND MA    | RRIAG | ES       |                                  |                                     | 2,240                          |
|   |                     |       |          |                                  |                                     |                                |
| The following agencies have a M             | linor Works Program | only. |          |                                  |                                     |                                |
| JUDICIAL COMMISSION                         | OF NEW SOUT         | H WA  | LES      |                                  |                                     | 48                             |
| ENVIRONMENT PROTE                           | CTION AUTHOR        | ITY   |          |                                  |                                     | 3,179                          |
| RESOURCE NSW                                |                     |       |          |                                  |                                     | 210                            |

## MINISTER FOR COMMUNITY SERVICES, MINISTER FOR AGEING, MINISTER FOR DISABILITY SERVICES AND MINISTER FOR YOUTH

#### **DEPARTMENT OF COMMUNITY SERVICES**

|  | RKS |
|--|-----|
|  |     |

PROJECT DESCRIPTION

| NEW WORKS  |                |                     |               |                    |        |                                |
|--|----------------|---------------------|---------------|--------------------|--------|--------------------------------|
| CORPORATE INFORMATION SYSTEM   | Ashfield       | 2003                | 2005          | 3,760              |        | 1,990                          |
| OUT-OF-HOME CARE PROJECT   | Various        | 2003                | 2007          | 13,000             |        | 3,800                          |
|  |                |                     |               |                    |        | 5,790                          |
| WORK-IN-PROGRESS   |                |                     |               |                    | _      |                                |
| CASEWORKER ACCOMMODATION   | Various        | 2002                | 2007          | 36,750             | 5,880  | 5,880                          |
| CLIENT INFORMATION SYSTEM  | Ashfield       | 2001                | 2004          | 9,500              | 9,200  | 300                            |
|  |                |                     |               |                    | _      | 6,180                          |
| TOTAL, MAJOR WORKS   |                |                     |               |                    | _      | 11,970                         |
| MINOR MISCELLANEOUS WO   | RKS            |                     |               |                    | _      | 2,943                          |
| TOTAL, DEPARTMENT OF COMMUNITY SERVICES  |                |                     |               |                    |        |                                |
| TOTAL, DEPARTMENT OF CO  | MMUNITY SERVIC | ES                  |               |                    |        | 14,913                         |
| ,  |                |                     | JOME (        | ^ADE               | _      | 14,913                         |
| DEPARTMENT OF AGEI   |                |                     | HOME (        | CARE               | _      | 14,913                         |
| ,  |                |                     | HOME (        | CARE               | _      | 14,913                         |
| DEPARTMENT OF AGEI   |                |                     | HOME (        | CARE               | _      | 14,913                         |
| DEPARTMENT OF AGEI   |                |                     | <b>HOME (</b> | <b>CARE</b> 11,293 | _      | 6,000                          |
| DEPARTMENT OF AGEI<br>MAJOR WORKS<br>NEW WORKS   | NG, DISABILIT  | Y AND I             |               |                    | -<br>- | <u> </u>                       |
| DEPARTMENT OF AGEI<br>MAJOR WORKS<br>NEW WORKS   | NG, DISABILIT  | Y AND I             |               |                    | -      | 6,000                          |
| DEPARTMENT OF AGEI MAJOR WORKS NEW WORKS CLIENT INFORMATION SYSTEM   | NG, DISABILIT  | Y AND I             |               |                    | 700    | 6,000                          |
| DEPARTMENT OF AGEI MAJOR WORKS NEW WORKS CLIENT INFORMATION SYSTEM  WORK-IN-PROGRESS DISABILITY GROUP HOME-FIRE SAFETY PROJECT PROPERTIES TO HOUSE RELOCATED INDIVIDUALS | NG, DISABILIT  | <b>Y AND I</b> 2003 | 2005          | 11,293             | 700    | 6,000                          |
| DEPARTMENT OF AGEI MAJOR WORKS NEW WORKS CLIENT INFORMATION SYSTEM  WORK-IN-PROGRESS DISABILITY GROUP HOME-FIRE SAFETY PROJECT PROPERTIES TO HOUSE                       | NG, DISABILIT  | 2003<br>2002        | 2005          | 11,293<br>1,235    |        | 6,000<br>6,000                 |
| DEPARTMENT OF AGEI MAJOR WORKS NEW WORKS CLIENT INFORMATION SYSTEM  WORK-IN-PROGRESS DISABILITY GROUP HOME-FIRE SAFETY PROJECT PROPERTIES TO HOUSE RELOCATED INDIVIDUALS | NG, DISABILIT  | 2003<br>2002        | 2005          | 11,293<br>1,235    |        | 6,000<br>6,000<br>535<br>2,000 |

5,600

14,135

MINOR MISCELLANEOUS WORKS

TOTAL, DEPARTMENT OF AGEING, DISABILITY AND HOME CARE

 PROJECT DESCRIPTION
 LOCATION
 START
 COMPLETE
 ESTIMATED TOTAL COST
 EST. EXPEND TO 30-06-03
 ALLOCATION 2003-04

 8000
 \$000
 \$000
 \$000
 \$000

The following agencies have a Minor Works Program only.

OFFICE OF THE CHILDREN'S GUARDIAN

HOME CARE SERVICE OF NEW SOUTH WALES

COMMISSION FOR CHILDREN AND YOUNG PEOPLE

122

# MINISTER FOR EDUCATION AND TRAINING AND MINISTER FOR ABORIGINAL AFFAIRS

#### **DEPARTMENT OF EDUCATION AND TRAINING**

#### **SCHOOL EDUCATION SERVICES**

| NI | =w | wc | ١R١ | K S |
|----|----|----|-----|-----|

| BANORA POINT HIGH SCHOOL -<br>NEW SCHOOL STAGE 2                        | Banora Point | 2004 | 2005 | 7,000   | 300    |
|---|--------------|------|------|---------|--------|
| BEGA HIGH SCHOOL -<br>UPGRADE STAGE 2                                   | Bega         | 2004 | 2005 | 5,000   | 200    |
| BEHAVIOUR UNITS -<br>PROVIDE ACCOMMODATION AT<br>VARIOUS SCHOOLS        | Various      | 2003 | 2005 | 5,040   | 1,900  |
| BERALA PUBLIC SCHOOL -<br>UPGRADE STAGE 2                               | Berala       | 2004 | 2005 | 1,300   | 100    |
| BLAKEHURST PUBLIC SCHOOL -<br>UPGRADE STAGE 2                           | Blakehurst   | 2004 | 2005 | 2,500   | 100    |
| BLAXCELL STREET PUBLIC<br>SCHOOL - UPGRADE                              | Granville    | 2004 | 2005 | 1,700   | 90     |
| BULAHDELAH CENTRAL<br>SCHOOL - UPGRADE STAGE 1                          | Bulahdelah   | 2004 | 2005 | 5,000   | 200    |
| CALLAGHAN COLLEGE -<br>UPGRADE JESMOND CAMPUS                           | Jesmond      | 2004 | 2005 | 5,000   | 200    |
| CHATSWOOD HIGH SCHOOL -<br>UPGRADE STAGE 1                              | Chatswood    | 2004 | 2005 | 5,000   | 200    |
| CLASS SIZE REDUCTION<br>PLAN - PROVISION OF NEW<br>ACCOMMODATION        | Various      | 2003 | 2007 | 107,000 | 18,650 |
| CORPORATE SERVICES<br>BUSINESS REFORM<br>PROVISION                      | Various      | 2003 | 2004 | 7,000   | 5,000  |
| DENISTONE EAST PUBLIC<br>SCHOOL - COMPLETION OF<br>UPGRADE              | Eastwood     | 2004 | 2005 | 900     | 250    |
| DULWICH HIGH SCHOOL -<br>UPGRADE ADMINISTRATION<br>AND ASSOCIATED WORKS | Dulwich Hill | 2004 | 2005 | 1,500   | 80     |
| HARBORD PUBLIC SCHOOL -<br>UPGRADE STAGE 2                              | Harbord      | 2004 | 2005 | 2,500   | 100    |
| HELENSBURGH PUBLIC<br>SCHOOL - COMPLETION OF<br>UPGRADE                 | Helensburgh  | 2003 | 2004 | 1,000   | 700    |
| HOLROYD SCHOOL -<br>COMPLETION OF STAGE 1<br>UPGRADE                    | Merrylands   | 2003 | 2004 | 1,000   | 700    |

| PROJECT DESCRIPTION  | LOCATION          | START | COMPLETE | ESTIMATED<br>TOTAL COST<br>\$000 | EST. EXPEND<br>TO 30-06-03<br>\$000 | ALLOCATION<br>2003-04<br>\$000 |
|--|-------------------|-------|----------|----------------------------------|-------------------------------------|--------------------------------|
| DEPARTMENT OF EDUC   | CATION AND TR     | AININ | G (cont  | :)                               |                                     |                                |
| HUNTER PERFORMING ARTS<br>HIGH SCHOOL - UPGRADE<br>FACILITIES INCLUDING NEW<br>PERFORMANCE SPACE | Broadmeadow       | 2003  | 2005     | 4,900                            |                                     | 200                            |
| INFORMATION TECHNOLOGY VARIOUS PROJECTS  | Various           | 2003  | 2006     | 40,000                           |                                     | 10,000                         |
| JINDABYNE CENTRAL SCHOOL -<br>SECONDARY ACCOMMODATION<br>STAGE 1                                 | Jindabyne         | 2004  | 2005     | 5,000                            |                                     | 200                            |
| MAROUBRA JUNCTION PUBLIC<br>SCHOOL - CONSOLIDATION   | Maroubra Junction | 2004  | 2005     | 4,160                            |                                     | 170                            |
| MARRICKVILLE HIGH SCHOOL -<br>UPGRADE  | Marrickville      | 2004  | 2005     | 1,500                            |                                     | 80                             |
| MOUNT COLAH PUBLIC<br>SCHOOL - COMPLETION OF<br>UPGRADE  | Mount Colah       | 2004  | 2004     | 900                              |                                     | 400                            |
| PENNANT HILLS HIGH<br>SCHOOL - NEW MATERIALS<br>TECHNOLOGY/VISUAL ARTS<br>FACILITY               | Pennant Hills     | 2003  | 2005     | 3,700                            |                                     | 150                            |
| PROVISION OF PRE SCHOOL<br>FACILITIES AT VARIOUS<br>SCHOOLS                                      | Various           | 2003  | 2005     | 13,600                           |                                     | 7,860                          |
| SCHOOLS AS COMMUNITY<br>CENTRES - PROVIDE<br>ACCOMMODATION AT VARIOUS<br>SCHOOLS                 | Various           | 2004  | 2005     | 1,000                            |                                     | 80                             |
| STATEWIDE DEMOUNTABLE<br>REPLACEMENT PROGRAM   | Various           | 2003  | 2005     | 10,000                           |                                     | 3,000                          |
| TUGGERAH LAKES COLLEGE -<br>COMPLETION OF STAGE 1<br>UPGRADE                                     | Various           | 2004  | 2005     | 1,000                            |                                     | 80                             |
| WESTFIELDS SPORTS HIGH<br>SCHOOL - REFURBISHMENT<br>STAGE 3                                      | Fairfield West    | 2004  | 2005     | 2,000                            |                                     | 80                             |
| WESTMEAD PUBLIC SCHOOL -<br>COMPLETION OF UPGRADE<br>OF ACCOMMODATION                            | Westmead          | 2004  | 2005     | 800                              |                                     | 80                             |
| WORK-IN-PROGRESS   |                   |       |          |                                  |                                     | 51,150                         |
| ALEXANDRIA PARK COMMUNITY<br>SCHOOL - REDEVELOPMENT  | Alexandria        | 2002  | 2004     | 7,590                            | 2,506                               | 5,084                          |
| ALFORDS POINT PUBLIC<br>SCHOOL - UPGRADE STAGE 2   | Alfords Point     | 2002  | 2004     | 2,256                            | 2,121                               | 135                            |
| ANNA BAY PUBLIC SCHOOL -<br>COMPLETION OF<br>REDEVELOPMENT                                       | Anna Bay          | 2002  | 2004     | 3,130                            | 150                                 | 2,628                          |

| PROJECT DESCRIPTION   | LOCATION      | START | COMPLETE | ESTIMATED<br>TOTAL COST<br>\$000 | EST. EXPEND<br>TO 30-06-03<br>\$000 | ALLOCATION<br>2003-04<br>\$000 |  |  |  |
|---|---------------|-------|----------|----------------------------------|-------------------------------------|--------------------------------|--|--|--|
| DEPARTMENT OF EDUCATION AND TRAINING (cont)   |               |       |          |                                  |                                     |                                |  |  |  |
| AUBURN WEST PUBLIC<br>SCHOOL - UPGRADE STAGE 2  | Auburn        | 2002  | 2004     | 5,408                            | 3,995                               | 1,413                          |  |  |  |
| BANKSTOWN PUBLIC SCHOOL -<br>HALL, CANTEEN, COVERED<br>OUTDOOR LEARNING AREA            | Bankstown     | 2002  | 2004     | 1,710                            | 73                                  | 1,501                          |  |  |  |
| BANORA POINT HIGH SCHOOL -<br>NEW SCHOOL STAGE 1  | Banora Point  | 2000  | 2004     | 13,179                           | 5,978                               | 7,201                          |  |  |  |
| BEGA HIGH SCHOOL -<br>UPGRADE STAGE 1   | Bega          | 2000  | 2004     | 3,694                            | 1,177                               | 2,408                          |  |  |  |
| BERALA PUBLIC SCHOOL -<br>UPGRADE OF ACCOMMODATION                                      | Berala        | 2002  | 2004     | 5,348                            | 1,793                               | 3,315                          |  |  |  |
| BLUE HAVEN PUBLIC SCHOOL -<br>UPGRADE STAGE 2   | Blue Haven    | 2002  | 2004     | 4,196                            | 402                                 | 3,442                          |  |  |  |
| BOAMBEE PUBLIC SCHOOL -<br>HALL, CANTEEN, COVERED<br>OUTDOOR LEARNING AREA              | Boambee       | 2002  | 2004     | 1,540                            | 604                                 | 936                            |  |  |  |
| BOGANGAR PUBLIC SCHOOL -<br>NEW SCHOOL  | Bogangar      | 2000  | 2004     | 5,436                            | 1,792                               | 3,644                          |  |  |  |
| BRISBANE WATER SECONDARY<br>COLLEGE - STAGE 1 UPGRADE                                   | Various       | 2002  | 2004     | 5,227                            | 179                                 | 3,204                          |  |  |  |
| CALLAGHAN COLLEGE -<br>UPGRADE STAGE 2  | Various       | 2002  | 2005     | 6,777                            | 1,934                               | 4,619                          |  |  |  |
| CANLEY VALE PUBLIC<br>SCHOOL - UPGRADE STAGE 1  | Canley Vale   | 2002  | 2004     | 4,312                            | 2,982                               | 1,330                          |  |  |  |
| CLARENCE TOWN PUBLIC<br>SCHOOL - HOMEBASES AND<br>HALL                                  | Clarence Town | 2002  | 2004     | 3,957                            | 875                                 | 3,082                          |  |  |  |
| CLEVELAND STREET INTENSIVE<br>ENGLISH HIGH SCHOOL -<br>REFURBISHMENT                    | Surry Hills   | 2002  | 2004     | 4,340                            | 939                                 | 2,138                          |  |  |  |
| COOMA NORTH PUBLIC<br>SCHOOL - HALL, CANTEEN,<br>COVERED OUTDOOR<br>LEARNING AREA       | Cooma         | 2002  | 2004     | 1,722                            | 363                                 | 1,316                          |  |  |  |
| DENISTONE EAST PUBLIC<br>SCHOOL - UPGRADE STAGE 2                                       | Eastwood      | 2002  | 2004     | 6,950                            | 357                                 | 6,272                          |  |  |  |
| DORRIGO HIGH SCHOOL -<br>UPGRADE ACCOMMODATION  | Dorrigo       | 2000  | 2004     | 2,299                            | 1,371                               | 881                            |  |  |  |
| DULWICH HIGH SCHOOL -<br>UPGRADE STAGE 1  | Dulwich Hill  | 2003  | 2004     | 1,041                            | 44                                  | 832                            |  |  |  |
| EASTWOOD HEIGHTS PUBLIC<br>SCHOOL – UPGRADE   | Eastwood      | 2002  | 2004     | 3,118                            | 286                                 | 2,767                          |  |  |  |
| FAIRFIELD HEIGHTS PUBLIC<br>SCHOOL - HALL, CANTEEN,<br>COVERED OUTDOOR<br>LEARNING AREA | Fairfield     | 2002  | 2004     | 1,808                            | 243                                 | 1,513                          |  |  |  |

| PROJECT DESCRIPTION   | LOCATION        | START | COMPLETE | ESTIMATED<br>TOTAL COST<br>\$000 | EST. EXPEND<br>TO 30-06-03<br>\$000 | ALLOCATION<br>2003-04<br>\$000 |
|---|-----------------|-------|----------|----------------------------------|-------------------------------------|--------------------------------|
| DEPARTMENT OF EDUC  | CATION AND TR   | AININ | G (cont  | :)                               |                                     |                                |
| FORT STREET HIGH SCHOOL -<br>NEW ADMINISTRATION AND<br>PERFORMING ARTS<br>FACILITIES            | Petersham       | 2002  | 2004     | 6,610                            | 2,536                               | 4,074                          |
| FREDERICKTON PUBLIC<br>SCHOOL - PROVIDE<br>PERMANENT ACCOMMODATION                              | Frederickton    | 2002  | 2004     | 3,212                            | 440                                 | 2,622                          |
| GLENBROOK PUBLIC SCHOOL -<br>NEW FACILITIES AND<br>REFURBISHMENT                                | Glenbrook       | 2002  | 2005     | 3,870                            | 110                                 | 3,052                          |
| GRANVILLE BOYS HIGH<br>SCHOOL - GYMNASIUM   | Granville       | 2002  | 2005     | 2,121                            | 106                                 | 986                            |
| HELENSBURGH PUBLIC<br>SCHOOL - HALL, CANTEEN,<br>COVERED OUTDOOR<br>LEARNING AREA               | Helensburgh     | 2002  | 2004     | 1,804                            | 59                                  | 1,543                          |
| HENRY KENDALL HIGH<br>SCHOOL - REDEVELOPMENT -<br>STAGE 1                                       | Gosford         | 2000  | 2004     | 5,186                            | 3,110                               | 2,076                          |
| HOLROYD SCHOOL - UPGRADE<br>STAGE 1   | Merrylands      | 2000  | 2004     | 4,034                            | 2,485                               | 1,549                          |
| HOLSWORTHY PUBLIC SCHOOL -<br>CLASSROOM UPGRADE   | Holsworthy      | 2002  | 2004     | 988                              | 632                                 | 356                            |
| INFORMATION TECHNOLOGY ENTERPRISE PORTAL  | Various         | 2002  | 2004     | 4,000                            | 2,900                               | 1,100                          |
| INFORMATION TECHNOLOGY<br>NETWORK BANDWIDTH   | Various         | 2002  | 2005     | 90,000                           | 25,000                              | 30,000                         |
| INFORMATION TECHNOLOGY VARIOUS PROJECTS   | Various         | 2002  | 2005     | 6,000                            | 100                                 | 3,900                          |
| JAMES RUSE AGRICULTURAL<br>HIGH SCHOOL - UPGRADE<br>STAGE 3                                     | Carlingford     | 2001  | 2004     | 3,906                            | 1,773                               | 2,033                          |
| JERRABOMBERRA PUBLIC<br>SCHOOL - NEW SCHOOL<br>STAGE 2  | Jerrabomberra   | 2002  | 2003     | 2,943                            | 1,780                               | 1,163                          |
| J J CAHILL MEMORIAL HIGH<br>SCHOOL - NEW<br>ADMINISTRATION AND<br>PERFORMING ARTS<br>FACILITIES | Rosebery        | 2002  | 2003     | 3,027                            | 2,827                               | 200                            |
| KENDALL PUBLIC SCHOOL -<br>UPGRADE OF EXISTING<br>FACILITIES, PROVISION OF<br>NEW FACILITIES    | Kendall         | 2002  | 2004     | 3,558                            | 1,772                               | 1,786                          |
| KIAMA HIGH SCHOOL -<br>UPGRADE STAGE 1  | Kiama           | 2001  | 2003     | 4,407                            | 3,848                               | 559                            |
| LIGHTNING RIDGE CENTRAL<br>SCHOOL - UPGRADE STAGE 2   | Lightning Ridge | 2001  | 2004     | 4,357                            | 1,165                               | 2,442                          |

| PROJECT DESCRIPTION   | LOCATION        | START | COMPLETE | ESTIMATED<br>TOTAL COST<br>\$000 | EST. EXPEND<br>TO 30-06-03<br>\$000 | ALLOCATION<br>2003-04<br>\$000 |  |  |  |  |
|---|-----------------|-------|----------|----------------------------------|-------------------------------------|--------------------------------|--|--|--|--|
| DEPARTMENT OF EDUCATION AND TRAINING (cont)   |                 |       |          |                                  |                                     |                                |  |  |  |  |
| LIGHTNING RIDGE CENTRAL<br>SCHOOL - UPGRADE STAGE 3   | Lightning Ridge | 2003  | 2004     | 4,343                            | 846                                 | 2,747                          |  |  |  |  |
| MARRICKVILLE HIGH SCHOOL -<br>UPGRADE STAGE 1   | Marrickville    | 2002  | 2003     | 1,011                            | 394                                 | 617                            |  |  |  |  |
| MATRAVILLE SPORTS HIGH<br>SCHOOL – NEW GYMNASIUM<br>AND SPORTS FACILITIES                               | Chifley         | 2002  | 2003     | 5,745                            | 3,118                               | 2,627                          |  |  |  |  |
| MERIMBULA PUBLIC SCHOOL -<br>HALL, CANTEEN, COVERED<br>OUTDOOR LEARNING AREA                            | Merimbula       | 2002  | 2004     | 1,880                            | 108                                 | 1,408                          |  |  |  |  |
| MERIMBULA PUBLIC SCHOOL -<br>UPGRADE OF ACCOMMODATION   | Merimbula       | 2001  | 2004     | 4,546                            | 372                                 | 3,106                          |  |  |  |  |
| MILTON PUBLIC SCHOOL -<br>UPGRADE   | Milton          | 2002  | 2004     | 3,690                            | 125                                 | 2,762                          |  |  |  |  |
| MOUNT COLAH PUBLIC<br>SCHOOL - UPGRADE OF<br>ACCOMMODATION  | Mount Colah     | 2001  | 2003     | 3,496                            | 2,345                               | 1,151                          |  |  |  |  |
| MULLUMBIMBY HIGH SCHOOL -<br>UPGRADE STAGE 1  | Mullumbimby     | 2001  | 2004     | 4,822                            | 887                                 | 3,166                          |  |  |  |  |
| MULLUMBIMBY HIGH SCHOOL -<br>UPGRADE STAGE 2  | Mullumbimby     | 2002  | 2005     | 4,015                            | 509                                 | 2,741                          |  |  |  |  |
| NORTHERN BEACHES<br>SECONDARY COLLEGE -<br>FRESHWATER SENIOR CAMPUS<br>STAGE 2                          | Harbord         | 2002  | 2004     | 8,900                            | 8,248                               | 652                            |  |  |  |  |
| NORTHLAKES HIGH SCHOOL -<br>TECHNOLOGY<br>INFRASTRUCTURE UPGRADE  | San Remo        | 2002  | 2005     | 3,674                            | 220                                 | 2,730                          |  |  |  |  |
| OYSTER BAY PUBLIC SCHOOL -<br>NEW HALL AND AMENITIES  | Oyster Bay      | 2001  | 2003     | 1,597                            | 1,367                               | 230                            |  |  |  |  |
| PENRITH PUBLIC SCHOOL -<br>HALL, CANTEEN, COVERED<br>OUTDOOR LEARNING AREA                              | Penrith         | 2002  | 2004     | 1,750                            | 113                                 | 1,471                          |  |  |  |  |
| RANDWICK BOYS AND RANDWICK<br>GIRLS HIGH SCHOOLS - NEW<br>MULTI MEDIA AND PERFORMING<br>ARTS FACILITIES | Randwick        | 2002  | 2004     | 6,610                            | 3,704                               | 2,906                          |  |  |  |  |
| RIVERSIDE GIRLS HIGH SCHOOL -<br>CANTEEN, FITNESS AND<br>PERFORMING ARTS<br>FACILITIES                  | Gladesville     | 2002  | 2003     | 4,250                            | 2,417                               | 1,833                          |  |  |  |  |
| REVITALISATION OF INNER<br>SYDNEY SCHOOLS - NEW<br>LEARNING CENTRE RANDWICK<br>COLLEGE OF TAFE          | Randwick        | 2002  | 2003     | 2,170                            | 745                                 | 1,425                          |  |  |  |  |
| ROSE BAY SECONDARY<br>COLLEGE - REDEVELOPMENT   | Dover Heights   | 2002  | 2005     | 22,000                           | 2,350                               | 10,058                         |  |  |  |  |
| RYDE SECONDARY COLLEGE -<br>UPGRADE   | Ryde            | 2002  | 2004     | 5,260                            | 4,512                               | 748                            |  |  |  |  |

| PROJECT DESCRIPTION   | LOCATION           | START | COMPLETE | ESTIMATED<br>TOTAL COST<br>\$000 | EST. EXPEND<br>TO 30-06-03<br>\$000 | ALLOCATION<br>2003-04<br>\$000 |
|---|--------------------|-------|----------|----------------------------------|-------------------------------------|--------------------------------|
| DEPARTMENT OF EDUC  | ATION AND TRA      | AININ | G (cont  | :)                               |                                     |                                |
| RYDE SECONDARY COLLEGE<br>AND RIVERSIDE GIRLS HIGH<br>SCHOOLS – CONNECTION OF IT<br>INFRASTRUCTURE TO THE<br>MACQUARIE UNIVERSITY | Various            | 2002  | 2004     | 1,870                            | 1,844                               | 26                             |
| SEFTON HIGH SCHOOL - NEW ADMINISTRATION/LIBRARY   | Sefton             | 2002  | 2004     | 3,361                            | 184                                 | 2,819                          |
| SOLDIERS POINT PUBLIC<br>SCHOOL - STAGE 1 UPGRADE   | Soldiers Point     | 2002  | 2004     | 3,886                            | 520                                 | 3,343                          |
| SOUTH SYDNEY HIGH SCHOOL -<br>NEW MULTI MEDIA FACILITY<br>AND CLASSROOMS  | Maroubra           | 2002  | 2003     | 2,600                            | 2,453                               | 147                            |
| ST GEORGE SCHOOL -<br>REPLACEMENT SCHOOL<br>STAGE 2   | Kogarah            | 2002  | 2004     | 1,572                            | 1,394                               | 178                            |
| STATEWIDE DEMOUNTABLE<br>REPLACEMENT PROGRAM -<br>VARIOUS SCHOOLS 02/03   | Various            | 2002  | 2004     | 14,174                           | 6,074                               | 4,749                          |
| STRATHFIELD GIRLS HIGH<br>SCHOOL - UPGRADE STAGE 1  | Strathfield South  | 2003  | 2005     | 2,587                            | 55                                  | 1,480                          |
| SUPPORT CENTRES -<br>ALTERNATE BEHAVIOUR<br>PROGRAM - UPGRADING   | Various            | 2002  | 2004     | 4,255                            | 3,565                               | 637                            |
| SYDNEY SECONDARY COLLEGE,<br>BALMAIN CAMPUS -<br>REDEVELOPMENT  | Rozelle            | 2002  | 2003     | 4,880                            | 2,900                               | 1,980                          |
| SYDNEY SECONDARY COLLEGE,<br>BLACKWATTLE BAY CAMPUS –<br>UPGRADE  | Glebe              | 2002  | 2004     | 6,610                            | 3,886                               | 2,724                          |
| SYDNEY SECONDARY COLLEGE,<br>LEICHHARDT CAMPUS -<br>UPGRADE   | Leichhardt         | 2002  | 2005     | 9,210                            | 4,139                               | 3,971                          |
| TEMPE HIGH SCHOOL -<br>REDEVELOPMENT  | Tempe              | 2002  | 2003     | 2,380                            | 2,049                               | 331                            |
| TUGGERAH LAKES COLLEGE -<br>UPGRADE STAGE 1   | Various            | 2002  | 2004     | 5,530                            | 593                                 | 4,115                          |
| TWEED RIVER HIGH SCHOOL -<br>STAGE 1 UPGRADE  | Tweed Heads South  | 2003  | 2005     | 3,130                            | 110                                 | 1,881                          |
| WEST PENNANT HILLS<br>PUBLIC SCHOOL - NEW<br>FACILITIES   | West Pennant Hills | 2001  | 2004     | 1,996                            | 205                                 | 1,631                          |
| WESTFIELDS SPORTS HIGH<br>SCHOOL - UPGRADE STAGE 2  | Fairfield West     | 2000  | 2004     | 6,710                            | 1,694                               | 5,016                          |
| WESTMEAD PUBLIC SCHOOL -<br>UPGRADE STAGE 1   | Westmead           | 2001  | 2004     | 2,630                            | 274                                 | 1,764                          |
| TOTAL, MAJOR WORKS  |                    |       |          |                                  |                                     | 198,272<br>249,422             |
| MINOR MISCELLANEOUS WO  | RKS                |       |          |                                  |                                     | 83,328                         |
| SUB TOTAL   |                    |       |          |                                  |                                     | 332,750                        |
|   |                    |       |          |                                  |                                     |                                |

# DEPARTMENT OF EDUCATION AND TRAINING (cont) PRIVATELY FINANCED SCHOOL PROJECTS (PFP)

| NEW WORKS  |                 |      |      |        |         |
|--|-----------------|------|------|--------|---------|
| NEW SCHOOLS PRIVATELY FINANCED PROJECTS  | Various         | 2003 | 2005 | 82,809 | 34,318  |
| TOTAL, PFP SCHOOL PROJEC   | стѕ             |      |      |        | 34,318  |
| TOTAL, SCHOOL EDUCATION  | SERVICES        |      |      |        | 367,068 |
| TAFE   |                 |      |      |        |         |
| MAJOR WORKS  |                 |      |      |        |         |
| NEW WORKS  |                 |      |      |        |         |
| BANKSTOWN (CHULLORA) -<br>CIVIL CONSTRUCTION AND<br>CARPENTRY WORKSHOP   | Chullora        | 2003 | 2005 | 3,500  | 400     |
| BELMONT - NEW CHILD<br>STUDIES FACILITY  | Belmont         | 2003 | 2005 | 4,000  | 400     |
| BLUE MOUNTAINS -<br>INFORMATION TECHNOLOGY,<br>TOURISM AND HOSPITALITY,<br>OUTDOOR RECREATION AND<br>LIBRARY             | Wentworth Falls | 2003 | 2005 | 6,765  | 3,735   |
| GRAFTON - MULTIPURPOSE<br>WORKSHOPS, CLASSROOMS<br>AND OFFICES   | Grafton         | 2003 | 2005 | 5,563  | 2,412   |
| GRANVILLE - NEW CHILDREN'S<br>SERVICES CENTRE  | Granville       | 2003 | 2005 | 1,700  | 400     |
| GRANVILLE - REFURBISHMENT<br>FOR COMMERCIAL AND<br>DOMESTIC REFRIGERATION<br>WORKSHOPS                                   | Granville       | 2003 | 2005 | 2,374  | 400     |
| MEADOWBANK - NEW BUILDING<br>FOR NURSING, MASSAGE<br>THERAPY, SPORT AND<br>RECREATION                                    | Meadowbank      | 2003 | 2005 | 9,143  | 3,296   |
| MOUNT DRUITT - LIBRARY<br>REFURBISHMENT AND<br>INTEGRATION WITH<br>INDEPENDENT LEARNING<br>CENTRE AND DISABLED<br>ACCESS | Mount Druitt    | 2003 | 2005 | 3,600  | 1,700   |
| MUDGEE - NEW MULTIPURPOSE<br>WORKSHOPS AND STUDENT<br>AMENITIES  | Mudgee          | 2003 | 2005 | 4,477  | 2,171   |

| PROJECT DESCRIPTION  | LOCATION          | START | COMPLETE | ESTIMATED<br>TOTAL COST<br>\$000 | EST. EXPEND<br>TO 30-06-03<br>\$000 | ALLOCATION<br>2003-04<br>\$000 |
|--|-------------------|-------|----------|----------------------------------|-------------------------------------|--------------------------------|
| DEPARTMENT OF EDUC   | CATION AND TR     | AININ | G (cont  | t)                               |                                     |                                |
| NORTHERN BEACHES -<br>CERAMICS TRAINING<br>FACILITIES  | Brookvale         | 2003  | 2005     | 1,800                            |                                     | 250                            |
| ORANGE - REFURBISHMENT<br>FOR ACCESS PROGRAMS  | Orange            | 2003  | 2004     | 502                              |                                     | 502                            |
| ULTIMO - RELOCATION OF<br>GRAPHIC ARTS   | Ultimo            | 2003  | 2005     | 5,800                            |                                     | 400                            |
| WAGGA WAGGA -<br>NEW LEARNING CENTRE   | Wagga Wagga       | 2003  | 2005     | 1,100                            |                                     | 200                            |
| WOLLONGONG -<br>REFURBISHMENT FOR TRADE<br>WORKSHOPS AND GENERAL<br>PURPOSE SPACES               | North Wollongong  | 2003  | 2005     | 5,900                            |                                     | 16,516                         |
| WORK-IN-PROGRESS   |                   |       |          |                                  |                                     |                                |
| "TAFE ONLINE" PROJECT  | Various           | 1998  | 2004     | 33,406                           | 24,778                              | 8,628                          |
| ALBURY – METAL FABRICATION<br>AND ELECTRICAL TRADES  | Albury            | 2002  | 2003     | 4,123                            | 3,239                               | 884                            |
| ARMIDALE - DISABLED ACCESS<br>AND REFURBISHMENT  | Armidale          | 2003  | 2003     | 1,244                            | 387                                 | 857                            |
| COOTAMUNDRA – NURSING,<br>CHILD CARE, WELFARE, AND<br>GENERAL EDUCATION                          | Cootamundra       | 2002  | 2004     | 3,800                            | 614                                 | 3,186                          |
| DUBBO - ABORIGINAL<br>DEVELOPMENT CENTRE   | Dubbo             | 2002  | 2003     | 1,878                            | 1,196                               | 682                            |
| DUBBO - SITE CONSOLIDATION FOR FITTING AND MACHINING   | Dubbo             | 2002  | 2003     | 462                              | 315                                 | 147                            |
| GLENDALE - KITCHEN UPGRADE   | Glendale          | 2002  | 2003     | 1,301                            | 117                                 | 1,184                          |
| GOULBURN – BUSINESS<br>SERVICES, INFORMATION<br>TECHNOLOGY, GENERAL<br>EDUCATION, ARTS AND MEDIA | Goulburn          | 2002  | 2003     | 1,477                            | 342                                 | 1,135                          |
| GRAFTON - MUSIC CENTRE   | Grafton           | 2002  | 2003     | 2,458                            | 197                                 | 2,261                          |
| GRANVILLE - FIRE HYDRANT<br>SYSTEM UPGRADE   | Granville         | 2003  | 2003     | 795                              | 219                                 | 576                            |
| GRIFFITH – NEW HAIRDRESSING<br>AND BEAUTY THERAPY<br>FACILITY                                    | Griffith          | 2003  | 2004     | 640                              | 340                                 | 300                            |
| KURRI KURRI - HORTICULTURE<br>AND ENVIRONMENTAL PROTECTI   | Kurri Kurri<br>ON | 2001  | 2003     | 7,108                            | 6,108                               | 1,000                          |
| LIGHTNING RIDGE -<br>NEW FACILITY  | Lightning Ridge   | 2002  | 2003     | 1,220                            | 276                                 | 944                            |
| LIVERPOOL – BEAUTY THERAPY,<br>INFORMATION TECHNOLOGY<br>AND GENERAL LEARNING                    | Liverpool         | 2002  | 2003     | 1,564                            | 1,376                               | 188                            |

| PROJECT DESCRIPTION   | LOCATION       | START | COMPLETE | ESTIMATED<br>TOTAL COST<br>\$000 | EST. EXPEND<br>TO 30-06-03<br>\$000 | ALLOCATION<br>2003-04<br>\$000 |  |  |  |
|---|----------------|-------|----------|----------------------------------|-------------------------------------|--------------------------------|--|--|--|
| DEPARTMENT OF EDUCATION AND TRAINING (cont)                           |                |       |          |                                  |                                     |                                |  |  |  |
| SHELLHARBOUR -<br>MULTIFUNCTIONAL COMPLEX                             | Shellharbour   | 2002  | 2004     | 9,095                            | 1,918                               | 6,046                          |  |  |  |
| ST GEORGE - ACCESS<br>IMPROVEMENTS                                    | Kogarah        | 2002  | 2003     | 621                              | 391                                 | 230                            |  |  |  |
| SYDNEY INSTITUTE – DATA AND VOICE COMMUNICATION INFRASTRUCTURE        | Various        | 2003  | 2003     | 1,000                            | 651                                 | 349                            |  |  |  |
| ULTIMO - AUTOMOTIVE<br>WORKSHOP UPGRADE                               | Ultimo         | 2002  | 2003     | 1,050                            | 400                                 | 650                            |  |  |  |
| ULTIMO - BUSINESS AND INFORMATION TECHNOLOGY                          | Ultimo         | 2003  | 2003     | 850                              | 163                                 | 687                            |  |  |  |
| ULTIMO - UPGRADE VARIOUS<br>BUILDINGS TO COMPLY WITH<br>BUILDING CODE | Ultimo         | 2002  | 2003     | 700                              | 600                                 | 100                            |  |  |  |
| ULTIMO-HOSPITALITY AND FASHION DESIGN                                 | Ultimo         | 2001  | 2004     | 28,025                           | 6,054                               | 4,905                          |  |  |  |
| WETHERILL PARK - COMBINED AUTOMOTIVE REFURBISHMENT                    | Wetherill Park | 2002  | 2003     | 1,220                            | 450                                 | 770                            |  |  |  |
| WOLLONGBAR - HOSPITALITY<br>AND TRADE COURSE FACILITIES               | Wollongbar     | 1999  | 2003     | 10,077                           | 8,879                               | 1,198                          |  |  |  |
| WYONG – CLASSROOMS,<br>STUDENT SERVICES AND<br>CAFETERIA              | Wyong          | 2002  | 2004     | 5,446                            | 440                                 | 5,006                          |  |  |  |
| CALLIENIA   |                |       |          |                                  |                                     | 41,913                         |  |  |  |
| TOTAL, MAJOR WORKS  |                |       |          |                                  |                                     | 58,429                         |  |  |  |
| MINOR MISCELLANEOUS WO  | RKS            |       |          |                                  |                                     | 13,571                         |  |  |  |
| TOTAL, TAFE   |                |       |          |                                  |                                     | 72,000                         |  |  |  |
| NATIONAL ART SCHOO  | L              |       |          |                                  |                                     |                                |  |  |  |
| MAJOR WORKS   |                |       |          |                                  |                                     |                                |  |  |  |
| NEW WORKS   |                |       |          |                                  |                                     |                                |  |  |  |
| NATIONAL ART SCHOOL -<br>UPGRADE                                      | Darlinghurst   | 2003  | 2006     | 8,500                            |                                     | 1,000                          |  |  |  |
| TOTAL, MAJOR WORKS  |                |       |          |                                  |                                     | 1,000                          |  |  |  |
| TOTAL, NATIONAL ART SCHO  | OOL            |       |          |                                  |                                     | 1,000                          |  |  |  |
| TOTAL, DEPARTMENT OF EDUCATION AND TRAINING                           |                |       |          |                                  |                                     |                                |  |  |  |

| PROJECT DESCRIPTION                                     | LOCATION | START | COMPLETE | ESTIMATED<br>TOTAL COST<br>\$000 | EST. EXPEND<br>TO 30-06-03<br>\$000 | ALLOCATION<br>2003-04<br>\$000 |  |  |
|---|----------|-------|----------|----------------------------------|-------------------------------------|--------------------------------|--|--|
| OFFICE OF THE BOARD OF STUDIES                          |          |       |          |                                  |                                     |                                |  |  |
| MAJOR WORKS   |          |       |          |                                  |                                     |                                |  |  |
| WORK-IN-PROGRESS  |          |       |          |                                  |                                     |                                |  |  |
| COMPUTING SKILLS<br>ASSESSMENT                          | Sydney   | 2001  | 2004     | 1,500                            | 1,000                               | 500                            |  |  |
| YEARS 7-10 SYLLABUS<br>DEVELOPMENT                      | Sydney   | 2001  | 2005     | 900                              | 300                                 | 200                            |  |  |
|   |          |       |          |                                  |                                     | 700                            |  |  |
| TOTAL, MAJOR WORKS                                      |          |       |          |                                  |                                     | 700                            |  |  |
| TOTAL, OFFICE OF THE BOARD OF STUDIES                   |          |       |          |                                  |                                     | 700                            |  |  |
|   |          |       |          |                                  |                                     |                                |  |  |
| The following agencies have a Minor Works Program only. |          |       |          |                                  |                                     |                                |  |  |

**DEPARTMENT OF ABORIGINAL AFFAIRS** 

# MINISTER FOR ENERGY AND UTILITIES AND MINISTER FOR SCIENCE AND MEDICAL RESEARCH

#### **MINISTRY OF ENERGY AND UTILITIES**

#### **MAJOR WORKS**

**NEW WORKS** 

| WYANGALA SEWERAGE SCHEME<br>UPGRADE         | Cowra               | 2003 | 2005 | 1,150  | _      | 850    |
|---|---------------------|------|------|--------|--------|--------|
|   |                     |      |      |        | _      | 850    |
| WORK-IN-PROGRESS                            |                     |      |      |        |        |        |
| BLOWERING DAM STRUCTURAL INTEGRITY          | Tumut               | 1998 | 2010 | 25,631 | 2,966  | 1,040  |
| BURRENDONG DAM UPGRADE                      | Lake Burrendong     | 1994 | 2008 | 18,726 | 2,148  | 900    |
| CHAFFEY DAM UPGRADE                         | Bowling Alley Point | 1998 | 2008 | 14,464 | 3,671  | 1,000  |
| COPETON DAM UPGRADE                         | Copeton             | 1994 | 2010 | 48,363 | 2,921  | 700    |
| KEEPIT DAM UPGRADE                          | Keepit              | 1994 | 2010 | 53,355 | 7,227  | 1,800  |
| MACQUARIE RIVER<br>RE-REGULATION CAPABILITY | Warren              | 1999 | 2010 | 32,303 | 1,333  | 3,550  |
| MAINTENANCE OF DAMS                         | Various             | 2001 | 2008 | 24,039 | 5,839  | 4,000  |
| RIVER STRUCTURES                            | Various             | 1999 | 2008 | 31,455 | 12,655 | 5,000  |
| RIVER MANAGEMENT                            | Various             | 1997 | 2007 | 19,446 | 10,146 | 3,000  |
| STAFF HOUSING AT DAMS                       | Various             | 2001 | 2008 | 6,480  | 1,042  | 1,500  |
| WELLINGTON/BETHUNGRA<br>DAMS UPGRADE        | Various             | 1998 | 2008 | 11,789 | 2,542  | 400    |
| WYANGLA DAM UPGRADE                         | Wyangala            | 1998 | 2008 | 18,794 | 1,816  | 700    |
|   |                     |      |      |        | _      | 23,590 |
| TOTAL, MAJOR WORKS                          |                     |      |      |        | _      | 24,440 |
| MINOR MISCELLANEOUS WOR                     | RKS                 |      |      |        | _      | 388    |
| TOTAL, MINISTRY OF ENERGY AND UTILITIES     |                     |      |      |        |        |        |

 PROJECT DESCRIPTION
 LOCATION
 START
 COMPLETE
 ESTIMATED TOTAL COST
 EST. EXPEND TO 30-06-03
 ALLOCATION 2003-04

 8000
 \$000
 \$000
 \$000
 \$000

### MINISTER FOR GAMING AND RACING

The following agencies have a Minor Works Program only.

DEPARTMENT OF GAMING AND RACING CASINO CONTROL AUTHORITY

402

## MAJOR WORKS

#### NEW WORKS

| NEW WORKS  |            |      |      |         |         |        |
|--|------------|------|------|---------|---------|--------|
| COUNTER TERRORISM  | Various    | 2003 | 2004 | 4,100   |         | 4,100  |
| FORENSIC HOSPITAL  | Malabar    | 2003 | 2007 | 57,600  |         | 500    |
| INFORMATION MANAGEMENT<br>AND TECHNOLOGY PATIENT<br>AND CLINICAL SYSTEMS               | Various    | 2003 | 2007 | 42,500  |         | 2,500  |
| INFORMATION MANAGEMENT<br>AND TECHNOLOGY<br>INFRASTRUCTURE                             | Various    | 2003 | 2007 | 15,000  |         | 1,000  |
| MAJOR PROJECTS PLANNING  | Various    | 2003 | 2004 | 1,000   |         | 1,000  |
| MENTAL HEALTH STAGE 3A   | Various    | 2003 | 2006 | 12,000  |         | 1,000  |
| RURAL HOSPITAL AND<br>HEALTH SERVICES PROGRAM<br>PLANNING                              | Various    | 2003 | 2004 | 1,000   |         | 1,000  |
| WORK-IN-PROGRESS   |            |      |      |         |         | 11,100 |
|  | Western.   | 0004 | 0000 | 45.000  | 45 400  |        |
| AMBULANCE INFRASTRUCTURE   | Various    | 2001 | 2006 | 45,836  | 15,426  | 8,690  |
| ARMIDALE AND DISTRICT<br>ABORIGINAL MEDICAL<br>SERVICE                                 | Armidale   | 2002 | 2004 | 600     | 400     | 200    |
| BARRABA HEALTH SERVICE<br>STAGE 2  | Barraba    | 2002 | 2004 | 1,750   | 400     | 1,350  |
| BLUE MOUNTAINS HOSPITAL<br>REDEVELOPMENT   | Katoomba   | 2002 | 2005 | 11,440  | 870     | 6,086  |
| BOURKE RURAL HOSPITAL<br>AND HEALTH SERVICES   | Bourke     | 2002 | 2004 | 15,347  | 1,214   | 11,298 |
| CABRAMATTA ANTI DRUG<br>STRATEGY   | Cabramatta | 2002 | 2004 | 2,000   | 456     | 1,544  |
| CENTRAL COAST HEALTH<br>ACCESS PLAN  | Various    | 2002 | 2006 | 208,127 | 42,925  | 68,825 |
| CENTRAL SYDNEY AREA<br>RESOURCE TRANSITION<br>PROGRAM                                  | Various    | 1997 | 2006 | 403,181 | 359,964 | 16,346 |
| CHILDREN'S HOSPITAL<br>WESTMEAD - RESEARCH<br>FACILITY                                 | Westmead   | 2001 | 2004 | 5,000   | 4,000   | 1,000  |
| CHILDREN'S HOSPITAL<br>WESTMEAD ENERGY<br>PERFORMANCE CONTRACT                         | Westmead   | 2002 | 2004 | 947     | 190     | 757    |
| CHILDREN'S HOSPITAL<br>WESTMEAD PICTURE ARCHIVE<br>AND COMMUNICATION SYSTEM<br>UPGRADE | Westmead   | 2002 | 2004 | 3,500   | 1,750   | 1,750  |

| PROJECT DESCRIPTION  | LOCATION   | START | COMPLETE | ESTIMATED<br>TOTAL COST<br>\$000 | EST. EXPEND<br>TO 30-06-03<br>\$000 | ALLOCATION<br>2003-04<br>\$000 |
|--|------------|-------|----------|----------------------------------|-------------------------------------|--------------------------------|
| DEPARTMENT OF HEAL   | TH (cont)  |       |          |                                  |                                     |                                |
| COLEDALE HOSPITAL UPGRADE  | Coledale   | 2000  | 2004     | 5,114                            | 1,070                               | 4,044                          |
| DUBBO ACUTE PSYCHIATRIC INPATIENT UNIT                                 | Dubbo      | 2001  | 2004     | 4,996                            | 653                                 | 3,879                          |
| EASTERN COLLABORATIVE<br>HEALTH TRAINING CENTRE                        | Randwick   | 2002  | 2004     | 2,500                            | 1,250                               | 1,250                          |
| FORBES AMBULANCE STATION   | Forbes     | 2003  | 2004     | 800                              | 50                                  | 750                            |
| GREATER MURRAY ENERGY<br>PERFORMANCE CONTRACT                          | Griffith   | 2003  | 2004     | 938                              | 454                                 | 484                            |
| HAY RURAL HOSPITAL AND<br>HEALTH SERVICES                              | Hay        | 2002  | 2003     | 10,201                           | 3,950                               | 6,251                          |
| HEART RESEARCH INSTITUTE   | Camperdown | 2001  | 2004     | 4,500                            | 3,000                               | 1,500                          |
| HENTY RURAL HOSPITAL AND HEALTH SERVICES                               | Henty      | 2002  | 2004     | 5,556                            | 354                                 | 5,202                          |
| HOLBROOK HOSPITAL ACUTE<br>SERVICES UPGRADE                            | Holbrook   | 2002  | 2003     | 2,070                            | 400                                 | 1,670                          |
| HORNSBY HOSPITAL<br>OBSTETRICS PAEDIATRICS<br>AND EMERGENCY DEPARTMENT | Hornsby    | 2003  | 2004     | 16,400                           | 1,000                               | 6,500                          |
| ILLAWARRA AREA HEALTH<br>SERVICE STRATEGY STAGE 2                      | Various    | 1999  | 2003     | 112,561                          | 99,677                              | 12,884                         |
| INFORMATION MANAGEMENT<br>AND TECHNOLOGY STRATEGY<br>STAGE 4           | Various    | 1999  | 2005     | 4,799                            | 4,055                               | 687                            |
| INFORMATION MANAGEMENT<br>AND TECHNOLOGY STRATEGY<br>STAGE 5           | Various    | 2000  | 2005     | 9,886                            | 7,201                               | 1,864                          |
| KYOGLE RURAL HOSPITAL<br>AND HEALTH SERVICES                           | Kyogle     | 2003  | 2004     | 9,420                            | 1,364                               | 7,436                          |
| LIVERPOOL HOSPITAL<br>EMERGENCY DEPARTMENT                             | Liverpool  | 2003  | 2005     | 9,100                            | 265                                 | 6,756                          |
| LIVERPOOL MENTAL HEALTH<br>FACILITY                                    | Liverpool  | 2001  | 2005     | 26,900                           | 3,207                               | 10,726                         |
| MACARTHUR SECTOR STRATEGY  | Various    | 1997  | 2005     | 108,667                          | 94,710                              | 8,474                          |
| MENTAL HEALTH ACCELERATED ACCOMMODATION PROGRAM                        | Various    | 2002  | 2004     | 8,582                            | 5,505                               | 3,077                          |
| METROPOLITAN CLINICAL<br>NETWORKS INFRASTRUCTURE<br>STRATEGY           | Various    | 2002  | 2004     | 9,000                            | 7,770                               | 1,230                          |
| MILTON - ULLADULLA<br>HOSPITAL REDEVELOPMENT                           | Milton     | 2003  | 2004     | 7,000                            | 425                                 | 4,000                          |
| NEONATAL EMERGENCY<br>TRANSPORT SERVICE                                | Westmead   | 1998  | 2003     | 6,483                            | 4,917                               | 1,566                          |
| NEPEAN HOSPITAL<br>EMERGENCY DEPARTMENT                                | Penrith    | 2002  | 2005     | 8,600                            | 1,600                               | 6,874                          |

| PROJECT DESCRIPTION                                     | LOCATION     | START | COMPLETE | ESTIMATED<br>TOTAL COST<br>\$000 | EST. EXPEND<br>TO 30-06-03<br>\$000 | ALLOCATION<br>2003-04<br>\$000 |
|---|--------------|-------|----------|----------------------------------|-------------------------------------|--------------------------------|
| DEPARTMENT OF HEAL                                      | TH (cont)    |       |          |                                  |                                     |                                |
| NEWCASTLE STRATEGY                                      | Newcastle    | 2001  | 2008     | 236,130                          | 18,896                              | 16,200                         |
| PATIENT ADMINISTRATION SYSTEM                           | Various      | 2001  | 2007     | 90,000                           | 33,491                              | 17,473                         |
| POINT OF CARE CLINICAL INFORMATION SYSTEM PILOT         | Various      | 2002  | 2005     | 14,800                           | 4,990                               | 4,900                          |
| PRINCE OF WALES HIGH<br>DEPENDENCY UNIT                 | Randwick     | 2002  | 2004     | 950                              | 550                                 | 400                            |
| PRINCE OF WALES PARKES<br>BLOCK                         | Randwick     | 2002  | 2005     | 7,000                            | 250                                 | 3,500                          |
| QUEANBEYAN AMBULANCE<br>STATION RELOCATION              | Queanbeyan   | 2000  | 2003     | 800                              | 156                                 | 644                            |
| ROYAL NORTH SHORE<br>HOSPITAL REDEVELOPMENT<br>STAGE 1  | St Leonards  | 1998  | 2004     | 55,392                           | 49,642                              | 5,750                          |
| ROYAL NORTH SHORE<br>HOSPITAL REDEVELOPMENT<br>STAGE 2  | St Leonards  | 2002  | 2010     | 407,400                          | 1,030                               | 4,470                          |
| RURAL HOSPITAL AND<br>HEALTH SERVICE PROGRAM<br>PHASE 1 | Various      | 2000  | 2004     | 74,372                           | 70,581                              | 3,791                          |
| RURAL INFORMATION<br>TECHNOLOGY<br>INFRASTRUCTURE       | Various      | 2001  | 2005     | 7,000                            | 4,377                               | 1,500                          |
| RYDE HEALTH SERVICES                                    | Ryde         | 1999  | 2004     | 5,530                            | 1,422                               | 4,108                          |
| SHELLHARBOUR HOSPITAL EMERGENCY DEPARTMENT              | Shellharbour | 2003  | 2004     | 5,000                            | 350                                 | 2,500                          |
| SPRINGWOOD HOSPITAL OPERATING THEATRE                   | Springwood   | 2002  | 2003     | 400                              | 200                                 | 200                            |
| ST GEORGE HOSPITAL<br>PROCEDURAL CENTRE                 | Kogarah      | 2000  | 2003     | 6,400                            | 5,129                               | 1,271                          |
| STATE ELECTRONIC HEALTH RECORD                          | Various      | 2001  | 2006     | 19,400                           | 7,462                               | 4,765                          |
| STATEWIDE PLANNING AND ASSET MAINTENANCE                | Various      | 1995  | 2008     | 51,053                           | 19,560                              | 2,170                          |
| SUSSEX INLET AMBULANCE STATION                          | Sussex Inlet | 2003  | 2004     | 810                              | 39                                  | 771                            |
| SUTHERLAND HOSPITAL REDEVELOPMENT                       | Caringbah    | 1997  | 2003     | 83,985                           | 80,934                              | 3,051                          |
| TOWABBA ABORIGINAL<br>MEDICAL SERVICE                   | Forster      | 2002  | 2003     | 600                              | 60                                  | 540                            |
| TWEED HEADS HOSPITAL<br>RENAL UNIT                      | Tweed Heads  | 2003  | 2004     | 1,050                            | 400                                 | 650                            |
| WAGGA WAGGA HOSPITAL<br>INTERIM WORKS                   | Wagga Wagga  | 2003  | 2004     | 500                              | 300                                 | 200                            |

| PROJECT DESCRIPTION  | LOCATION   | START | COMPLETE | ESTIMATED<br>TOTAL COST<br>\$000 | EST. EXPEND<br>TO 30-06-03<br>\$000 | ALLOCATION<br>2003-04<br>\$000 |  |
|--|------------|-------|----------|----------------------------------|-------------------------------------|--------------------------------|--|
| DEPARTMENT OF HEALTH (cont)                                |            |       |          |                                  |                                     |                                |  |
| WALGETT ABORIGINAL<br>MEDICAL CENTRE                       | Walgett    | 2003  | 2004     | 700                              | 50                                  | 650                            |  |
| WESTERN SYDNEY ENERGY<br>PERFORMANCE CONTRACT              | Westmead   | 2003  | 2004     | 6,671                            | 1,850                               | 4,821                          |  |
| WESTERN SYDNEY STRATEGY                                    | Parramatta | 2001  | 2008     | 178,500                          | 10,610                              | 12,625                         |  |
| WESTMEAD AMBULATORY PROCEDURAL CENTRE                      | Westmead   | 2000  | 2004     | 6,000                            | 3,824                               | 2,176                          |  |
| WESTMEAD HOSPITAL BREAST CENTRE                            | Westmead   | 1998  | 2003     | 3,821                            | 2,857                               | 964                            |  |
| YAMBA AMBULANCE STATION                                    | Yamba      | 2003  | 2004     | 900                              | 100                                 | 800                            |  |
| YOUNG HOSPITAL AND MERCY<br>HEALTH SERVICES<br>CO-LOCATION | Young      | 2002  | 2004     | 16,553                           | 3,400                               | 7,800                          |  |
| 00 200/men   |            |       |          |                                  |                                     | 323,640                        |  |
| TOTAL, MAJOR WORKS   |            |       |          |                                  | 334,740                             |                                |  |
| MINOR MISCELLANEOUS WORKS                                  |            |       |          |                                  | 121,960                             |                                |  |
| TOTAL, DEPARTMENT OF HEALTH                                |            |       |          |                                  | 456,700                             |                                |  |

# MINISTER FOR INFRASTRUCTURE AND PLANNING AND MINISTER FOR NATURAL RESOURCES

#### DEPARTMENT OF INFRASTRUCTURE, PLANNING AND NATURAL RESOURCES

| EW |  |  |
|----|--|--|
|    |  |  |
|    |  |  |

| INTELLIGENT PLANNING<br>FRAMEWORK                                   | Sydney     | 2003 | 2004 | 900    | _      | 900    |
|---|------------|------|------|--------|--------|--------|
|   |            |      |      |        | _      | 900    |
| WORK-IN-PROGRESS  |            |      |      |        |        |        |
| ACQUISITION OF COASTAL<br>LAND                                      | Various    | 1998 | 2007 | 24,667 | 13,667 | 3,500  |
| BRIDGE STREET BUILDING  | Sydney     | 1994 | 2008 | 15,241 | 11,089 | 1,200  |
| BUILDING WORKS  | Dubbo      | 2000 | 2005 | 8,281  | 327    | 2,000  |
| BURONGA SALT INTERCEPTION   | Buronga    | 2000 | 2005 | 2,804  | 733    | 1,331  |
| COMMUNITY ACCESS TO<br>NATURAL RESOURCE<br>INFORMATION SYSTEM       | Various    | 2000 | 2005 | 3,815  | 2,760  | 966    |
| ESTABLISH SUSTAINABLE<br>FARMING UNIT                               | Wellington | 2002 | 2004 | 760    | 630    | 130    |
| FLOOD WARNING PROGRAM   | Various    | 1994 | 2006 | 1,001  | 573    | 120    |
| GAUGING STATIONS FOR UNREGULATED FLOW                               | Various    | 2001 | 2005 | 2,000  | 692    | 500    |
| INFORMATION<br>INFRASTRUCTURE ASSET<br>MANAGEMENT PLAN              | Various    | 2001 | 2004 | 800    | 209    | 375    |
| WATER INFORMATION SYSTEM  | Various    | 2001 | 2004 | 4,950  | 2,907  | 1,360  |
|   |            |      |      |        | _      | 11,482 |
| TOTAL, MAJOR WORKS  |            |      |      |        |        | 12,382 |
| MINOR MISCELLANEOUS WORKS   |            |      |      |        |        | 5,714  |
| TOTAL, DEPARTMENT OF INFRASTRUCTURE, PLANNING AND NATURAL RESOURCES |            |      |      |        |        | 18,096 |

| PROJECT DESCRIPTION            | LOCATION | START | COMPLETE | ESTIMATED<br>TOTAL COST<br>\$000 | EST. EXPEND<br>TO 30-06-03<br>\$000 | ALLOCATION<br>2003-04<br>\$000 |
|--------------------------------|----------|-------|----------|----------------------------------|-------------------------------------|--------------------------------|
| DEPARTMENT OF LA               | ANDS     |       |          |                                  |                                     |                                |
| MAJOR WORKS                    |          |       |          |                                  |                                     |                                |
| WORK-IN-PROGRESS               |          |       |          |                                  |                                     |                                |
| LAND DIRECT - VIA THE INTERNET | Various  | 2002  | 2005     | 2,649                            | 597                                 | 1,000                          |
| INTERNET                       |          |       |          |                                  |                                     | 1,000                          |
| TOTAL, MAJOR WORKS             |          |       |          |                                  |                                     | 1,000                          |
| MINOR MISCELLANEOUS            | WORKS    |       |          |                                  |                                     | 250                            |
| TOTAL DEPARTMENT OF            | LANDS    |       |          |                                  |                                     | 1 250                          |

# ENVIRONMENTAL PLANNING AND ASSESSMENT ACT (INCORPORATING SYDNEY REGION DEVELOPMENT FUND AND LAND DEVELOPMENT CONTRIBUTION FUND)

|  | RKS |
|--|-----|
|  |     |

WORK-IN-PROGRESS

| GENERAL LAND ACQUISITIONS  | Various          | 2000   | 2007    | 196,804 | 76,804 | 35,000 |
|--|------------------|--------|---------|---------|--------|--------|
|  |                  |        |         |         | _      | 35,000 |
| TOTAL, MAJOR WORKS   |                  |        |         |         | _      | 35,000 |
| TOTAL, ENVIRONMENTAL PL<br>(INCORPORATING S'<br>AND LAND DEVELOR | YDNEY REGION DEV | /ELOPN | IENT FU | IND     | _      | 35,000 |

#### LAND AND PROPERTY INFORMATION NEW SOUTH WALES

#### **MAJOR WORKS**

#### WORK-IN-PROGRESS

| BUILDING IMPROVEMENTS  | Sydney   | 1998 | 2005 | 7,924 | 6,354 | 1,300 |
|--|----------|------|------|-------|-------|-------|
| COMMON LAND CADASTRE   | Bathurst | 2002 | 2004 | 2,000 | 1,000 | 1,000 |
| ESTABLISHMENT OF LAND<br>AND PROPERTY INFORMATION<br>CALL CENTRE | Sydney   | 2003 | 2004 | 550   | 70    | 480   |
| GEO-CODED URBAN AND RURAL ADDRESS SYSTEM                         | Sydney   | 2003 | 2004 | 500   | 50    | 450   |
| INTEGRATED PROPERTY WAREHOUSE                                    | Sydney   | 2000 | 2004 | 9,398 | 8,648 | 750   |

| PROJECT DESCRIPTION                                       | LOCATION   | START | COMPLETE | ESTIMATED<br>TOTAL COST<br>\$000 | EST. EXPEND<br>TO 30-06-03<br>\$000 | ALLOCATION<br>2003-04<br>\$000 |  |  |  |
|---|--|-------|----------|----------------------------------|-------------------------------------|--------------------------------|--|--|--|
| LAND AND PROPERTY   | LAND AND PROPERTY INFORMATION NEW SOUTH WALES (cont) |       |          |                                  |                                     |                                |  |  |  |
| SPATIAL MAINTENANCE AND<br>DELIVERY SYSTEM<br>REPLACEMENT | Bathurst   | 2003  | 2005     | 4,790                            | 2,500                               | 2,025                          |  |  |  |
| UPGRADE ELECTRONIC DATA PROCESSING EQUIPMENT              | Various  | 1998  | 2007     | 35,437                           | 12,393                              | 3,130                          |  |  |  |
| TROOLOGING EQUI MENT                                      |  |       |          |                                  |                                     | 9,135                          |  |  |  |
| TOTAL, MAJOR WORKS  |  |       |          |                                  |                                     | 9,135                          |  |  |  |
| MINOR MISCELLANEOUS WO                                    | RKS  |       |          |                                  |                                     | 2,765                          |  |  |  |
| TOTAL, LAND AND PROPERT                                   | Y INFORMATION NE                                     | w sou | JTH WAL  | ES                               |                                     | 11,900                         |  |  |  |
|   |  |       |          |                                  |                                     |                                |  |  |  |
| The following agencies have a M                           | ninor Works Program                                  | only. |          |                                  |                                     |                                |  |  |  |
| HERITAGE OFFICE   |  |       |          |                                  |                                     | 19                             |  |  |  |
| HONEYSUCKLE DEVELOPMENT CORPORATION                       |  |       |          |                                  |                                     | 240                            |  |  |  |

### **MINISTER FOR JUSTICE**

#### **DEPARTMENT OF CORRECTIVE SERVICES**

| NEW WORKS   |             |      |      |        |        |        |
|---|-------------|------|------|--------|--------|--------|
| COMMUNITY OFFENDER<br>SERVICES PROGRAM<br>ACCOMMODATION | Various     | 2003 | 2007 | 12,000 |        | 1,000  |
| HEAD OFFICE CORPORATE<br>SUPPORT RELOCATION             | Goulburn    | 2003 | 2006 | 17,700 |        | 627    |
| INFORMATION MANAGEMENT<br>SYSTEM (TRIM)                 | Various     | 2003 | 2005 | 1,800  |        | 1,340  |
| MID NORTH COAST REMAND<br>EXTENSION (150 BED)           | Kempsey     | 2003 | 2005 | 25,000 |        | 16,135 |
| MID NORTH COAST SECOND<br>CHANCE PROGRAM                | Unknown     | 2003 | 2006 | 9,000  |        | 530    |
| MULAWA STAGED<br>REDEVELOPMENT                          | Silverwater | 2003 | 2007 | 48,000 |        | 3,000  |
| PARKLEA REMAND EXTENSION<br>STAGE 2 (200 BED)           | Parklea     | 2003 | 2007 | 30,000 |        | 19     |
| PARRAMATTA COMMUNITY OFFENDER SERVICES                  | Parramatta  | 2003 | 2005 | 1,500  |        | 1,000  |
| ACCOMMODATION   |             |      |      |        | •      | 23,651 |
| WORK-IN-PROGRESS  |             |      |      |        | •      |        |
| PARKLEA CORRECTIONAL<br>CENTRE EXTENSION (200 BED)      | Parklea     | 1999 | 2005 | 40,205 | 36,487 | 2,170  |
| BREWARRINA - DEMOUNTABLE<br>ACCOMMODATION (30 BED)      | Brewarrina  | 2002 | 2004 | 600    | 376    | 224    |
| CESSNOCK - DEMOUNTABLE<br>ACCOMMODATION (30 BED)        | Cessnock    | 2003 | 2006 | 800    | 1      | 1      |
| DILLWYNIA CORRECTIONAL<br>CENTRE (200 BED)              | Richmond    | 1999 | 2003 | 53,566 | 50,959 | 2,607  |
| ELECTRONIC CASE<br>MANAGEMENT                           | Various     | 2002 | 2005 | 8,450  | 3,000  | 2,500  |
| GOULBURN REDEVELOPMENT -<br>STAGE 2                     | Goulburn    | 1998 | 2004 | 47,481 | 44,854 | 2,627  |
| INMATE ESCORT VEHICLES                                  | Sydney      | 2002 | 2005 | 1,100  | 300    | 500    |
| INTEGRATED MANAGEMENT<br>SYSTEM UPGRADE                 | Sydney      | 2002 | 2005 | 3,930  | 500    | 2,281  |
| JUNEE CORRECTIONAL<br>CENTRE UPGRADE                    | Junee       | 2002 | 2005 | 5,000  | 50     | 2,000  |
| LONG BAY HOSPITAL<br>REDEVELOPMENT                      | Malabar     | 2002 | 2006 | 50,500 | 600    | 7,900  |
|   |             |      |      |        |        |        |

| PROJECT DESCRIPTION                                   | LOCATION         | START | COMPLETE | ESTIMATED<br>TOTAL COST<br>\$000 | EST. EXPEND<br>TO 30-06-03<br>\$000 | ALLOCATION<br>2003-04<br>\$000 |
|---|------------------|-------|----------|----------------------------------|-------------------------------------|--------------------------------|
| DEPARTMENT OF CORE                                    | RECTIVE SERVIC   | CES ( | cont)    |                                  |                                     |                                |
| LONG BAY STAGED<br>REDEVELOPMENT                      | Malabar          | 1997  | 2006     | 43,729                           | 31,285                              | 2,999                          |
| MENTAL HEALTH ASSESSMENT UNITS                        | Silverwater      | 2001  | 2005     | 24,000                           | 3,943                               | 10,000                         |
| MID NORTH COAST<br>CORRECTIONAL CENTRE<br>(350 BED)   | Kempsey          | 1999  | 2004     | 81,600                           | 63,284                              | 18,316                         |
| OBERON - DEMOUNTABLE<br>ACCOMMODATION (20 BED)        | Oberon           | 2002  | 2004     | 600                              | 25                                  | 575                            |
| PARKLEA CORRECTIONAL<br>CENTRE EXTENSION<br>(100 BED) | Parklea          | 2002  | 2007     | 2,000                            | 495                                 | 700                            |
| SILVERWATER CORRECTIONAL<br>CENTRE - REMAND UPGRADE   | Silverwater      | 2002  | 2007     | 5,000                            | 441                                 | 500                            |
| WESTERN REGION<br>CORRECTIONAL CENTRE<br>(500 BED)    | Wellington       | 2001  | 2006     | 115,000                          | 1,815                               | 20,000                         |
| (300 BED)   |                  |       |          |                                  |                                     | 75,900                         |
| TOTAL, MAJOR WORKS                                    |                  |       |          |                                  |                                     | 99,551                         |
| MINOR MISCELLANEOUS WO                                | RKS              |       |          |                                  |                                     | 10,000                         |
| TOTAL, DEPARTMENT OF CO                               | RRECTIVE SERVICE | S     |          |                                  |                                     | 109,551                        |

# MINISTER FOR JUVENILE JUSTICE AND MINISTER FOR WESTERN SYDNEY

#### **DEPARTMENT OF JUVENILE JUSTICE**

| NEW | MIC | DVC |
|-----|-----|-----|

| NEW WORKS   |              |      |      |        |       |        |  |
|---|--------------|------|------|--------|-------|--------|--|
| CLIENT INFORMATION AND DATABASE SYSTEMS   | Haymarket    | 2003 | 2005 | 3,284  |       | 1,661  |  |
| INTEGRATED MANAGEMENT<br>SYSTEMS (MIMS) UPGRADE   | Haymarket    | 2003 | 2005 | 2,815  |       | 1,964  |  |
| JUVENILE JUSTICE COMMUNITY<br>SERVICES OFFICE   | Newcastle    | 2003 | 2004 | 1,100  |       | 1,100  |  |
| JUVENILE TRANSPORT<br>SERVICES  | Various      | 2003 | 2005 | 838    | _     | 5,368  |  |
| WORK-IN-PROGRESS  |              |      |      |        | -     |        |  |
| COBHAM JUVENILE JUSTICE<br>CENTRE - RE-DEVELOPMENT<br>STAGE TWO                           | St Marys     | 2001 | 2005 | 15,344 | 1,805 | 9,379  |  |
| CONSTRUCTION OF YOUNG<br>WOMEN'S FACILITY TO<br>REPLACE YASMAR JUVENILE<br>JUSTICE CENTRE | Lidcombe     | 2001 | 2006 | 24,987 | 2,254 | 14,264 |  |
| INFORMATION TECHNOLOGY INFRASTRUCTURE RENEWAL   | Haymarket    | 2002 | 2004 | 2,416  | 1,208 | 1,208  |  |
| REIBY JUVENILE JUSTICE<br>CENTRE - RE-DEVELOPMENT   | Campbelltown | 2001 | 2005 | 23,579 | 1,901 | 10,853 |  |
| OLIVINE NE DEVELOT MENT   |              |      |      |        | _     | 35,704 |  |
| TOTAL, MAJOR WORKS  |              |      |      |        |       | 41,072 |  |
| MINOR MISCELLANEOUS WO  | RKS          |      |      |        |       | 4,341  |  |
| TOTAL, DEPARTMENT OF JUVENILE JUSTICE   |              |      |      |        |       |        |  |

 PROJECT DESCRIPTION
 LOCATION
 START
 COMPLETE
 ESTIMATED TOTAL COST
 EST. EXPEND TO 30-06-03
 ALLOCATION 2003-04

 8000
 \$000
 \$000
 \$000
 \$000

### **MINISTER FOR MINERAL RESOURCES**

#### **DEPARTMENT OF MINERAL RESOURCES**

#### **MAJOR WORKS**

**NEW WORKS** 

| MAITLAND RELOCATION PROJECT         | Maitland      | 2003 | 2005 | 17,878 |     | 7,095  |
|-------------------------------------|---------------|------|------|--------|-----|--------|
| FROJECT                             |               |      |      |        |     | 7,095  |
| WORK-IN-PROGRESS                    |               |      |      |        | _   |        |
| EXPLORATION N.S.W.                  | St Leonards   | 2000 | 2007 | 1,275  | 75  | 300    |
| PROCESS AND SYSTEM IMPROVEMENT PLAN | St Leonards   | 2002 | 2004 | 6,512  | 830 | 5,682  |
| INI ROVEMENT LAN                    |               |      |      |        |     | 5,982  |
| TOTAL, MAJOR WORKS                  |               |      |      |        |     | 13,077 |
| MINOR MISCELLANEOUS W               | ORKS          |      |      |        |     | 568    |
| TOTAL, DEPARTMENT OF M              | INERAL RESOUR | CES  |      |        | _   | 13,645 |
|                                     |               |      |      |        | _   |        |

The following agencies have a Minor Works Program only.

#### **COAL COMPENSATION BOARD**

100

| PROJECT DESCRIPTION  | LOCATION    | START | COMPLETE | ESTIMATED<br>TOTAL COST<br>\$000 | EST. EXPEND<br>TO 30-06-03<br>\$000 | ALLOCATION<br>2003-04<br>\$000 |
|--|-------------|-------|----------|----------------------------------|-------------------------------------|--------------------------------|
| MINISTER FOR POLI  | ICE         |       |          |                                  |                                     |                                |
| MINISTRY FOR POLICE  |             |       |          |                                  |                                     |                                |
| MAJOR WORKS  |             |       |          |                                  |                                     |                                |
| WORK-IN-PROGRESS   |             |       |          |                                  |                                     |                                |
| MINISTRY FOR POLICE FITOUTS                                    | Sydney      | 2002  | 2004     | 1,250                            | 1,000                               | 250                            |
| 1110010  |             |       |          |                                  |                                     | 250                            |
| TOTAL, MAJOR WORKS   |             |       |          |                                  |                                     | 250                            |
| MINOR MISCELLANEOUS WO   | RKS         |       |          |                                  |                                     | 29                             |
| TOTAL, MINISTRY FOR POLIC                                      | E           |       |          |                                  |                                     | 279                            |
| NSW POLICE   |             |       |          |                                  |                                     |                                |
| MAJOR WORKS  |             |       |          |                                  |                                     |                                |
| NEW WORKS  |             |       |          |                                  |                                     |                                |
| ADDITIONAL BICYCLES  | Various     | 2003  | 2005     | 420                              |                                     | 210                            |
| ADDITIONAL IN-CAR VIDEO UNITS                                  | Various     | 2003  | 2005     | 8,598                            |                                     | 960                            |
| ARMIDALE POLICE STATION  | Armidale    | 2003  | 2005     | 4,762                            |                                     | 2,000                          |
| INTEGRATED BUSINESS<br>INFORMATION SOLUTION<br>(IBIZ)          | Parramatta  | 2003  | 2005     | 6,709                            |                                     | 4,209                          |
| LIVESCAN FINGERPRINT<br>EQUIPMENT                              | Various     | 2003  | 2005     | 1,728                            |                                     | 864                            |
| NEW FORENSIC RESEARCH AND INVESTIGATIVE SCIENCE CENTRE (FRISC) | Surry Hills | 2003  | 2004     | 3,600                            |                                     | 3,600                          |
| POLICE ASSISTANCE LINE<br>(PAL) - RELOCATION                   | Lithgow     | 2003  | 2004     | 750                              |                                     | 750                            |
| POLICE MOTOR VEHICLE FLEET ENHANCEMENTS                        | Various     | 2003  | 2006     | 3,300                            |                                     | 1,300                          |
| REDFERN POLICE STATION   | Redfern     | 2003  | 2005     | 3,000                            |                                     | 2,000                          |
| ST MARY'S POLICE STATION                                       | St Marys    | 2003  | 2006     | 10,000                           |                                     | 2,500                          |
| UPGRADE OF EDUCATIONAL FACILITIES                              | Various     | 2003  | 2006     | 6,157                            |                                     | 2,985                          |

21,378

| PROJECT DESCRIPTION                                   | LOCATION         | START | COMPLETE | ESTIMATED<br>TOTAL COST<br>\$000 | EST. EXPEND<br>TO 30-06-03<br>\$000 | ALLOCATION<br>2003-04<br>\$000 |
|---|------------------|-------|----------|----------------------------------|-------------------------------------|--------------------------------|
| NSW POLICE (cont)                                     |                  |       |          |                                  |                                     |                                |
| WORK-IN-PROGRESS                                      |                  |       |          |                                  |                                     |                                |
| CABRAMATTA POLICE STATION                             | Cabramatta       | 2001  | 2004     | 13,854                           | 10,415                              | 3,439                          |
| CHATSWOOD POLICE STATION                              | Chatswood        | 2003  | 2005     | 8,300                            | 750                                 | 2,250                          |
| COUNTER-TERRORISM<br>EQUIPMENT                        | Various          | 2003  | 2004     | 9,100                            | 5,246                               | 3,854                          |
| ENFORCEMENT NOTICES (E-NOTICES) DATABASE              | Surry Hills      | 2001  | 2004     | 4,713                            | 2,158                               | 2,555                          |
| GRIFFITH POLICE STATION                               | Griffith         | 2002  | 2004     | 1,500                            | 70                                  | 1,430                          |
| MUSWELLBROOK POLICE<br>STATION                        | Muswellbrook     | 2002  | 2004     | 1,000                            | 50                                  | 950                            |
| PHOTOTRAC   | Surry Hills      | 2002  | 2004     | 4,966                            | 2,268                               | 2,698                          |
| RADIO COMMUNICATIONS -<br>COUNTRY WORKS               | Various          | 2001  | 2004     | 20,523                           | 11,719                              | 8,804                          |
| RELOCATION OF POLICE<br>HEADQUARTERS TO<br>PARRAMATTA | Various          | 2002  | 2004     | 207,657                          | 19,309                              | 188,348                        |
| SYDNEY POLICE CENTRE -<br>CARPARKING                  | Surry Hills      | 2001  | 2004     | 1,000                            | 500                                 | 500                            |
| SYDNEY WATER POLICE -<br>RELOCATION                   | Balmain          | 1997  | 2004     | 5,450                            | 2,686                               | 2,764                          |
| THIRROUL POLICE STATION                               | Thirroul         | 2002  | 2004     | 1,000                            | 50                                  | 950                            |
|   |                  |       |          |                                  |                                     | 218,542                        |
| TOTAL, MAJOR WORKS                                    |                  |       |          |                                  |                                     | 239,920                        |
| MINOR MISCELLANEOUS WO                                | RKS              |       |          |                                  |                                     | 17,000                         |
| TOTAL, NSW POLICE                                     |                  |       |          |                                  |                                     | 256,920                        |
| NEW SOUTH WALES CR                                    | RIME COMMISSION  | ON    |          |                                  |                                     |                                |
| MAJOR WORKS   |                  |       |          |                                  |                                     |                                |
| NEW WORKS   |                  |       |          |                                  |                                     |                                |
| NETWORK TECHNOLOGY<br>UPGRADE                         | Sydney           | 2003  | 2007     | 1,775                            |                                     | 500                            |
| VIDEO SURVEILLANCE<br>EQUIPMENT                       | Sydney           | 2003  | 2007     | 1,350                            |                                     | 1,050                          |
| WORK-IN-PROGRESS                                      |                  |       |          |                                  |                                     | 1,550                          |
| TECHNICAL SUPPORT<br>EQUIPMENT                        | Sydney           | 1997  | 2007     | 10,340                           | 7,290                               | 767                            |
| TOTAL MA 107 W27 W2                                   |                  |       |          |                                  |                                     | 767                            |
| TOTAL, MAJOR WORKS                                    |                  |       |          |                                  |                                     | 2,317                          |
| MINOR MISCELLANEOUS WO                                | RKS              |       |          |                                  |                                     | 250                            |
| TOTAL, NEW SOUTH WALES                                | CRIME COMMISSION | I     |          |                                  |                                     | 2,567                          |

| PROJECT DESCRIPTION   | LOCATION  | START | COMPLETE | TOTAL COST<br>\$000 | TO 30-06-03<br>\$000 | 2003-04<br>\$000 |
|---|-----------|-------|----------|---------------------|----------------------|------------------|
| POLICE INTEGRITY COM  | MMISSION  |       |          |                     |                      |                  |
| MAJOR WORKS   |           |       |          |                     |                      |                  |
| NEW WORKS   |           |       |          |                     |                      |                  |
| POLICE COMPLAINTS CASE<br>MANAGEMENT SYSTEM – WIDE<br>AREA NETWORK MANAGEMENT | Sydney    | 2003  | 2004     | 350                 |                      | 350              |
| / ICE/ CHE TWO CONTROL MENT   |           |       |          |                     |                      | 350              |
| TOTAL, MAJOR WORKS  |           |       |          |                     | •                    | 350              |
| MINOR MISCELLANEOUS WO  | RKS       |       |          |                     |                      | 700              |
| TOTAL, POLICE INTEGRITY C   | OMMISSION |       |          |                     | •                    | 1,050            |
|   |           |       |          |                     | •                    |                  |

#### MINISTER FOR ROADS AND MINISTER FOR HOUSING

#### **ABORIGINAL HOUSING OFFICE**

#### **MAJOR WORKS**

**NEW WORKS** 

| ADDITIONAL HOUSING               | Various | 2003 | 2004 | 3,088  |        | 3,088 |
|----------------------------------|---------|------|------|--------|--------|-------|
|                                  |         |      |      |        |        | 3,088 |
| WORK-IN-PROGRESS                 |         |      |      |        |        |       |
| ADDITIONAL HOUSING               | Various | 2001 | 2004 | 15,696 | 10,492 | 5,204 |
|                                  |         |      |      |        |        | 5,204 |
| TOTAL, MAJOR WORKS               |         |      |      |        |        | 8,292 |
| MINOR MISCELLANEOUS WORKS        |         |      |      |        |        | 1,493 |
| TOTAL, ABORIGINAL HOUSING OFFICE |         |      |      |        | 9,785  |       |

#### **ROADS AND TRAFFIC AUTHORITY**

Start dates are not shown since each project is an amalgam of individual works. Further, completion dates are not available (NA) at this stage for some projects in the planning phase. Where indicated, planning refers to the 2003-04 expenditure allocation.

#### **MAJOR WORKS**

#### SYDNEY MAJOR ROUTES DEVELOPMENT

#### METROAD 2 - SYDNEY TO WINDSOR

| LANE COVE TUNNEL AND<br>ASSOCIATED ROAD<br>IMPROVEMENTS (PROPOSED<br>PRIVATE SECTOR FUNDING)                                       | Lane Cove      | 2007 | 815,000 | 20,000* | 26,000* |
|--|----------------|------|---------|---------|---------|
| WINDSOR ROAD, ROXBOROUGH<br>PARK ROAD TO SHOWGROUND<br>ROAD, STAGE 1, WIDENING<br>SHOWGROUND ROAD<br>TO NORWEST BOULEVARDE         | Baulkham Hills | 2003 | 12,000  | 7,600   | 4,400   |
| WINDSOR ROAD,<br>ROXBOROUGH PARK ROAD<br>TO SHOWGROUND ROAD,<br>STAGE 2, WIDENING NORWEST<br>BOULEVARDE TO ROXBOROUGH<br>PARK ROAD | Baulkham Hills | 2004 | 30,000  | 400     | 16,100  |
| WINDSOR ROAD, ACRES ROAD<br>TO OLD WINDSOR ROAD,<br>WIDENING   | Kellyville     | 2006 | 31,000  | 1,500   | 500     |
| WINDSOR ROAD, MERRIVILLE<br>ROAD TO SCHOFIELDS ROAD,<br>WIDENING   | Kellyville     | 2003 | 10,000  | 8,500   | 1,500   |

<sup>\*</sup> Expenditure to 30-06-03 and 2003-04 allocation do not include any private sector expenditure.

| PROJECT DESCRIPTION  | LOCATION        | START | COMPLETE | ESTIMATED<br>TOTAL COST<br>\$000 | EST. EXPEND<br>TO 30-06-03<br>\$000 | ALLOCATION<br>2003-04<br>\$000 |
|--|-----------------|-------|----------|----------------------------------|-------------------------------------|--------------------------------|
| ROADS AND TRAFFIC A  | UTHORITY (con   | t)    |          |                                  |                                     |                                |
| WINDSOR ROAD, SCHOFIELDS<br>ROAD TO MILE END ROAD,<br>WIDENING   | Kellyville      |       | 2003     | 16,000                           | 7,000                               | 9,000                          |
| WINDSOR ROAD, MILE END<br>ROAD TO BOUNDARY ROAD,<br>WIDENING   | Kellyville      |       | 2006     | 65,000                           | 6,300                               | 4,000                          |
| WINDSOR ROAD, BOUNDARY<br>ROAD TO HENRY ROAD,<br>WIDENING  | Vineyard        |       | 2005     | 54,000                           | 4,300                               | 9,500                          |
| WINDSOR ROAD, SOUTH<br>CREEK CROSSING<br>(HAWKESBURY NEPEAN<br>FLOODPLAIN MANAGEMENT<br>STRATEGY)        | Vineyard        |       | 2006     | 64,000                           | 1,600                               | 8,000                          |
| METROAD 4 - SYDNEY TO LAPSTO   | <u>ONE</u>      |       |          |                                  |                                     |                                |
| WESTERN DISTRIBUTOR<br>WIDENING, KENT STREET TO<br>SOUTH OF KING STREET                                  | Sydney          |       | 2003     | 18,900                           | 16,100                              | 2,800                          |
| M4 EAST FEASIBILITY STUDY  | Haberfield      |       | NA       | NA                               | 1,000                               | 1,500                          |
| METROAD 5 - MASCOT TO MENANGLE   |                 |       |          |                                  |                                     |                                |
| M5 EAST, MASCOT TO BEVERLY<br>HILLS (FINALISATION OF<br>ACQUISITIONS)                                    | Arncliffe       |       | 2004     | 794,000                          | 778,000                             | 4,500                          |
| F5 SOUTH-FACING RAMPS,<br>INGLEBURN (LOCAL GOVERNMEN<br>AND FEDERAL FUNDING)                             | Ingleburn<br>IT |       | 2005     | 7,000                            |                                     | 1,000                          |
| WESTERN SYDNEY ORBITAL   |                 |       |          |                                  |                                     |                                |
| WESTERN CITY ORBITAL<br>FROM CAMDEN VALLEY WAY<br>TO THE M2 (FEDERAL AND<br>PRIVATE SECTOR FUNDING)      | Leppington      |       | 2006     | 1,500,000                        | 192,300*                            | 62,060*                        |
| TRANSITWAYS  |                 |       |          |                                  |                                     |                                |
| LIVERPOOL TO PARRAMATTA  |                 |       | 2003     | 315,000                          | 275,000                             | 40,000                         |
| NORTH WEST TRANSITWAY<br>NETWORK (STAGE 1)   |                 |       | 2006     | 482,000                          | 30,600                              | 82,000                         |
| OTHER TRANSITWAYS<br>(PLANNING)  |                 |       | NA       | NA                               | 9,000                               | 10,495                         |
| GREAT WESTERN HIGHWAY (BLU   | E MOUNTAINS)    |       |          |                                  |                                     |                                |
| LINDEN BENDS STAGE 4,<br>TOLLGATE DRIVE (EAST) TO<br>HEPBURN ROAD, WIDEN TO<br>4 LANES (FEDERAL FUNDING) | Linden          |       | 2003     | 14,000                           | 13,000                              | 1,000                          |
| WOODFORD TO HAZELBROOK<br>WIDENING TO 4 LANES  | Woodford        |       | NA       | 63,000                           | 1,200                               | 4,000                          |

<sup>\*</sup> Expenditure to 30-06-03 and 2003-04 allocation do not include any private sector expenditure.

| PROJECT DESCRIPTION   | LOCATION        | START | COMPLETE | ESTIMATED<br>TOTAL COST<br>\$000 | EST. EXPEND<br>TO 30-06-03<br>\$000 | ALLOCATION<br>2003-04<br>\$000 |  |
|---|-----------------|-------|----------|----------------------------------|-------------------------------------|--------------------------------|--|
| ROADS AND TRAFFIC AUTHORITY (cont)  |                 |       |          |                                  |                                     |                                |  |
| LAWSON SECTION 1,<br>FERGUSON AVE TO<br>HONOUR AVE WIDENING<br>TO 4 LANES   | Lawson          |       | 2005     | 41,000                           | 1,900                               | 3,000                          |  |
| LAWSON SECTION 2,<br>HONOUR AVE TO RIDGE<br>STREET WIDENING<br>TO 4 LANES (PLANNING)  | Lawson          |       | 2006     | 30,000                           | 2,900                               | 3,000                          |  |
| WENTWORTH FALLS WEST,<br>FALLS ROAD TO WEST STREET,<br>WIDENING TO 4 LANES<br>(STATE AND FEDERAL FUNDING)   | Wentworth Falls |       | 2004     | 13,000                           | 1,400                               | 4,000                          |  |
| LEURA, MOUNT HAY ROAD<br>TO BOWLING GREEN AVE,<br>WIDENING TO 4 LANES   | Katoomba        |       | 2006     | 82,000                           | 11,800                              | 18,000                         |  |
| SHELL CORNER, MORT ST TO<br>NELLIES GLEN ROAD KATOOMBA<br>WIDENING TO 4 LANES<br>(FEDERAL FUNDING)  | Katoomba        |       | 2003     | 36,700                           | 27,700                              | 9,000                          |  |
| MEDLOW BATH, BELLEVUE<br>CRESCENT TO COX AVE,<br>WIDENING TO 4 LANES AND<br>NEW RAILWAY OVERPASS<br>(FEDERAL FUNDING)                             | Medlow Bath     |       | 2003     | 17,800                           | 14,800                              | 3,000                          |  |
| OTHER SYDNEY ROADS  |                 |       |          |                                  |                                     |                                |  |
| BOTANY TO CITY VIA SOUTHERN   | <u>ARTERIAL</u> |       |          |                                  |                                     |                                |  |
| SOUTHERN ARTERIAL AND<br>GREEN SQUARE   | Green Square    |       | 2005     | 10,000                           | 500                                 | 4,500                          |  |
| SUTHERLAND TO BANKSTOWN RO  | <u>DUTE</u>     |       |          |                                  |                                     |                                |  |
| BANGOR BYPASS, NEW ROAD<br>BETWEEN OLD ILLAWARRA<br>ROAD & AKUNA AVE, MENAI   | Bangor          |       | 2004     | 75,000                           | 21,500                              | 35,000                         |  |
| BANGOR BYPASS, NEW ROAD<br>BETWEEN ALFORDS POINT<br>ROAD AND NEW ILLAWARRA<br>ROAD (PRE-CONSTRUCTION)   | Menai           |       | NA       | 40,000                           | 500                                 | 2,000                          |  |
| LIVERPOOL TO SMITHFIELD ROUT  | <u>'E</u>       |       |          |                                  |                                     |                                |  |
| COWPASTURE ROAD, NORTH<br>LIVERPOOL ROAD TO ELIZABETH<br>DRIVE AND ELIZABETH<br>DRIVE, COWPASTURE ROAD<br>TO WINDSOR ROAD, WIDENING<br>TO 4 LANES | Cecil Park      |       | 2003     | 32,000                           | 23,000                              | 6,500                          |  |
| SYDNEY TO PALM BEACH ROUTE  |                 |       |          |                                  |                                     |                                |  |
| SPIT BRIDGE AND APPROACHES, WIDENING  | Mosman          |       | 2006     | 35,000                           | 1,000                               | 2,000                          |  |
| HOXTON PARK ROAD  |                 |       |          |                                  |                                     |                                |  |
| HOXTON PARK ROAD,<br>BRICKMAKERS CREEK<br>TO HILL ROAD, WIDEN TO 6<br>LANES INCLUDING<br>TRANSITWAY LANES   | Hoxton Park     |       | 2004     | 30,000                           | 10,000                              | 18,000                         |  |

| PROJECT DESCRIPTION   | LOCATION                 | START   | COMPLETE   | ESTIMATED<br>TOTAL COST<br>\$000 | EST. EXPEND<br>TO 30-06-03<br>\$000 | ALLOCATION<br>2003-04<br>\$000 |
|---|--------------------------|---------|------------|----------------------------------|-------------------------------------|--------------------------------|
| ROADS AND TRAFFIC A   | UTHORITY (con            | t)      |            |                                  |                                     |                                |
| THE HORSLEY DRIVE   |                          |         |            |                                  |                                     |                                |
| THE HORSLEY DRIVE,<br>MIMOSA ROAD TO LILY STREET,<br>WIDENING   | Bossley Park             |         | 2004       | 17,000                           | 6,000                               | 10,300                         |
| THE HORSLEY DRIVE,<br>LANDON STREET<br>TO FAIRFIELD STREET,<br>WIDENING   | Fairfield                |         | 2004       | 8,000                            | 1,600                               | 6,400                          |
| SUNNYHOLT ROAD  |                          |         |            |                                  |                                     |                                |
| SUNNYHOLT ROAD,<br>JAMES COOK DRIVE<br>TO QUAKERS HILL PARKWAY,<br>WIDENING (STATE AND<br>PRIVATE SECTOR FUNDING) | Glenwood                 |         | 2006       | 30,000                           | 2,200                               | 8,600                          |
| OTHER STATE ROADS IN SYDNEY   | ,<br>-                   |         |            |                                  |                                     |                                |
| BEXLEY TO TURRELLA<br>CYCLEWAY  | Turrella                 |         | 2004       | 6,000                            | 100                                 | 5,000                          |
| CROSS CITY TUNNEL<br>& ASSOCIATED WORKS<br>(PRIVATE SECTOR FUNDING)   | Sydney                   |         | 2005       | 680,000                          | 51,400*                             | 22,000*                        |
| SYDNEY-NEWCASTLE FREEWAY  |                          |         |            |                                  |                                     |                                |
| HAWKESBURY RIVER TO<br>CALGA, WIDENING<br>TO 6 LANES,<br>(FEDERAL FUNDING)  | Mt White                 |         | 2004       | 81,700                           | 23,000                              | 43,000                         |
| NEWCASTLE ROAD IMPROVEMEN   | IT                       |         |            |                                  |                                     |                                |
| NEWCASTLE INNER CITY BYPASS   |                          |         |            |                                  |                                     |                                |
| SHORTLAND TO SANDGATE (PLANNING)  | Sandgate                 |         | NA         | NA                               | 900                                 | 500                            |
| MORISSET - WALLSEND ROAD  |                          |         |            |                                  |                                     |                                |
| MR217 DUPLICATION FROM<br>BOORAGUL ROUNDABOUT TO<br>SPEERS POINT ROUNDABOUT                                       | Teralba                  |         | 2006       | 27,000                           | 2,500                               | 4,800                          |
| OTHER ROADS IN NEWCASTLE AF   | REA                      |         |            |                                  |                                     |                                |
| VINCENT STREET UPGRADE,<br>CESSNOCK   | Cessnock                 |         | 2004       | 10,000                           | 5,300                               | 4,700                          |
| ANDERSON DRIVE TO<br>THORNTON ROAD LINK<br>ROAD, BERESFIELD   | Beresfield               |         | 2003       | 7,000                            | 5,300                               | 600                            |
| NELSON BAY ROAD<br>RECONSTRUCTION FROM<br>BOBS FARM TO PORT<br>STEPHENS DRIVE, STAGE 1                            | Salt Ash                 |         | 2004       | 9,000                            | 4,200                               | 2,500                          |
| NELSON BAY ROAD<br>TOURLE STREET BRIDGE<br>OVER HUNTER RIVER<br>SOUTH ARM, DUPLICATION<br>(PLANNING)              | Mayfield                 |         | NA         | 45,000                           | 800                                 | 500                            |
| <ul> <li>State expenditure derived from pri</li> </ul>  | ivate sector Expenditure | to 30-0 | 6-03 and 2 | 003-04 alloca                    | ation do not in                     | clude any                      |

<sup>\*</sup> State expenditure derived from private sector. Expenditure to 30-06-03 and 2003-04 allocation do not include any private sector expenditure.

| PROJECT DESCRIPTION   | LOCATION           | START | COMPLETE | ESTIMATED<br>TOTAL COST<br>\$000 | EST. EXPEND<br>TO 30-06-03<br>\$000 | ALLOCATION<br>2003-04<br>\$000 |
|---|--------------------|-------|----------|----------------------------------|-------------------------------------|--------------------------------|
| ROADS AND TRAFFIC   | AUTHORITY (co      | nt)   |          |                                  |                                     |                                |
| CENTRAL COAST ROAD IMPROV   | /EMENT             |       |          |                                  |                                     |                                |
| PACIFIC HIGHWAY   |                    |       |          |                                  |                                     |                                |
| TUGGERAH STRAIGHT<br>DUAL CARRIAGEWAYS<br>(PLANNING)                          | Wyong              |       | NA       | NA                               | 1,000                               | 1,000                          |
| KARIONG TO DOYLASON<br>ROUTE DEVELOPMENT                                      | Wyong              |       | NA       | 18,000                           | 900                                 | 3,500                          |
| OTHER ROADS IN CENTRAL COA  | <u>AST</u>         |       |          |                                  |                                     |                                |
| THE ENTRANCE ROAD,<br>INTERSECTION UPGRADE<br>AT AVOCA DRIVE                  | Erina              |       | 2004     | 4,800                            | 500                                 | 4,300                          |
| THE ENTRANCE ROAD,<br>INTERSECTION UPGRADE<br>AT TERRIGAL DRIVE               | Erina              |       | 2004     | 9,000                            | 500                                 | 3,500                          |
| THE ENTRANCE ROAD,<br>TERRIGAL DRIVE<br>TO CARLTON ROAD                       | Erina              |       | 2005     | 9,000                            | 200                                 | 1,550                          |
| THE ENTRANCE ROAD,<br>OCEAN VIEW DRIVE<br>TO TUMBI ROAD                       | Wamberal           |       | 2006     | 16,600                           | 100                                 | 1,000                          |
| AVOCA DRIVE, NEW<br>ROUNDABOUT AT<br>EMPIRE BAY DRIVE                         | Kincumber          |       | 2004     | 4,350                            | 1,350                               | 3,000                          |
| AVOCA DRIVE ROUTE<br>DEVELOPMENT  | Erina<br>Kincumber |       | NA       | 27,000                           |                                     | 1,000                          |
| WOLLONGONG ROAD IMPROVE   | MENT               |       |          |                                  |                                     |                                |
| PRINCES HIGHWAY   |                    |       |          |                                  |                                     |                                |
| WOLLONGONG NORTHERN DISTRIBUTOR (PRE-CONSTRUCTION)                            | Bulli              |       | NA       | 42,000                           | 3,400                               | 3,100                          |
| PRINCES HIGHWAY<br>INTERSECTION WITH<br>LAWRENCE HARGRAVE<br>DRIVE (PLANNING) | Bulli              |       | NA       | 20,000                           | 200                                 | 500                            |
| OAK FLATS TO DUNMORE<br>(PLANNING)  | Dunmore            |       | NA       | 114,000                          | 4,400                               | 1,200                          |
| NORTH KIAMA BYPASS<br>(STATE AND FEDERAL<br>FUNDING)                          | Kiama              |       | 2005     | 141,000                          | 67,700                              | 32,000                         |
| RURAL - HUME HIGHWAY IMPRO  | OVEMENT            |       |          |                                  |                                     |                                |
| ALBURY UPGRADE (FEDERAL<br>FUNDING)   | Albury             |       | 2006     | 335,000                          | 30,900                              | 15,000                         |

| PROJECT DESCRIPTION   | LOCATION       | START | COMPLETE | ESTIMATED<br>TOTAL COST<br>\$000 | EST. EXPEND<br>TO 30-06-03<br>\$000 | ALLOCATION<br>2003-04<br>\$000 |
|---|----------------|-------|----------|----------------------------------|-------------------------------------|--------------------------------|
| ROADS AND TRAFFIC A   | UTHORITY (con  | t)    |          |                                  |                                     |                                |
| RURAL - NEW ENGLAND HIGHWA  | Y IMPROVEMENT  |       |          |                                  |                                     |                                |
| WEAKLEYS DRIVE INTERCHANGE<br>(PLANNING - FEDERAL FUNDING)  | Beresfield     |       | 2007     | 30,000                           | 830                                 | 1,000                          |
| NATIONAL HIGHWAY<br>EXTENSION, F3 FREEWAY<br>TO NEW ENGLAND HWY<br>WEST OF MAITLAND<br>(PLANNING - FEDERAL FUNDING) | Kurri Kurri    |       | NA       | 335,000                          | 11,900                              | 8,000                          |
| DEVILS PINCH REALIGNMENT<br>27KM TO 31KM NORTH OF<br>ARMIDALE (FEDERAL FUNDING)                                     | Black Mountain |       | 2004     | 19,600                           | 2,700                               | 6,000                          |
| DUVAL CREEK REALIGNMENT<br>13KM TO 15KM NORTH OF<br>ARMIDALE (FEDERAL FUNDING)                                      | Armidale       |       | 2004     | 8,700                            | 500                                 | 7,200                          |
| RURAL - PACIFIC HIGHWAY IMPRO   | OVEMENT        |       |          |                                  |                                     |                                |
| KARUAH BYPASS, DUAL<br>CARRIAGEWAYS (STATE AND<br>FEDERAL FUNDING)  | Karuah         |       | 2004     | 123,000                          | 76,000                              | 36,000                         |
| KARUAH TO BULAHDELAH,<br>DUAL CARRIAGEWAYS STAGE 1<br>(STATE AND FEDERAL FUNDING)                                   | Bulahdelah     |       | NA       | 95,000                           | 4,500                               | 5,000                          |
| BULAHDELAH BYPASS, DUAL<br>CARRIAGEWAYS (PLANNING)  | Bulahdelah     |       | NA       | 150,000                          | 5,800                               | 2,000                          |
| BUNDACREE CK TO POSSUM<br>BRUSH, DUPLICATE EXISTING<br>HIGHWAY (STATE AND<br>FEDERAL FUNDING)                       | Nabiac         |       | 2006     | 107,000                          | 6,500                               | 18,600                         |
| NEW INTERCHANGE WITH<br>THE LAKES WAY AT RAINBOW<br>FLAT  | Bulahdelah     |       | 2006     | 6,000                            | 100                                 | 1,000                          |
| TAREE TO COOPERNOOK,<br>DUPLICATE EXISTING<br>HIGHWAY (STATE AND FEDERAL<br>FUNDING)                                | Jones Island   |       | 2006     | 59,000                           | 15,800                              | 14,500                         |
| COOPERNOOK DEVIATION,<br>DUAL CARRIAGEWAYS<br>INCLUDING NEW BRIDGE<br>OVER LANSDOWNE RIVER                          | Coopernook     |       | 2006     | 69,000                           | 18,300                              | 10,000                         |
| MOORLAND TO HERONS<br>CREEK, DUPLICATION<br>OF EXISTING HIGHWAY<br>(PLANNING)                                       | Kew            |       | NA       | 230,000                          | 5,300                               | 1,000                          |
| KEMPSEY TO EUNGAI<br>(PLANNING)   | Kempsey        |       | NA       | 365,000                          | 4,100                               | 1,000                          |
| MACKSVILLE TO URUNGA<br>(PLANNING)  | Macksville     |       | NA       | NA                               | 1,400                               | 1,800                          |

| PROJECT DESCRIPTION  | LOCATION                     | START | COMPLETE | ESTIMATED<br>TOTAL COST<br>\$000 | EST. EXPEND<br>TO 30-06-03<br>\$000 | ALLOCATION<br>2003-04<br>\$000 |
|--|------------------------------|-------|----------|----------------------------------|-------------------------------------|--------------------------------|
| ROADS AND TRAFFIC A  | UTHORITY (con                | t)    |          |                                  |                                     |                                |
| BONVILLE BYPASS,<br>REPTON TO LYONS ROAD<br>COFFS HARBOUR DUAL<br>CARRIAGEWAYS (PLANNING)                      | Bonville                     |       | 2008     | 127,000                          | 11,300                              | 1,000                          |
| COFFS HARBOUR TO<br>WOOLGOOLGA<br>(PLANNING)   | Coffs Harbour,<br>Woolgoolga |       | NA       | NA                               | 5,500                               | 1,500                          |
| HALFWAY CREEK TRUCK<br>STOP, NORTHBOUND<br>OVERTAKING LANE   | Halfway Creek                |       | 2003     | 21,500                           | 17,100                              | 4,400                          |
| BALLINA BYPASS DUAL<br>CARRIAGEWAYS<br>(PLANNING &<br>PRECONSTRUCTION)   | Ballina                      |       | NA       | 245,000                          | 12,000                              | 12,000                         |
| BRUNSWICK HEADS TO<br>YELGUN DUAL CARRIAGEWAYS<br>(STATE AND FEDERAL FUNDING)                                  | Billinudgel                  |       | 2007     | 154,000                          | 18,100                              | 10,000                         |
| YELGUN TO CHINDERAH<br>DUAL CARRIAGEWAYS<br>(FINALISATION, STATE<br>AND FEDERAL FUNDING)                       | Billinudgel                  |       | 2002     | 348,000                          | 330,500                             | 1,500                          |
| RURAL - NEWELL HIGHWAY IMPROVEMENT   |                              |       |          |                                  |                                     |                                |
| ARDLETHAN REALIGNMENT (FEDERAL FUNDING)  | Ardlethan                    |       | 2005     | 9,600                            | 100                                 | 4,000                          |
| BOGAN ROAD TO COOBANG<br>ROAD RECONSTRUCTION 3KM<br>TO 13KM NORTH OF PARKES<br>(PLANNING - FEDERAL<br>FUNDING) | Parkes                       |       | NA       | 33,000                           | 400                                 | 500                            |
| MOREE BYPASS (FEDERAL FUNDING)   | Moree                        |       | 2005     | 35,000                           | 4,100                               | 10,000                         |
| COONABARABRAN BYPASS<br>(PLANNING - FEDERAL<br>FUNDING)  | Moree                        |       | 2006     | 34,000                           | 510                                 | 1,000                          |
| RURAL - CASTLEREAGH HIGHWA   | Y IMPROVEMENT                |       |          |                                  |                                     |                                |
| RECONSTRUCTION BETWEEN<br>LIDSDALE AND COXS RIVER<br>INCLUDING WIDENING OF<br>BRIDGE OVER COXS RIVER           | Wallerawang                  |       | 2004     | 14,500                           | 3,300                               | 9,700                          |
| RURAL - OXLEY HIGHWAY IMPROVEMENT  |                              |       |          |                                  |                                     |                                |
| UPGRADE FROM WRIGHTS ROAD<br>TO THE PACIFIC HIGHWAY<br>(PLANNING)  | Port Macquarie               |       | NA       | NA                               | 500                                 | 500                            |
| RURAL - BRUXNER HIGHWAY IMP  | ROVEMENT                     |       |          |                                  |                                     |                                |
| ALSTONVILLE BYPASS<br>(STATE AND FEDERAL<br>FUNDING)   | Alstonville                  |       | 2006     | 36,500                           | 1,800                               | 4,400                          |

| PROJECT DESCRIPTION  | LOCATION      | START | COMPLETE | ESTIMATED<br>TOTAL COST<br>\$000 | EST. EXPEND<br>TO 30-06-03<br>\$000 | ALLOCATION<br>2003-04<br>\$000        |
|--|---------------|-------|----------|----------------------------------|-------------------------------------|---------------------------------------|
| ROADS AND TRAFFIC A  | UTHORITY (con | nt)   |          |                                  |                                     |                                       |
| RURAL - OLYMPIC HIGHWAY IMPR   | ROVEMENT      |       |          |                                  |                                     |                                       |
| GRADE SEPARATED RAIL<br>CROSSING AT GEROGERY   | Gerogery      |       | 2005     | 12,000                           | 1,250                               | 8,000                                 |
| RURAL - KINGS HIGHWAY IMPROV   | VEMENT        |       |          |                                  |                                     |                                       |
| QUEANBEYAN HEAVY<br>VEHICLE NORTHERN<br>ROUTE UPGRADE (STATE<br>AND FEDERAL FUNDING)                             | Queanbeyan    |       | 2005     | 5,800                            | 800                                 | 1,100                                 |
| SUMMERLAND WAY   |               |       |          |                                  |                                     |                                       |
| MACLEANS BRIDGE<br>REALIGNMENT (FEDERAL<br>FUNDING)  | Wiangaree     |       | 2004     | 4,200                            | 1,000                               | 3,000                                 |
| SECOND BRIDGE OVER<br>THE CLARENCE RIVER<br>AT GRAFTON (PLANNING)  | Grafton       |       | NA       | NA                               | 100                                 | 500                                   |
| MURRAY RIVER CROSSINGS   |               |       |          |                                  |                                     |                                       |
| NEW BRIDGE AND APPROACHES<br>AT COROWA, WAHGUNYAH<br>(FEDERATION AND STATE<br>FUNDING)                           | Corowa        |       | 2004     | 21,500                           | 4,000                               | 12,000                                |
| NEW BRIDGE AND<br>APPROACHES AT EUSTON,<br>ROBINVALE (FEDERATION<br>AND STATE FUNDING)                           | Euston        |       | 2005     | 40,000                           | 1,900                               | 10,000                                |
| NEW BRIDGE AND<br>APPROACHES AT ECHUCA,<br>MOAMA (FEDERATION AND<br>STATE FUNDING)                               | Echuca        |       | NA       | 45,000                           | 100                                 | 250                                   |
| OTHER RURAL ROADS  |               |       |          |                                  |                                     |                                       |
| MR92 NOWRA TO NERRIGA<br>UPGRADE (LOCAL GOVERNMENT<br>STATE AND FEDERAL FUNDING)                                 | Nowra<br>-,   |       | NA       | 80,000                           | 5,000                               | 4,300                                 |
| TOTAL MAJOR WORKS  |               |       |          | 9,257,850                        | 2,277,940                           | 788,655                               |
| ROAD DEVELOPMENT MINOR WO<br>MAINTENANCE PROGRAM IMPRO'<br>ROAD SAFETY AND ROAD USER IN<br>TRAFFIC AND TRANSPORT | VEMENT WORKS  |       |          |                                  |                                     | 178,238<br>169,207<br>24173<br>48,344 |
| TOTAL ASSET ACQUISITION PRO  | GRAM          |       |          |                                  |                                     | 1,208,617                             |
| MAINTENANCE AND OTHER WOR  | KS            |       |          |                                  |                                     |                                       |
| ROAD NETWORK INFRASTRUCTU<br>ROAD SAFETY AND ROAD USER IN<br>TRAFFIC AND TRANSPORT                               |               |       |          |                                  |                                     | 670,247<br>173,037<br>169,306         |
| TOTAL MAINTENANCE AND OTHER  | R WORKS       |       |          |                                  |                                     | 1,012,590                             |
| TOTAL, ROADS AND TRAFFIC   | AUTHORITY     |       |          |                                  |                                     | 2,221,207                             |

# MINISTER FOR RURAL AFFAIRS, MINISTER FOR LOCAL GOVERNMENT AND MINISTER FOR EMERGENCY SERVICES

#### **NEW SOUTH WALES FIRE BRIGADES**

|  | RKS |
|--|-----|
|  |     |
|  |     |

| NEW WORKS                                     |                |      |      |         |        |        |
|---|----------------|------|------|---------|--------|--------|
| FIRE STATION RENOVATIONS                      | Teralba        | 2003 | 2004 | 850     |        | 850    |
| FIRE STATION RENOVATIONS                      | Nambucca Heads | 2003 | 2004 | 950     |        | 950    |
| IMPROVEMENTS TO FIRECAD<br>AND PAGING SYSTEMS | Various        | 2003 | 2005 | 2,565   | _      | 1,515  |
| 7.1.2 17.6.1.0 0.0.2.1.0                      |                |      |      |         | =      | 3,315  |
| WORK-IN-PROGRESS                              |                |      |      |         |        |        |
| CENTRAL COAST STRATEGIC PROGRAM               | Warnervale     | 1997 | 2004 | 8,402   | 7,002  | 1,400  |
| COMPUTER SYSTEM FOR FIRE STATIONS             | Various        | 2002 | 2004 | 3,700   | 2,200  | 1,500  |
| REDEVELOPMENT OF NO. 1 FIRE STATION           | Sydney         | 1998 | 2004 | 17,146  | 14,346 | 2,800  |
| REPLACEMENT OF AERIAL FIRE APPLIANCES         | Various        | 1997 | 2007 | 29,812  | 20,791 | 1,372  |
| REPLACEMENT OF FIRE PUMPER APPLIANCES         | Various        | 1997 | 2007 | 110,617 | 62,952 | 13,812 |
| REPLACEMENT OF SPECIAL APPLIANCES             | Various        | 1997 | 2007 | 25,064  | 9,790  | 2,806  |
| TOTAL, MAJOR WORKS                            |                |      |      |         | -      | 27,005 |
| MINOR MISCELLANEOUS WO                        | ORKS           |      |      |         | =      | 10,900 |
| TOTAL, NEW SOUTH WALES                        |                |      |      |         | -      |        |
| TOTAL, NEW SOUTH WALES                        | FIRE BRIGADES  |      |      |         | -      | 37,905 |
| DEPARTMENT OF RUR                             | AL FIRE SERVIO | CE   |      |         |        |        |
| MAJOR WORKS                                   |                |      |      |         |        |        |
| NEW WORKS                                     |                |      |      |         |        |        |
| HEAD OFFICE RELOCATION                        | Homebush Bay   | 2003 | 2004 | 5,085   | _      | 5,085  |
|   |                |      |      |         |        | 5,085  |
| TOTAL, MAJOR WORKS                            |                |      |      |         | _      | 5,085  |
| MINOR MISCELLANEOUS WO                        | ORKS           |      |      |         | =      | 9,291  |
| TOTAL, DEPARTMENT OF RURAL FIRE SERVICE       |                |      |      |         |        |        |

| PROJECT DESCRIPTION                                   | LOCATION   | START | COMPLETE | ESTIMATED<br>TOTAL COST<br>\$000 | EST. EXPEND<br>TO 30-06-03<br>\$000 | ALLOCATION<br>2003-04<br>\$000 |  |  |  |
|---|------------|-------|----------|----------------------------------|-------------------------------------|--------------------------------|--|--|--|
| STATE EMERGENCY SERVICE                               |            |       |          |                                  |                                     |                                |  |  |  |
| MAJOR WORKS   |            |       |          |                                  |                                     |                                |  |  |  |
| NEW WORKS   |            |       |          |                                  |                                     |                                |  |  |  |
| NEW HEADQUARTERS<br>ILLAWARRA/SOUTH COAST<br>DIVISION | Wollongong | 2003  | 2004     | 500                              |                                     | 500                            |  |  |  |
| PAGING EQUIPMENT                                      | Various    | 2003  | 2007     | 942                              |                                     | 228                            |  |  |  |
|   |            |       |          |                                  |                                     | 728                            |  |  |  |
| WORK-IN-PROGRESS                                      |            |       |          |                                  |                                     |                                |  |  |  |
| COMMUNICATIONS EQUIPMENT                              | Various    | 1993  | 2007     | 17,673                           | 8,450                               | 2,247                          |  |  |  |
| RESCUE EQUIPMENT                                      | Various    | 1993  | 2006     | 10,911                           | 7,141                               | 1,255                          |  |  |  |
|   |            |       |          |                                  |                                     | 3,502                          |  |  |  |
| TOTAL, MAJOR WORKS                                    |            |       |          |                                  |                                     | 4,230                          |  |  |  |
| MINOR MISCELLANEOUS WORKS                             |            |       |          |                                  |                                     |                                |  |  |  |
| TOTAL, STATE EMERGENCY                                | SERVICE    |       |          |                                  |                                     | 4,280                          |  |  |  |
|   |            |       |          |                                  |                                     |                                |  |  |  |

The following agencies have a Minor Works Program only.

**DEPARTMENT OF LOCAL GOVERNMENT** 

340

# SPECIAL MINISTER OF STATE, MINISTER FOR COMMERCE, MINISTER FOR INDUSTRIAL RELATIONS AND MINISTER FOR THE CENTRAL COAST

#### **DEPARTMENT OF COMMERCE**

TOTAL, DEPARTMENT OF COMMERCE

#### **MAJOR WORKS**

PROJECT DESCRIPTION

| WAJOR WORKS   |              |      |      |        |        |        |
|---|--------------|------|------|--------|--------|--------|
| NEW WORKS   |              |      |      |        |        |        |
| CEILING GRID REPLACEMENT<br>AND ENERGY EFFICIENCY<br>IMPROVEMENTS | Darlinghurst | 2003 | 2004 | 415    |        | 415    |
| ELECTRONIC SERVICE<br>DELIVERY CHANNEL                            | Parramatta   | 2003 | 2004 | 450    |        | 450    |
| INTEGRATED MULTI-CHANNEL<br>CONTACT CENTRE                        | Unknown      | 2003 | 2005 | 6,765  |        | 3,192  |
| NETWORK STORAGE SOLUTION  | Parramatta   | 2003 | 2004 | 998    |        | 998    |
| PROPERTY SERVICES<br>WEBSITE SHOPFRONT                            | Parramatta   | 2003 | 2004 | 280    |        | 280    |
| RELOCATION OF PARRAMATTA CONTACT CENTRE                           | Darlinghurst | 2003 | 2004 | 270    | _      | 270    |
| CONTROL CENTRE  |              |      |      |        | _      | 5,605  |
| WORK-IN-PROGRESS  |              |      |      |        |        |        |
| CUSTOMER ASSISTANCE<br>SYSTEM - ONLINE<br>ENHANCEMENT             | Parramatta   | 2000 | 2003 | 1,560  | 1,460  | 100    |
| DESKTOP INTEGRATION   | Parramatta   | 2002 | 2005 | 1,119  | 719    | 176    |
| ELECTRONIC SERVICE<br>DELIVERY                                    | Sydney       | 2003 | 2003 | 295    | 285    | 10     |
| GOVERNMENT RADIO NETWORK  | Various      | 2000 | 2004 | 30,801 | 18,351 | 12,450 |
| HOME BUILDING SERVICE FITOUT                                      | Parramatta   | 2003 | 2003 | 2,290  | 2,015  | 275    |
| LOCAL AREA AND WIDE AREA<br>NETWORK TECHNOLOGIES                  | Parramatta   | 2001 | 2004 | 2,520  | 2,154  | 366    |
|   |              |      |      |        | =      | 13,377 |
| TOTAL, MAJOR WORKS  |              |      |      |        | _      | 18,982 |
| MINOR MISCELLANEOUS WO  | RKS          |      |      |        | =      | 3,195  |

22,177

| PROJECT DESCRIPTION                                       | LOCATION       | START  | COMPLETE | ESTIMATED<br>TOTAL COST<br>\$000 | EST. EXPEND<br>TO 30-06-03<br>\$000 | ALLOCATION<br>2003-04<br>\$000 |
|---|----------------|--------|----------|----------------------------------|-------------------------------------|--------------------------------|
| SUPERANNUATION A  | DMINISTRATIO   | N CORP | ORATIO   | ON                               |                                     |                                |
| MAJOR WORKS   |                |        |          |                                  |                                     |                                |
| WORK-IN-PROGRESS  |                |        |          |                                  |                                     |                                |
| PURCHASE OF CONISTON<br>BUILDING                          | Wollongong     | 2003   | 2004     | 3,700                            | 200                                 | 3,500                          |
|   |                |        |          |                                  |                                     | 3,500                          |
| TOTAL, MAJOR WORKS  |                |        |          |                                  |                                     | 3,500                          |
| MINOR MISCELLANEOUS V                                     | VORKS          |        |          |                                  |                                     | 500                            |
| TOTAL, SUPERANNUATION                                     | ADMINISTRATION | CORPOR | ATION    |                                  |                                     | 4,000                          |
| OFFICE OF GOVERNM   | IENT BUSINES   | S      |          |                                  |                                     |                                |
| MAJOR WORKS   |                |        |          |                                  |                                     |                                |
| WORK-IN-PROGRESS  |                |        |          |                                  |                                     |                                |
| CENTRAL CORPORATE<br>SERVICES UNIT<br>INFORMATION SYSTEMS | Sydney         | 2002   | 2006     | 13,992                           | 9,521                               | 3,500                          |
| INFORMATION SYSTEM ENHANCEMENTS                           | Sydney         | 2001   | 2007     | 6,831                            | 1,301                               | 1,330                          |
| LIVIANGLINENTO  |                |        |          |                                  |                                     | 4,830                          |
| TOTAL, MAJOR WORKS  |                |        |          |                                  |                                     | 4,830                          |
| MINOR MISCELLANEOUS V                                     | VORKS          |        |          |                                  |                                     | 9,951                          |
| TOTAL, OFFICE OF GOVER                                    | NMENT BUSINESS |        |          |                                  |                                     | 14,781                         |
| OFFICE OF GOVERNM   | IENT PROCUR    | EMENT  |          |                                  |                                     |                                |
| MAJOR WORKS   |                |        |          |                                  |                                     |                                |
| WORK-IN-PROGRESS  |                |        |          |                                  |                                     |                                |
| E-COMMERCE PROJECTS                                       | Sydney         | 2002   | 2007     | 12,830                           | 7,500                               | 2,330                          |
| INFORMATION SYSTEM ENHANCEMENTS                           | Sydney         | 2001   | 2007     | 2,928                            | 558                                 | 570                            |
|   |                |        |          |                                  |                                     | 2,900                          |
| TOTAL, MAJOR WORKS  |                |        |          |                                  |                                     | 2,900                          |
| MINOR MISCELLANEOUS V                                     | VORKS          |        |          |                                  |                                     | 1,409                          |
| TOTAL, OFFICE OF GOVERNMENT PROCUREMENT                   |                |        |          |                                  |                                     | 4,309                          |

| PROJECT DESCRIPTION   | LOCATION        | START  | COMPLETE | ESTIMATED<br>TOTAL COST<br>\$000 | EST. EXPEND<br>TO 30-06-03<br>\$000 | ALLOCATION<br>2003-04<br>\$000 |
|---|-----------------|--------|----------|----------------------------------|-------------------------------------|--------------------------------|
| WORKCOVER AUTHORI   | TY              |        |          |                                  |                                     |                                |
| MAJOR WORKS   |                 |        |          |                                  |                                     |                                |
| NEW WORKS   |                 |        |          |                                  |                                     |                                |
| HARDWARE/SOFTWARE<br>PERFORMANCE UPGRADE                    | Gosford         | 2003   | 2005     | 1,555                            |                                     | 955                            |
| PERFORMANCE OF GRADE  |                 |        |          |                                  |                                     | 955                            |
| WORK-IN-PROGRESS  |                 |        |          |                                  |                                     |                                |
| ACCESSIBLE INFORMATION DATA WAREHOUSE                       | Gosford         | 2000   | 2004     | 5,106                            | 3,904                               | 1,202                          |
| ACCIDENT NOTIFICATION CALL CENTRE                           | Gosford         | 2001   | 2004     | 1,845                            | 1,545                               | 300                            |
| CLAIMS ASSISTANCE   | Gosford         | 2002   | 2005     | 1,120                            | 490                                 | 315                            |
| LEGACY SYSTEMS -<br>CONSOLIDATION AND<br>INTEGRATION        | Gosford         | 2000   | 2003     | 3,342                            | 2,910                               | 432                            |
| OPERATING SYSTEM UPGRADE - (UNIX)                           | Gosford         | 2003   | 2004     | 1,000                            | 856                                 | 144                            |
| PROVISIONAL LIABILITY<br>AND INSURER REMUNERATION<br>SYSTEM | Gosford         | 2002   | 2005     | 4,634                            | 2,678                               | 1,806                          |
| REGIONAL AND DISTRICT OFFICE ACCOMMODATION                  | Various         | 2001   | 2004     | 11,600                           | 7,342                               | 4,258                          |
| UPGRADE DATA CENTRE   | Gosford         | 2000   | 2004     | 6,216                            | 4,560                               | 1,656                          |
| WORKERS COMPENSATION SYSTEMS                                | Gosford         | 1998   | 2006     | 15,931                           | 1,793                               | 5,748                          |
|   |                 |        |          |                                  |                                     | 15,861                         |
| TOTAL, MAJOR WORKS  |                 |        |          |                                  |                                     | 16,816                         |
| MINOR MISCELLANEOUS WO                                      | RKS             |        |          |                                  |                                     | 1,607                          |
| TOTAL, WORKCOVER AUTHO                                      | RITY            |        |          |                                  |                                     | 18,423                         |
| BUILDING AND CONSTR<br>PAYMENTS CORPORA<br>MAJOR WORKS      |                 | TRY I  | LONG S   | SERVICE                          |                                     |                                |
| NEW WORKS   |                 |        |          |                                  |                                     |                                |
| REDEVELOPMENT OF  | Gosford         | 2003   | 2004     | 1,000                            |                                     | 1,000                          |
| CORPORATE SYSTEMS   | Gosioid         | 2003   | 2004     | 1,000                            |                                     | 1,000                          |
| TOTAL, MAJOR WORKS  |                 |        |          |                                  |                                     | 1,000                          |
| MINOR MISCELLANEOUS WO                                      | RKS             |        |          |                                  |                                     | 500                            |
| TOTAL, BUILDING AND CONS PAYMENTS CORPOR                    | TRUCTION INDUST | RY LON | NG SERV  | ICE                              |                                     | 1,500                          |
|   |                 |        |          |                                  |                                     |                                |

 PROJECT DESCRIPTION
 LOCATION
 START
 COMPLETE
 ESTIMATED TOTAL COST
 EST. EXPEND TO 30-06-03
 ALLOCATION 2003-04

 8000
 \$000
 \$000
 \$000
 \$000

The following agencies have a Minor Works Program only.

MOTOR ACCIDENTS AUTHORITY 95
WORKERS' COMPENSATION (DUST DISEASES) BOARD 353

## MINISTER FOR TOURISM AND SPORT AND RECREATION AND MINISTER FOR WOMEN

#### SYDNEY OLYMPIC PARK AUTHORITY

#### **MAJOR WORKS**

| WORK-IN-PROGRESS   |              |      |      |        |        |       |  |
|--|--------------|------|------|--------|--------|-------|--|
| ASSET REPLACEMENT AND RENEWAL                            | Homebush Bay | 2002 | 2007 | 7,660  | 1,410  | 1,750 |  |
| MASTER PLANNING AND<br>COMPULSORY MISCELLANEOUS<br>WORKS | Homebush Bay | 2001 | 2007 | 4,745  | 1,745  | 750   |  |
| MILLENNIUM PARKLANDS -<br>FURTHER DEVELOPMENT            | Homebush Bay | 2001 | 2007 | 36,834 | 10,767 | 6,039 |  |
| PROPERTY DEVELOPMENT                                     | Homebush Bay | 2002 | 2004 | 2,715  | 2,015  | 700   |  |
| VISITOR IMPROVEMENTS                                     | Homebush Bay | 2002 | 2007 | 2,500  | 1,450  | 150   |  |
| WATER RECYCLING AND<br>MANAGEMENT SYSTEM<br>UPGRADE      | Homebush Bay | 2002 | 2004 | 800    | 400    | 400   |  |
| OFGRADE  |              |      |      |        |        | 9,789 |  |
| TOTAL, MAJOR WORKS                                       |              |      |      |        |        | 9,789 |  |
| MINOR MISCELLANEOUS WORKS                                |              |      |      |        |        |       |  |

#### **DEPARTMENT OF SPORT AND RECREATION**

TOTAL, SYDNEY OLYMPIC PARK AUTHORITY

#### **MAJOR WORKS**

#### **NEW WORKS**

| ACCOMMODATION UPGRADE  | Jindabyne | 2003 | 2006 | 1,500 |       | 500            |
|--|-----------|------|------|-------|-------|----------------|
| DINING HALL REPLACEMENT<br>AND ACCOMMODATION<br>UPGRADE              | Berry     | 2003 | 2006 | 3,000 |       | 1,500          |
| INDOOR RECREATION HALL<br>AND SEAWALL - LAKE<br>AINSWORTH            | Ballina   | 2003 | 2007 | 2,500 |       | 1,000          |
| INFRASTRUCTURE<br>IMPROVEMENTS                                       | Narrabeen | 2003 | 2004 | 1,000 |       | 1,000<br>4,000 |
| WORK-IN-PROGRESS   |           |      |      |       | _     |                |
| DECONTAMINATION OF THE<br>SHOTGUN RANGE - SYDNEY<br>ACADEMY OF SPORT | Narrabeen | 1998 | 2004 | 4,313 | 4,030 | 283            |
| DINING HALL AND KITCHEN FACILITIES                                   | Myuna Bay | 2002 | 2005 | 2,500 | 175   | 1,825          |

10,789

| PROJECT DESCRIPTION                | LOCATION            | START | COMPLETE | ESTIMATED<br>TOTAL COST<br>\$000 | EST. EXPEND<br>TO 30-06-03<br>\$000 | ALLOCATION<br>2003-04<br>\$000 |
|------------------------------------|---------------------|-------|----------|----------------------------------|-------------------------------------|--------------------------------|
| DEPARTMENT OF SPOR                 | RT AND RECREA       | ATION | (cont)   |                                  |                                     |                                |
| DINING HALL AND KITCHEN FACILITIES | Point Wolstoncroft  | 2002  | 2005     | 2,500                            | 175                                 | 1,825                          |
| REGIONAL PARKS                     | Various             | 1998  | 2004     | 6,610                            | 5,810                               | 800                            |
|                                    |                     |       |          |                                  |                                     | 4,733                          |
| TOTAL, MAJOR WORKS                 |                     |       |          |                                  |                                     | 8,733                          |
| MINOR MISCELLANEOUS WO             | RKS                 |       |          |                                  |                                     | 2,513                          |
| TOTAL, DEPARTMENT OF SP            | ORT AND RECREAT     | ION   |          |                                  |                                     | 11,246                         |
| CENTENNIAL PARK AN                 | D MOORE PARK        | TRU   | ST       |                                  |                                     |                                |
| MAJOR WORKS                        |                     |       |          |                                  |                                     |                                |
| WORK-IN-PROGRESS                   |                     |       |          |                                  |                                     |                                |
| HERITAGE CONSERVATION              | Centennial Park     | 2002  | 2009     | 2,133                            | 35                                  | 370                            |
| LANDSCAPING AND TREE<br>PLANTING   | Centennial Park     | 1997  | 2005     | 1,326                            | 978                                 | 174                            |
| LEISURE FACILITIES                 | Centennial Park     | 2002  | 2009     | 13,279                           | 991                                 | 950                            |
| PARK ENVIRONMENT                   | Centennial Park     | 2002  | 2009     | 9,089                            | 963                                 | 986                            |
| PUBLIC AMENITIES<br>BUILDING WORKS | Paddington          | 1998  | 2005     | 1,890                            | 1,390                               | 250                            |
| ROADS                              | Moore Park          | 2000  | 2005     | 1,347                            | 817                                 | 265                            |
| TRANSPORT AND ACCESS               | Moore Park          | 2002  | 2009     | 13,249                           | 253                                 | 795                            |
| UTILITIES AND SERVICES             | Centennial Park     | 2002  | 2009     | 3,524                            | 730                                 | 607                            |
| VISITOR INFORMATION AND SERVICES   | Centennial Park     | 2002  | 2009     | 8,215                            | 280                                 | 2,120                          |
|                                    |                     |       |          |                                  |                                     | 6,517                          |
| TOTAL, MAJOR WORKS                 |                     |       |          |                                  |                                     | 6,517                          |
| MINOR MISCELLANEOUS WORKS          |                     |       |          |                                  |                                     | 350                            |
| TOTAL, CENTENNIAL PARK             | AND MOORE PARK 1    | RUST  |          |                                  |                                     | 6,867                          |
| The following agencies have a N    | Minor Works Program | only. |          |                                  |                                     |                                |
| TOURISM NEW SOUTH                  | WALES               |       |          |                                  |                                     | 810                            |
| DEPARTMENT FOR WOMEN               |                     |       |          |                                  |                                     |                                |

STATE SPORTS CENTRE TRUST

50

## MINISTER FOR TRANSPORT SERVICES AND MINISTER FOR THE HUNTER

#### **MINISTRY OF TRANSPORT**

#### **MAJOR WORKS**

| GENERAL FREIGHT                      | various | 1999 | 2010 | 221,800 | 59,742 | 14,836 |
|--------------------------------------|---------|------|------|---------|--------|--------|
| SAP INTEGRATED INFORMATION SYSTEM    | Various | 2001 | 2005 | 4,418   | 3,318  | 950    |
| TRANSPORT INTERCHANGES AND CAR PARKS | Various | 2001 | 2007 | 115,973 | 55,373 | 25,000 |
| AND CAR PARKS                        |         |      |      |         |        | 40,786 |
| TOTAL, MAJOR WORKS                   |         |      |      |         |        | 40,786 |
| TOTAL, MINISTRY OF TRANS             | PORT    |      |      |         | _      | 40,786 |
|                                      |         |      |      |         | _      |        |

#### **WATERWAYS AUTHORITY**

#### **MAJOR WORKS**

#### **NEW WORKS**

| BLACKWATTLE BAY COAL<br>BUNKER WHARF -RESTORE<br>DECK,SUBSTRUCTURE | Pyrmont        | 2003 | 2005 | 2,000 |     | 350   |
|--|----------------|------|------|-------|-----|-------|
| MANLY WHARF<br>REFURBISHMENTS AND<br>ENHANCEMENTS                  | Manly          | 2003 | 2006 | 9,850 |     | 2,000 |
| MCMAHONS POINT WHARF<br>DISABLED ACCESS TO NEW<br>ADJACENT WHARF   | Mcmahons Point | 2003 | 2005 | 550   |     | 50    |
| NEWCASTLE SOUTH ARM<br>DREDGING - DEVELOPMENT<br>APPLICATION       | Newcastle      | 2003 | 2004 | 295   | _   | 295   |
| WORK-IN-PROGRESS   |                |      |      |       |     | 2,695 |
| WORK-IN-PROGRESS   |                |      |      |       |     |       |
| BLACKWATTLE BAY BOAT RAMP  | Pyrmont        | 2003 | 2005 | 1,010 | 10  | 100   |
| KING ST WHARF - MARITIME<br>WORKS                                  | Sydney Harbour | 2001 | 2005 | 409   | 316 | 50    |
| PORT OF YAMBA - NEW<br>BERTH FOR PILOT VESSEL<br>AND PATROL BOAT   | Yamba          | 2003 | 2004 | 257   | 7   | 250   |
| RESTORATION OF DAWES<br>POINT SEAWALL AND<br>HERITAGE HANDRAIL     | Sydney Harbour | 2000 | 2005 | 2,454 | 204 | 1,500 |
| ROZELLE BAY MARITIME<br>PRECINCT - NEW<br>INFRASTRUCTURE           | Rozelle        | 2003 | 2006 | 6,089 | 60  | 2,200 |

| PROJECT DESCRIPTION  | LOCATION         | START | COMPLETE | ESTIMATED<br>TOTAL COST<br>\$000 | EST. EXPEND<br>TO 30-06-03<br>\$000 | ALLOCATION<br>2003-04<br>\$000 |
|--|------------------|-------|----------|----------------------------------|-------------------------------------|--------------------------------|
| WATERWAYS AUTHOR   | ITY (cont)       |       |          |                                  |                                     |                                |
| SYDNEY HARBOUR REGIONAL<br>ACTION PLAN - DEVELOP<br>FORESHORE SITE | Parramatta River | 2002  | 2006     | 2,280                            | 150                                 | 500                            |
| WALSH BAY WHARF<br>RESTORATION                                     | Sydney           | 2001  | 2006     | 23,253                           | 20,682                              | 1,931                          |
|  |                  |       |          |                                  |                                     | 6,531                          |
| TOTAL, MAJOR WORKS   |                  |       |          |                                  |                                     | 9,226                          |
| MINOR MISCELLANEOUS WO   | RKS              |       |          |                                  |                                     | 6,082                          |
| TOTAL, WATERWAYS AUTHO   | RITY             |       |          |                                  |                                     | 15,308                         |

### TREASURER AND MINISTER FOR STATE DEVELOPMENT

#### **TREASURY**

#### **MAJOR WORKS**

| NEW |  |
|-----|--|
|     |  |

| BUSINESS SYSTEM<br>INVESTMENT - RECOUPS<br>OPERATING SYSTEM UPGRADE        | Parramatta | 2003 | 2004 | 1,250 |       | 1,250 |
|--|------------|------|------|-------|-------|-------|
| STATE DEBT RECOVERY<br>OFFICE – FINES MANAGEMENT<br>SYSTEM REPLACEMENT     | Lithgow    | 2003 | 2005 | 3,200 |       | 1,300 |
| STATE DEBT RECOVERY<br>OFFICE RELOCATION<br>FITOUT, CABLES,<br>FURNISHINGS | Lithgow    | 2003 | 2005 | 3,894 |       | 3,744 |
|  |            |      |      |       |       | 6,294 |
| WORK-IN-PROGRESS   |            |      |      |       |       |       |
| IT INFRASTRUCTURE  | Parramatta | 2002 | 2007 | 8,483 | 2,963 | 1,380 |
| (REVENUE SUPPORT)  |            |      |      |       |       | 1,380 |
| TOTAL, MAJOR WORKS   |            |      |      |       |       | 7,674 |
| MINOR MISCELLANEOUS WOI  | RKS        |      |      |       |       | 753   |
| TOTAL, TREASURY  |            |      |      |       | _     | 8,427 |
| CROWN PROPERTY POI   | RTFOLIO    |      |      |       |       |       |
| MAJOR WORKS  |            |      |      |       |       |       |
|  |            |      |      |       |       |       |

#### WORK-IN-PROGRESS

| WORK IN THOOMEOU                                    |         |      |      |        |        |        |
|---|---------|------|------|--------|--------|--------|
| CONSTRUCTION OF<br>GOVERNMENT OFFICE<br>BUILDING    | Lithgow | 2002 | 2005 | 10,360 | 3,600  | 6,600  |
| MAJOR REFURBISHMENT -<br>CHIEF SECRETARY'S BUILDING | Sydney  | 2001 | 2006 | 23,435 | 3,946  | 12,700 |
| REFURBISHMENT - GOODSELL<br>BUILDING                | Sydney  | 2001 | 2004 | 3,026  | 1,897  | 1,129  |
| BUILDING  |         |      |      |        |        | 20,429 |
| TOTAL, MAJOR WORKS                                  |         |      |      |        |        | 20,429 |
| TOTAL, CROWN PROPERTY PORTFOLIO                     |         |      |      |        | 20,429 |        |
|   |         |      |      |        |        |        |

The following agencies have a Minor Works Program only.

#### DEPARTMENT OF STATE AND REGIONAL DEVELOPMENT

110

# 5.3 PUBLIC TRADING ENTERPRISE SECTOR PROJECTS

| Premier, Minister for the Arts and Minister for Citizenship -                            |                   |
|--|-------------------|
| Sydney Opera House   | 99                |
| Attorney General and Minister for the Environment -                                      |                   |
| Zoological Parks Board   | 100<br>101        |
| Minister for Education and Training, and Minister for Aboriginal Affairs -               |                   |
| Teacher Housing Authority  | 102               |
| Minister for Energy and Utilities and Minister for Science and Medical Research -        |                   |
| Fish River Water Supply Authority Hunter Water Corporation                               | 103<br>103<br>105 |
| Minister for Gaming and Racing -   |                   |
| New South Wales Lotteries Corporation  | 107               |
| Minister for Infrastructure and Planning and Minister for Natural Resources -            |                   |
| State Forests of New South Wales   | 108<br>108        |
| Minister for Roads and Minister for Housing -  |                   |
| City West Housing Pty Ltd  Department of Housing - Land and Housing Corporation  Landcom | 110<br>110<br>111 |
| Minister for Tourism and Sport and Recreation and Minister for Women -                   |                   |
| Parramatta Stadium TrustSydney Cricket and Sports Ground Trust                           | 112<br>112        |

#### Minister for Transport Services and Minister for the Hunter -

| State Rail Authority                           | 113 |
|--|-----|
| Rail Infrastructure Corporation                | 114 |
| Parramatta Rail Link Project                   | 116 |
| State Transit Authority                        | 116 |
| Newcastle Port Corporation                     | 118 |
| Port Kembla Port Corporation                   | 118 |
| Sydney Ports Corporation                       | 119 |
| Treasurer and Minister for State Development - |     |
| Land Development Working Account               | 121 |
| Competitive Government Sector                  | 122 |
|  |     |

# PREMIER, MINISTER FOR THE ARTS AND MINISTER FOR CITIZENSHIP

#### **SYDNEY OPERA HOUSE**

#### **PROGRAM OVERVIEW**

This program provides for the upgrade, refurbishment and maintenance of the Sydney Opera House.

| wa | PK. | IN-PR | $\alpha$ | EGG |
|----|-----|-------|----------|-----|
|    |     |       |          |     |

| LIGHTING UPGRADE             | Sydney | 2001 | 2004 | 1,847  | 286        | 1,561  |
|------------------------------|--------|------|------|--------|------------|--------|
| VENUE IMPROVEMENT<br>PROGRAM | Sydney | 2001 | 2007 | 75,000 | 7,200      | 10,800 |
| THOUSEN WI                   |        |      |      |        | . <u>-</u> | 12,361 |
| TOTAL, MAJOR WORKS           |        |      |      |        | 12,361     |        |
| MINOR MISCELLANEOUS WORKS    |        |      |      |        | 2,600      |        |
| TOTAL, SYDNEY OPERA H        | OUSE   |      |      |        | ·          | 14,961 |
|                              |        |      |      |        | -          |        |

### ATTORNEY GENERAL AND MINISTER FOR THE ENVIRONMENT

#### **ZOOLOGICAL PARKS BOARD \***

#### PROGRAM OVERVIEW

The capital program primarily comprises the construction of a new exhibit and the restoration of existing exhibits at Taronga Zoo and Western Plains Zoo.

#### **MAJOR WORKS**

PROJECT DESCRIPTION

|  | wc |  |
|--|----|--|
|  |    |  |
|  |    |  |

| ASIAN ELEPHANTS                              | Dubbo  | 2003 | 2005 | 1,000  |       | 500    |
|--|--------|------|------|--------|-------|--------|
| EXHIBIT UPGRADES                             | Dubbo  | 2003 | 2011 | 11,016 |       | 250    |
| OFF EXHIBIT FACILITIES                       | Dubbo  | 2003 | 2005 | 600    |       | 100    |
| TARONGA CENTRE UPGRADE                       | Mosman | 2003 | 2004 | 500    |       | 500    |
|  |        |      |      |        | •     | 1,350  |
| WORK-IN-PROGRESS                             |        |      |      |        | •     |        |
| AFRICAN SAFARI                               | Dubbo  | 2001 | 2007 | 14,920 | 269   | 995    |
| ASIAN PRECINCT UPGRADE                       | Mosman | 1998 | 2005 | 32,823 | 7,824 | 22,699 |
| ASIAN PRECINCT                               | Dubbo  | 2001 | 2004 | 2,225  | 2,175 | 50     |
| AUSTRALIAN REDEVELOPMENT<br>PHASES 1, 2 & 3  | Mosman | 2002 | 2013 | 16,350 | 150   | 400    |
| BACKYARD TO BUSH                             | Mosman | 2000 | 2004 | 8,759  | 8,459 | 300    |
| CENTRALISED RETAIL<br>CATERING FOOD PRECINCT | Mosman | 2002 | 2004 | 5,963  | 705   | 5,258  |
| EDUCATION CENTRE STAGES 1, 2 & 3             | Mosman | 2001 | 2010 | 4,430  | 2,030 | 400    |
| ENTRANCE AND EXIT PLAZAS                     | Mosman | 2002 | 2009 | 37,268 | 350   | 150    |
| INFRASTRUCTURE/MASTERPLAN                    | Dubbo  | 2001 | 2010 | 1,091  | 441   | 150    |
| INTERPRETATION/SIGNAGE                       | Dubbo  | 2001 | 2004 | 866    | 116   | 750    |
| OFF EXHIBIT HOLDING FACILITIES               | Mosman | 2001 | 2009 | 3,960  | 1,100 | 860    |
| ROADS AND<br>PATHWAYS/CIRCULATION            | Mosman | 2002 | 2004 | 600    | 100   | 500    |

<sup>\*</sup> A significant component of these works will be funded through commercial sources as well as borrowings.

| PROJECT DES           | CRIPTION        | LOCATION | START | COMPLETE | ESTIMATED<br>TOTAL COST<br>\$000 | EST. EXPEND<br>TO 30-06-03<br>\$000 | ALLOCATION<br>2003-04<br>\$000 |
|-----------------------|-----------------|----------|-------|----------|----------------------------------|-------------------------------------|--------------------------------|
| ZOOLO                 | GICAL PARKS B   | OARD     |       |          |                                  |                                     |                                |
| UTILITIES<br>SERVICES |                 | Mosman   | 2002  | 2005     | 3,610                            | 1,250                               | 550                            |
| VISITOR E             | NHANCEMENT      | Mosman   | 2001  | 2005     | 2,800                            | 390                                 | 1,910                          |
|                       |                 |          |       |          |                                  |                                     | 34,972                         |
| TOTAL, MAJOR WORKS    |                 |          |       |          | 36,322                           |                                     |                                |
| MINOR M               | ISCELLANEOUS WO | RKS      |       |          |                                  |                                     | 505                            |
| TOTAL, Z              | OOLOGICAL PARKS | BOARD    |       |          |                                  |                                     | 36,827                         |
|                       |                 |          |       |          |                                  |                                     |                                |

#### **SYDNEY CATCHMENT AUTHORITY**

#### PROGRAM OVERVIEW

The program provides for the continuation of the construction of the auxiliary spillway at Warragamba Dam and upgrading and renewal of dams, pipelines and other catchment infrastructure.

#### **MAJOR WORKS**

#### WORK-IN-PROGRESS

| MINOR MISCELLANEOUS WORKS            |            |      |      |         | _      | 493    |
|--------------------------------------|------------|------|------|---------|--------|--------|
| TOTAL, MAJOR WORKS                   |            |      |      |         |        | 36,272 |
| OFGRADE                              |            |      |      |         |        | 36,272 |
| WARRAGAMBA PIPELINES<br>UPGRADE      | Various    | 1998 | 2008 | 12,125  | 3,115  | 3,210  |
| WARRAGAMBA DAM GENERAL<br>UPGRADE    | Warragamba | 1997 | 2008 | 24,518  | 1,424  | 5,704  |
| WARRAGAMBA DAM AUXILIARY<br>SPILLWAY | Warragamba | 1996 | 2005 | 121,000 | 98,502 | 9,744  |
| UPPER CANAL UPGRADE                  | Various    | 1998 | 2012 | 111,547 | 5,973  | 4,018  |
| SHOALHAVEN SYSTEM<br>UPGRADE         | Various    | 1998 | 2007 | 18,517  | 1,008  | 2,780  |
| PROSPECT RESERVOIR<br>UPGRADE        | Prospect   | 1998 | 2007 | 30,000  | 1,100  | 1,450  |
| METROPOLITAN DAMS<br>UPGRADE         | Various    | 1998 | 2006 | 8,128   | 4,547  | 1,281  |
| GENERAL UPGRADES                     | Various    | 1999 | 2008 | 44,814  | 10,232 | 6,075  |
| CATCHMENTS UPGRADE                   | Various    | 1998 | 2008 | 4,620   | 2,225  | 2,010  |

## MINISTER FOR EDUCATION AND TRAINING AND MINISTER FOR ABORIGINAL AFFAIRS

#### **TEACHER HOUSING AUTHORITY**

#### **PROGRAM OVERVIEW**

The program provides for the construction, acquisition and upgrading of housing in remote areas of the State where private rental markets do not adequately meet teacher accommodation needs.

| NEW | WO | RKS |
|-----|----|-----|
|-----|----|-----|

| GROWTH REQUIREMENT               | Various | 2003 | 2004 | 1,290 |   | 1,290 |
|----------------------------------|---------|------|------|-------|---|-------|
|                                  |         |      |      |       | _ | 1,290 |
| WORK-IN-PROGRESS                 |         |      |      |       | _ |       |
| GROWTH REQUIREMENT               | Various | 2002 | 2004 | 1,576 | 4 | 1,572 |
|                                  |         |      |      |       | _ | 1,572 |
| TOTAL, MAJOR WORKS               |         |      |      |       | _ | 2,862 |
| MINOR MISCELLANEOUS WORKS        |         |      |      |       | _ | 1,490 |
| TOTAL, TEACHER HOUSING AUTHORITY |         |      |      |       | _ | 4,352 |
|                                  |         |      |      |       | _ |       |

## MINISTER FOR ENERGY AND UTILITIES AND MINISTER FOR SCIENCE AND MEDICAL RESEARCH

#### FISH RIVER WATER SUPPLY AUTHORITY

#### **PROGRAM OVERVIEW**

The program primarily comprises the renewal of infrastructure to meet operational and environmental standards.

#### **MAJOR WORKS**

#### **NEW WORKS**

| GROWTH REQUIREMENTS                      | Various | 2003 | 2005 | 3,000 |              | 1,500 |
|--|---------|------|------|-------|--------------|-------|
|  |         |      |      |       | _            | 1,500 |
| WORK-IN-PROGRESS                         |         |      |      |       | <del>-</del> |       |
| GLEN DAVIS WATER SUPPLY CONSTRUCTION     | Lithgow | 2001 | 2004 | 754   | 654          | 100   |
| RENEWAL OF ASSETS                        | Various | 2003 | 2004 | 410   | 120          | 290   |
|  |         |      |      |       | _            | 390   |
| TOTAL, MAJOR WORKS                       |         |      |      |       |              | 1,890 |
| MINOR MISCELLANEOUS WORKS                |         |      |      |       |              | 1,021 |
| TOTAL, FISH RIVER WATER SUPPLY AUTHORITY |         |      |      |       |              | 2,911 |

#### **HUNTER WATER CORPORATION**

#### PROGRAM OVERVIEW

The program provides for water and wastewater treatment works in the Hunter region.

#### **WATER RELATED PROJECTS**

#### **MAJOR WORKS**

#### **NEW WORKS**

| PROJECTS TO MAINTAIN<br>WATER NETWORK                 | Various         | 2003 | 2006 | 17,755 |       | 8,625 |
|---|-----------------|------|------|--------|-------|-------|
| WORK-IN-PROGRESS                                      |                 |      |      |        |       |       |
| BANDON GROVE FISHWAY                                  | Bandon Grove    | 2001 | 2004 | 330    | 325   | 5     |
| CHICHESTER TRUNK GRAVITY<br>MAIN MODIFICATION (TARRO) | Wallsend        | 1998 | 2004 | 1,002  | 343   | 659   |
| GRAHAMSTOWN DAM<br>(STAGE 2)                          | Raymond Terrace | 1998 | 2007 | 21,401 | 4,001 | 350   |
| NORTH LAMBTON<br>EMBANKMENT<br>REHABILITATION         | Lambton         | 2001 | 2005 | 2,459  | 169   | 900   |
| PROJECTS TO MAINTAIN<br>WATER NETWORK                 | Various         | 2001 | 2006 | 8,097  | 4,598 | 2,979 |
| TOTAL WATER RELATED PROJECTS                          |                 |      |      |        |       |       |

### **HUNTER WATER CORPORATION (cont)**

#### **ENVIRONMENT PROTECTION RELATED PROJECTS**

| PROJECTS TO MAINTAIN<br>WASTEWATER NETWORK                  | Various       | 2003 | 2006 | 8,350   |         | 7,360  |
|---|---------------|------|------|---------|---------|--------|
| WORK-IN-PROGRESS  |               |      |      |         |         |        |
| BELMONT WASTEWATER<br>TREATMENT WORKS<br>UPGRADE            | Belmont       | 2000 | 2006 | 6,924   | 271     | 1,800  |
| FARLEY WASTEWATER<br>TREATMENT WORKS<br>CONSTRUCTION        | Farley        | 2001 | 2005 | 1,054   | 94      | 500    |
| HUNTER SEWERAGE PROJECT                                     | Port Stephens | 1986 | 2005 | 154,333 | 153,233 | 500    |
| KURRI KURRI WASTEWATER<br>TREATMENT WORKS<br>AMPLIFICATION  | Kurri Kurri   | 1998 | 2004 | 13,687  | 12,987  | 700    |
| MAITLAND NO 3 CARRIER -<br>CONSTRUCTION                     | Maitland      | 2002 | 2004 | 1,600   | 1,320   | 280    |
| PROJECTS TO MAINTAIN<br>WASTEWATER NETWORK                  | Various       | 2003 | 2006 | 44,483  | 8,808   | 9,493  |
| SUTTON PARK-MEDOWIE<br>SEWERAGE                             | Medowie       | 2002 | 2004 | 589     | 569     | 20     |
| WARNERS BAY VALENTINE<br>WASTEWATER SYSTEM<br>AMPLIFICATION | Warners Bay   | 1995 | 2006 | 21,875  | 4,010   | 7,565  |
| TOTAL ENVIRONMENT RELATED PROJECTS                          |               |      |      |         | 28,218  |        |
| BUSINESS RELATED PROJECTS                                   |               |      |      |         |         |        |
| HEAD OFFICE PROJECT   | Newcastle     | 2001 | 2004 | 18,835  | 556     | 12,475 |
| OTHER PROJECTS  | Newcastle     | 2003 | 2006 | 5,600   |         | 2,170  |
| MINOR MISCELLANEOUS WORKS                                   |               |      |      |         |         |        |
| TOTAL, HUNTER WATER CORPORATION                             |               |      |      |         |         |        |

## **SYDNEY WATER CORPORATION**

### **PROGRAM OVERVIEW**

The program is to meet operational standards and environmental regulations, to provide for urban growth, increase customer satisfaction, business efficiency and the value of the business.

## **WATER RELATED PROJECTS**

## **MAJOR WORKS**

### WORK-IN-PROGRESS

| IMPROVE WATER DISTRIBUTION AND TREATMENT SYSTEMS | Various | -    | -    | NA      | -      | 57,400 |
|--|---------|------|------|---------|--------|--------|
| SECURITY, SAFETY AND PROPERTY UPGRADES           | Various | -    | -    | NA      | -      | 15,000 |
| WATER METER REPLACEMENT PROGRAM                  | Various | 1995 | 2013 | 100,000 | 40,638 | 7,000  |
| WATER REUSE PROJECTS                             | Various | 1996 | 2013 | 15,000  | 8,327  | 500    |
| TOTAL WATER RELATED PRO                          | DJECTS  |      |      |         | -      | 79,900 |

## **ENVIRONMENT PROTECTION RELATED PROJECTS**

#### **MAJOR WORKS**

| BLUE MOUNTAINS SEWERAGE   | Various | 1988 | 2008 | 81,200    | 40,197  | 4,000  |
|---|---------|------|------|-----------|---------|--------|
| DIAMOND BAY/VAUCLUSE<br>SEWAGE TRANSFER<br>DIVERSION SCHEME             | Various | 1992 | 2008 | 34,128    | 3,588   | 1,000  |
| EXTEND SYSTEMS TO SERVE<br>URBAN REDEVELOPMENT<br>AND URBAN FRINGE AREA | Various | -    | -    | NA        | -       | 20,000 |
| GEORGES RIVER WASTEWATER STRATEGY                                       | Various | 1998 | 2008 | 275,447   | 31,371  | 49,000 |
| INTEGRATED INFORMATION<br>CAPTURE AND TELEMETRY<br>SYSTEM               | Various | 1997 | 2007 | 67,620    | 45,620  | 10,000 |
| IMPROVE STORMWATER<br>SYSTEMS   | Various | -    | -    | NA        | -       | 8,000  |
| MINIMISE SEWER SURCHARGES   | Various | -    | -    | NA        | -       | 44,000 |
| OVERFLOW ABATEMENT  | Various | 1995 | 2013 | 1,025,000 | 251,468 | 99,000 |
| PRIORITY SEWERAGE<br>PROGRAM  | Various | -    | -    | NA        | -       | 34,600 |

<sup>\*</sup> Projects marked as 'NA' are core projects of Sydney Water's capital program mostly related to the renewal of the Corporation's network and do not have definitive start/completion dates or total costs.

| PROJECT DESCRIPTION   | LOCATION  | START | COMPLETE | ESTIMATED<br>TOTAL COST<br>\$000 | EST. EXPEND<br>TO 30-06-03<br>\$000 | ALLOCATION<br>2003-04<br>\$000 |
|---|-----------|-------|----------|----------------------------------|-------------------------------------|--------------------------------|
| SYDNEY WATER CORPORATION (cont)  SEWAGE TREATMENT PLANTS Various 1995 2004 57,907 56,407  BIOSOLIDS RESIDUAL MANAGEMENT  UPGRADE Various NA - : HAWKESBURY/NEPEAN SEWAGE TREATMENT PLANTS  UPGRADE RELIABILITY OF Various NA - : SEWAGE TREATMENT PLANTS  UPGRADE SEWAGE Various 1995 2008 459,172 151,074 TREATMENT PLANTS  UPGRADE SEWAGE Various 1995 2008 459,172 151,074 TREATMENT PLANTS TO PROTECT OCEANS  TOTAL, MAJOR WORKS  MINOR MISCELLANEOUS WORKS |           |       |          |                                  |                                     |                                |
| BIOSOLIDS RESIDUAL  | Various   | 1995  | 2004     | 57,907                           | 56,407                              | 1,500                          |
| HAWKESBURY/NEPEAN<br>SEWAGE TREATMENT   | Various   | -     | -        | NA                               | -                                   | 29,000                         |
| SEWAGE TREATMENT  | Various   | -     | -        | NA                               | -                                   | 35,000                         |
| TREATMENT PLANTS TO   | Various   | 1995  | 2008     | 459,172                          | 151,074                             | 72,000                         |
| TOTAL, MAJOR WORKS  |           |       |          |                                  |                                     | 407,100                        |
| MINOR MISCELLANEOUS WO  | RKS       |       |          |                                  |                                     | 12,000                         |
| TOTAL, ENVIRONMENT RELA   | TED WORKS |       |          |                                  |                                     | 419,100                        |
| BUSINESS RELATED PROJEC   | TS        |       |          |                                  |                                     |                                |
| INFORMATION TECHNOLOGY PROJECTS   | Various   | -     | -        | NA                               | -                                   | 16,000                         |
| TOTAL, SYDNEY WATER COR   | PORATION  |       |          |                                  |                                     | 515,000                        |

<sup>\*</sup> Projects marked as 'NA' are core projects of Sydney Water's capital program mostly related to the renewal of the Corporation's network and do not have definitive start/completion dates or total costs.

 PROJECT DESCRIPTION
 LOCATION
 START
 COMPLETE
 ESTIMATED TOTAL COST
 EST. EXPEND TO 30-06-03
 ALLOCATION 2003-04

 8000
 \$000
 \$000
 \$000
 \$000

## MINISTER FOR GAMING AND RACING

The following agencies have a Minor Works Program only.

**NEW SOUTH WALES LOTTERIES CORPORATION** 

5,338

## MINISTER FOR INFRASTRUCTURE AND PLANNING AND MINISTER FOR NATURAL RESOURCES

## STATE FORESTS OF NEW SOUTH WALES

#### **PROGRAM OVERVIEW**

The program provides for the establishment of softwood and hardwood plantations and associated infrastructure. It also includes purchases of plant and equipment.

### **MAJOR WORKS**

| NE | w | W | OR | KS |
|----|---|---|----|----|
|----|---|---|----|----|

| COMPUTER EQUIPMENT  | Various         | 2003 | 2004 | 283    | 283     |
|---|-----------------|------|------|--------|---------|
| CONSTRUCTION - OTHER WORKS                                    | Various         | 2003 | 2004 | 502    | 502     |
| CONSTRUCTION - ROADS & BRIDGES                                | Various         | 2003 | 2004 | 5,407  | 5,407   |
| LAND PURCHASES  | Various         | 2003 | 2004 | 6,050  | 6,050   |
| PLANT & EQUIPMENT   | Various         | 2003 | 2004 | 8,196  | 8,196   |
| PLANTATION<br>ESTABLISHMENT -<br>HARDWOOD - GROWING<br>STOCK  | Various         | 2003 | 2004 | 3,555  | 3,555   |
| PLANTATION<br>ESTABLISHMENT -<br>SOFTWOODS - GROWING<br>STOCK | Various         | 2003 | 2004 | 12,377 | 12,377  |
|   |                 |      |      |        | 36,370  |
| TOTAL, MAJOR WORKS  |                 |      |      |        | 36,370  |
| MINOR MISCELLANEOUS WO  | RKS             |      |      |        | 10,102  |
| TOTAL, STATE FORESTS OF                                       | NEW SOUTH WALES | 6    |      |        | 46,472* |

## SYDNEY HARBOUR FORESHORE AUTHORITY

## PROGRAM OVERVIEW

Capital works comprise enhancements to lift the profile and encourage greater use of Sydney Harbour Foreshore assets, including Darling Harbour. The program also includes redevelopment work and acquisition at some sites.

## **MAJOR WORKS**

| AUSTRALIAN TECHNOLOGY<br>PARK BUILDING WORKS | Redfern | 2002 | 2012 | 61,202 | 9,203 | 15,350 |
|--|---------|------|------|--------|-------|--------|
| BLACKWATTLE BAY<br>REDEVELOPMENT             | Sydney  | 2001 | 2005 | 5,888  | 888   | 500    |

<sup>\*</sup> Only \$25.2 million of this amount has been classified as a part of the State's total asset acquisition program. Remainder \$21.3 million will be spent on soft wood plantation classified as inventory.

| PROJECT DESCRIPTION                               | LOCATION       | START | COMPLETE | ESTIMATED<br>TOTAL COST<br>\$000 | EST. EXPEND<br>TO 30-06-03<br>\$000 | ALLOCATION<br>2003-04<br>\$000 |  |  |  |
|---|----------------|-------|----------|----------------------------------|-------------------------------------|--------------------------------|--|--|--|
| SYDNEY HARBOUR FORESHORE AUTHORITY (cont)         |                |       |          |                                  |                                     |                                |  |  |  |
| BUILDING AND<br>INFRASTRUCTURE<br>IMPROVEMENTS    | Sydney         | 2001  | 2012     | 121,725                          | 23,140                              | 10,985                         |  |  |  |
| COOKS COVE DEVELOPMENT IMPLEMENTATION             | Sydney         | 2002  | 2004     | 760                              | 460                                 | 300                            |  |  |  |
| DARLING HARBOUR 2010                              | Sydney         | 2001  | 2005     | 1,845                            | 300                                 | 995                            |  |  |  |
| DARLING ISLAND - STAGE 3                          | Pyrmont        | 2001  | 2005     | 819                              | 174                                 | 325                            |  |  |  |
| DARLING WALK CONSTRUCTION                         | Sydney         | 2002  | 2007     | 14,085                           | 11,000                              | 1,550                          |  |  |  |
| ELIZABETH MACARTHUR<br>BAY REDEVELOPMENT          | Pyrmont        | 2000  | 2005     | 3,031                            | 926                                 | 1,545                          |  |  |  |
| FORESHORE REDEVELOPMENT WORKS                     | Sydney         | 2002  | 2006     | 40,000                           | 27,000                              | 4,000                          |  |  |  |
| HARRIS AND SCOTT STREET<br>REDEVELOPMENT - SITE M | The Rocks      | 2001  | 2005     | 658                              | 288                                 | 270                            |  |  |  |
| INFORMATION TECHNOLOGY PROJECTS                   | Sydney         | 2001  | 2012     | 5,805                            | 1,323                               | 400                            |  |  |  |
| NSW WATER POLICE<br>RELOCATION                    | Pyrmont        | 1997  | 2004     | 11,251                           | 9,152                               | 2,099                          |  |  |  |
| SITE DEVELOPMENT WORKS                            | Rozelle        | 1999  | 2006     | 9,025                            | 6,265                               | 1,205                          |  |  |  |
| SYDNEY CONVENTION AND EXHIBITION CENTRE           | Sydney         | 2001  | 2012     | 125,454                          | 7,520                               | 8,535                          |  |  |  |
| SYDNEY FISH MARKET<br>REDEVELOPMENT               | Pyrmont        | 1999  | 2006     | 41,832                           | 1,104                               | 23,522                         |  |  |  |
| WHITE BAY POWER STATION                           | Pyrmont        | 2000  | 2005     | 8,244                            | 7,026                               | 1,123                          |  |  |  |
|   |                |       |          |                                  |                                     | 72,704                         |  |  |  |
| TOTAL, MAJOR WORKS                                |                |       |          |                                  |                                     | 72,704                         |  |  |  |
| MINOR MISCELLANEOUS WO                            | RKS            |       |          |                                  |                                     | 1,229                          |  |  |  |
| TOTAL, SYDNEY HARBOUR F                           | ORESHORE AUTHO | RITY  |          |                                  |                                     | 73,933                         |  |  |  |

## MINISTER FOR ROADS AND MINISTER FOR HOUSING

## **CITY WEST HOUSING PTY LTD**

#### **PROGRAM OVERVIEW**

The program provides for the completion of 122 units of affordable housing in Green Square and the Ultimo/Pyrmont area.

#### **MAJOR WORKS**

#### **NEW WORKS**

| GREEN SQUARE SITE 3                | Alexandria | 2004 | 2007 | 3,522  |       | 994   |
|------------------------------------|------------|------|------|--------|-------|-------|
|                                    |            |      |      |        |       | 994   |
| WORK-IN-PROGRESS                   |            |      |      |        |       |       |
| GREEN SQUARE AFFORDABLE<br>HOUSING | Alexandria | 2001 | 2005 | 5,052  | 1,605 | 520   |
| QUARRY MASTER DRIVE                | Pyrmont    | 2000 | 2003 | 6,837  | 4,515 | 2,322 |
| SITE M - JOHN/HARRIS<br>STREET     | Pyrmont    | 2002 | 2006 | 18,690 | 6,159 | 3,181 |
| SIREEI                             |            |      |      |        |       | 6,023 |
| TOTAL, MAJOR WORKS                 |            |      |      |        |       | 7,017 |
| MINOR MISCELLANEOUS WO             | ORKS       |      |      |        |       | 29    |
| TOTAL, CITY WEST HOUSING           | 3 PTY LTD  |      |      |        |       | 7,046 |
|                                    |            |      |      |        |       |       |

## **DEPARTMENT OF HOUSING - LAND AND HOUSING CORPORATION**

### **PROGRAM OVERVIEW**

The program provides for public and community housing. The program will enable the commencement of 570 new units of general public and community accommodation. In addition, 25 new dwellings will be commenced under the Crisis Accommodation Program. The program also includes provision for the improvement of existing housing stock. These improvements will focus on housing estate renewal, the upgrade of older public housing stock and the refurbishment of crisis accommodation.

#### **MAJOR WORKS**

| 30,503  | 47,666  | 2005 | 2003 | Various | PUBLIC HOUSING                   |
|---------|---------|------|------|---------|----------------------------------|
| 169,737 | 169,737 | 2004 | 2003 | Various | PUBLIC HOUSING ASSET IMPROVEMENT |
| 42,502  | 58,784  | 2005 | 2003 | Various | COMMUNITY HOUSING                |

| PROJECT DESCRIPTION | LOCATION | START | COMPLETE | ESTIMATED  | EST. EXPEND | ALLOCATION |
|---------------------|----------|-------|----------|------------|-------------|------------|
|                     |          |       |          | TOTAL COST | TO 30-06-03 | 2003-04    |
|                     |          |       |          | \$000      | \$000       | \$000      |

## **DEPARTMENT OF HOUSING - LAND AND HOUSING CORPORATION (cont)**

| COMMUNITY HOUSING ASSET IMPROVEMENT          | Various          | 2003   | 2004    | 4,000   |        | 4,000   |
|--|------------------|--------|---------|---------|--------|---------|
| CRISIS ACCOMMODATION                         | Various          | 2003   | 2004    | 8,412   |        | 8,127   |
| CRISIS ACCOMMODATION<br>ASSET IMPROVEMENT    | Various          | 2003   | 2004    | 2,500   |        | 2,500   |
| AFFORDABLE HOUSING INITIATIVES               | Various          | 2003   | 2004    | 2,050   |        | 2,050   |
| OFFICE ACCOMMODATION & ADMINISTRATIVE ASSETS | Various          | 2003   | 2004    | 12,880  | _      | 12,880  |
| Nominative Node to                           |                  |        |         |         |        | 272,299 |
| WORK-IN-PROGRESS                             |                  |        |         |         |        |         |
| PUBLIC HOUSING                               | Various          | 2002   | 2004    | 47,623  | 19,647 | 27,976  |
| COMMUNITY HOUSING                            | Various          | 2003   | 2004    | 30,969  | 9,147  | 21,822  |
| AFFORDABLE HOUSING INITIATIVES               | Various          | 2003   | 2004    | 2,400   | 685    | 1,715   |
| MENTAL HEALTH SUPPORTED HOUSING INITIATIVE   | Various          | 2003   | 2004    | 387     | 6      | 381     |
| HOOSING INITIATIVE                           |                  |        |         |         | •      | 51,894  |
| TOTAL, MAJOR WORKS                           |                  |        |         |         | •      | 324,193 |
| MINOR MISCELLANEOUS WO                       | RKS              |        |         |         | •      | 5,436   |
| TOTAL, DEPARTMENT OF HO                      | USING - LAND AND | HOUSIN | G CORPO | DRATION |        | 329,629 |

## **LANDCOM**

## PROGRAM OVERVIEW

The program provides for computer software and hardware upgrades for Landcom to undertake land development activities. It also provides for Austool commercial premises.

## **MAJOR WORKS**

| AUSTOOL SITE - INGLEBURN                           | Campbelltown | 2003 | 2004 | 2,070 | 70    | 2,000 |
|--|--------------|------|------|-------|-------|-------|
| DESKTOP AND NETWORK UPGRADE                        | Parramatta   | 2000 | 2007 | 2,482 | 770   | 400   |
| INTEGRATED LAND<br>INFORMATION DATABASE<br>PROJECT | Parramatta   | 2000 | 2007 | 3,935 | 1,452 | 683   |
| INTERNET APPLICATIONS                              | Parramatta   | 2001 | 2004 | 450   | 375   | 75    |
|  |              |      |      |       | _     | 3,158 |
| TOTAL, MAJOR WORKS                                 |              |      |      |       | _     | 3,158 |
| MINOR MISCELLANEOUS WO                             | RKS          |      |      |       | _     | 50    |
| TOTAL, LANDCOM                                     |              |      |      |       |       | 3,208 |
|  |              |      |      |       | _     |       |

## MINISTER FOR TOURISM AND SPORT AND RECREATION AND **MINISTER FOR WOMEN**

## **PARRAMATTA STADIUM TRUST**

### **PROGRAM OVERVIEW**

The program comprises the provision of facilities for spectators and media in the staging of events at Parramatta Stadium.

### **MAJOR WORKS**

PROJECT DESCRIPTION

#### **WORK-IN-PROGRESS**

| INSTALLATION OF PERMANENT SEATING | Parramatta  | 2002 | 2003 | 1,500 | 838 | 662   |
|-----------------------------------|-------------|------|------|-------|-----|-------|
|                                   |             |      |      |       | _   | 662   |
| TOTAL, MAJOR WORKS                |             |      |      |       | _   | 662   |
| MINOR MISCELLANEOUS               | WORKS       |      |      |       | _   | 518   |
| TOTAL, PARRAMATTA ST              | ADIUM TRUST |      |      |       | _   | 1,180 |

## SYDNEY CRICKET AND SPORTS GROUND TRUST

### **PROGRAM OVERVIEW**

The program comprises the provision of facilities for spectators, players, hirers and media and operational requirements in the staging of events at the Sydney Cricket Ground and Aussie Stadium.

## **MAJOR WORKS**

| Moore Park      | 2003   | 2004  | 250  | 250  |
|-----------------|--|---|--|--|
| Moore Park      | 2003   | 2004  | 465  | 465  |
| Moore Park      | 2003   | 2004  | 1,400  | 1,400  |
| Moore Park      | 2003   | 2004  | 310  | 310  |
| Moore Park      | 2003   | 2004  | 280  | 280  |
|                 |  |   |  | 2,705  |
|                 |  |   |  | 2,705  |
| RKS             |  |   |  | 1,562  |
| D SPORTS GROUND | TRUST  |   |  | 4,267  |
|                 | Moore Park  Moore Park  Moore Park  Moore Park | Moore Park 2003  Moore Park 2003  Moore Park 2003  Moore Park 2003  RKS | Moore Park 2003 2004  Moore Park 2003 2004  Moore Park 2003 2004  Moore Park 2003 2004 | Moore Park 2003 2004 465  Moore Park 2003 2004 1,400  Moore Park 2003 2004 310  Moore Park 2003 2004 280 |

## MINISTER FOR TRANSPORT SERVICES AND MINISTER FOR THE HUNTER

## STATE RAIL AUTHORITY

### **PROGRAM OVERVIEW**

The principal elements in the program are: the ongoing funding of additional and replacement rolling stock; enhancements to rail infrastructure to improve service reliability and capacity; station upgrading to improve easy access, security and the provision of information to passengers.

## **MAJOR WORKS**

PROJECT DESCRIPTION

| WAJOR WORRS                           |  |   |   |   |   |  |
|---------------------------------------|--|---|---|---|---|--|
| NEW WORKS                             |  |   |   |   |   |  |
| EASY ACCESS BLAXLAND                  | Blaxland   | 2003  | 2004  | 2,500   |   | 200  |
| EASY ACCESS GORDON                    | Gordon   | 2003  | 2004  | 3,000   |   | 350  |
| EASY ACCESS GYMEA                     | Gymea  | 2003  | 2004  | 2,000   |   | 200  |
| EASY ACCESS KINGSGROVE                | Kingsgrove   | 2003  | 2004  | 2,200   |   | 300  |
| EASY ACCESS THIRROUL                  | Thirroul   | 2003  | 2004  | 3,700   |   | 300  |
| LONG LINE DIGITAL VOICE ANNOUNCEMENTS | Various  | 2003  | 2004  | 2,000   |   | 2,000  |
| ROLLINGSTOCK UPGRADES                 | Various  | 2003  | 2004  | 2,050   |   | 2,050  |
|                                       |  |   |   |   | _   | 5,400  |
| WORK-IN-PROGRESS                      |  |   |   |   | _   |  |
| BLACKTOWN STABLING YARD EXTENSION     | Blacktown  | 2001  | 2003  | 12,330  | 6,610   | 5,720  |
| BONDI TURNBACK                        | Bondi  | 2000  | 2005  | 54,500  | 2,300   | 11,000   |
| EASY ACCESS CABRAMATTA                | Cabramatta   | 2002  | 2003  | 2,740   | 1,140   | 1,600  |
| EASY ACCESS GRANVILLE                 | Granville  | 2002  | 2004  | 6,327   | 2,127   | 4,200  |
| EASY ACCESS GUILDFORD                 | Guildford  | 2002  | 2003  | 4,400   | 3,800   | 600  |
| EASY ACCESS KINGS CROSS               | Sydney   | 2002  | 2003  | 3,510   | 1,610   | 1,900  |
| EASY ACCESS MIRANDA                   | Miranda  | 2002  | 2003  | 3,050   | 900   | 2,150  |
| EASY ACCESS MT DRUITT                 | Mount Druitt   | 2002  | 2004  | 4,900   | 1,800   | 3,100  |
| EASY ACCESS SUMMER HILL STATION       | Summer Hill  | 2001  | 2003  | 5,897   | 2,297   | 3,600  |
| FAULCONBRIDGE<br>FOOTCROSSING         | Faulconbridge  | 2002  | 2003  | 1,900   | 600   | 1,300  |
| FIRE AND HAZARD SAFETY                | Various  | 2002  | 2004  | 14,261  | 1,371   | 12,890   |
| HUNTER FLEET RAIL CARS                | Various  | 2000  | 2005  | 102,000   | 16,350  | 10,250   |
|                                       | NEW WORKS  EASY ACCESS BLAXLAND  EASY ACCESS GORDON  EASY ACCESS GYMEA  EASY ACCESS KINGSGROVE  EASY ACCESS THIRROUL  LONG LINE DIGITAL VOICE ANNOUNCEMENTS  ROLLINGSTOCK UPGRADES  WORK-IN-PROGRESS  BLACKTOWN STABLING YARD EXTENSION  BONDI TURNBACK  EASY ACCESS CABRAMATTA  EASY ACCESS GRANVILLE  EASY ACCESS GUILDFORD  EASY ACCESS KINGS CROSS  EASY ACCESS MIRANDA  EASY ACCESS MIRANDA  EASY ACCESS SUMMER HILL  STATION  FAULCONBRIDGE FOOTCROSSING  FIRE AND HAZARD SAFETY | NEW WORKS  EASY ACCESS BLAXLAND  EASY ACCESS GORDON  EASY ACCESS GYMEA  EASY ACCESS GYMEA  EASY ACCESS KINGSGROVE  EASY ACCESS THIRROUL  LONG LINE DIGITAL VOICE ANNOUNCEMENTS  ROLLINGSTOCK UPGRADES  WORK-IN-PROGRESS  BLACKTOWN STABLING YARD EXTENSION  BONDI TURNBACK  EASY ACCESS CABRAMATTA  EASY ACCESS GRANVILLE  EASY ACCESS GRANVILLE  Granville  EASY ACCESS GRILDFORD  Guildford  EASY ACCESS KINGS CROSS  Sydney  EASY ACCESS MIRANDA  Miranda  EASY ACCESS MIRANDA  EASY ACCESS SUMMER HILL STATION  FAULCONBRIDGE FOOTCROSSING  FIRE AND HAZARD SAFETY  Various | NEW WORKS  EASY ACCESS BLAXLAND Blaxland 2003  EASY ACCESS GORDON Gordon 2003  EASY ACCESS GYMEA Gymea 2003  EASY ACCESS KINGSGROVE Kingsgrove 2003  EASY ACCESS THIRROUL Thirroul 2003  LONG LINE DIGITAL VOICE Various 2003  ROLLINGSTOCK UPGRADES Various 2003  WORK-IN-PROGRESS  BLACKTOWN STABLING YARD Blacktown 2001  EXTENSION BONDI TURNBACK Bondi 2000  EASY ACCESS CABRAMATTA Cabramatta 2002  EASY ACCESS GRANVILLE Granville 2002  EASY ACCESS GUILDFORD Guildford 2002  EASY ACCESS MIRANDA Miranda 2002  EASY ACCESS MIRANDA Miranda 2002  EASY ACCESS MIRANDA Miranda 2002  EASY ACCESS SUMMER HILL Summer Hill 2001  FAULCONBRIDGE FOOTCROSSING  FIRE AND HAZARD SAFETY Various 2002 | NEW WORKS           EASY ACCESS BLAXLAND         Blaxland         2003         2004           EASY ACCESS GORDON         Gordon         2003         2004           EASY ACCESS GYMEA         Gymea         2003         2004           EASY ACCESS KINGSGROVE         Kingsgrove         2003         2004           EASY ACCESS THIRROUL         Thirroul         2003         2004           LONG LINE DIGITAL VOICE ANNOUNCEMENTS         Various         2003         2004           ROLLINGSTOCK UPGRADES         Various         2003         2004           WORK-IN-PROGRESS         Blacktown         2001         2003           BONDI TURNBACK         Bondi         2000         2005           EASY ACCESS CABRAMATTA         Cabramatta         2002         2003           EASY ACCESS GRANVILLE         Granville         2002         2004           EASY ACCESS GUILDFORD         Guildford         2002         2003           EASY ACCESS MIRANDA         Miranda         2002         2003           EASY ACCESS MT DRUITT         Mount Druitt         2002         2004           EASY ACCESS SUMMER HILL         Summer Hill         2001         2003           EASY ACCESS SUMMER HILL         Summ | NEW WORKS           EASY ACCESS BLAXLAND         Blaxland         2003         2004         2,500           EASY ACCESS GORDON         Gordon         2003         2004         3,000           EASY ACCESS GYMEA         Gymea         2003         2004         2,000           EASY ACCESS KINGSGROVE         Kingsgrove         2003         2004         2,200           EASY ACCESS THIRROUL         Thirroul         2003         2004         3,700           LONG LINE DIGITAL VOICE ANNOUNCEMENTS         Various         2003         2004         2,000           ROLLINGSTOCK UPGRADES         Various         2003         2004         2,050           WORK-IN-PROGRESS           BLACKTOWN STABLING YARD EXTENSION         Blacktown         2001         2003         12,330           BONDI TURNBACK         Bondi         2000         2005         54,500           EASY ACCESS CABRAMATTA         Cabramatta         2002         2004         6,327           EASY ACCESS GRANVILLE         Granville         2002         2004         6,327           EASY ACCESS KINGS CROSS         Sydney         2002         2003         3,510           EASY ACCESS MIRANDA         Miranda         2002 | NEW WORKS           EASY ACCESS BLAXLAND         Blaxland         2003         2004         2,500           EASY ACCESS GORDON         Gordon         2003         2004         3,000           EASY ACCESS GYMEA         Gymea         2003         2004         2,000           EASY ACCESS KINGSGROVE         Kingsgrove         2003         2004         2,200           EASY ACCESS THIRROUL         Thirroul         2003         2004         3,700           LONG LINE DIGITAL VOICE ANNOUNCEMENTS         Various         2003         2004         2,000           ANDUNCEMENTS         Various         2003         2004         2,000           WORK-IN-PROGRESS         Various         2003         2004         2,050           WORK-IN-PROGRESS         Blacktown         2001         2003         12,330         6,610           EASY ACCESS CABRAMATTA         Cabramatta         2000         2005         54,500         2,300           EASY ACCESS GRANVILLE         Granville         2002         2003         2,740         1,140           EASY ACCESS GRIDFORD         Guildford         2002         2003         3,510         1,610           EASY ACCESS MIRANDA         Miranda         2002 |

| PROJECT DESCRIPTION                           | LOCATION   | START | COMPLETE | ESTIMATED<br>TOTAL COST<br>\$000 | EST. EXPEND<br>TO 30-06-03<br>\$000 | ALLOCATION<br>2003-04<br>\$000 |  |  |  |  |
|---|------------|-------|----------|----------------------------------|-------------------------------------|--------------------------------|--|--|--|--|
| STATE RAIL AUTHORITY (cont)                   |            |       |          |                                  |                                     |                                |  |  |  |  |
| MACDONALDTOWN TURNBACK                        | Eveleigh   | 2000  | 2004     | 17,200                           | 2,200                               | 15,000                         |  |  |  |  |
| NEW MILLENNIUM RAIL CARS<br>STAGE I           | Various    | 1999  | 2004     | 277,000                          | 230,620                             | 46,380                         |  |  |  |  |
| NEW MILLENNIUM RAIL CARS<br>STAGE II          | Various    | 2002  | 2005     | 189,000                          | 1,000                               | 106,070                        |  |  |  |  |
| NEW OUTER SUBURBAN RAIL CARS                  | Various    | 2001  | 2007     | 171,500                          | 27,773                              | 6,875                          |  |  |  |  |
| NEW STATION - UNIVERSITY<br>OF WESTERN SYDNEY | Werrington | 2003  | 2007     | 6,760                            | 5                                   | 200                            |  |  |  |  |
| OPERATING SYSTEM ENHANCEMENTS                 | Various    | 2003  | 2004     | 8,104                            | 255                                 | 7,849                          |  |  |  |  |
| PROJECT DEVELOPMENT<br>CRONULLA AMPLIFICATION | Cronulla   | 2001  | 2004     | 2,400                            | 1,400                               | 500                            |  |  |  |  |
| RENEWAL LIFE EXPIRED ASSETS                   | Various    | 2001  | 2008     | 215,851                          | 62,101                              | 30,750                         |  |  |  |  |
| ROLLINGSTOCK UPGRADES                         | Various    | 2000  | 2004     | 39,336                           | 17,077                              | 22,259                         |  |  |  |  |
| TRAIN SERVICE<br>FACILITIES/STABLING          | Various    | 2000  | 2004     | 4,925                            | 3,765                               | 1,160                          |  |  |  |  |
| TRAIN VISIBILITY SYSTEM                       | Various    | 2001  | 2004     | 14,658                           | 9,009                               | 5,649                          |  |  |  |  |
|   |            |       |          |                                  |                                     | 301,002                        |  |  |  |  |
| TOTAL, MAJOR WORKS                            |            |       |          |                                  |                                     | 306,402                        |  |  |  |  |
| MINOR MISCELLANEOUS WO                        | RKS        |       |          |                                  |                                     | 30,472                         |  |  |  |  |
| TOTAL, STATE RAIL AUTHORITY                   |            |       |          |                                  |                                     |                                |  |  |  |  |

## **RAIL INFRASTRUCTURE CORPORATION**

## PROGRAM OVERVIEW

The capital works program aims to improve safety, reliability and efficiency of the State's rail infrastructure. Major projects include concrete resleepering, bridge upgrades and other infrastructure improvements.

## **MAJOR WORKS**

| BRIDGE UPGRADES        | Various | 2003 | 2007 | 54,754 | 9,961  |
|------------------------|---------|------|------|--------|--------|
| BUILDING IMPROVEMENTS  | Various | 2003 | 2007 | 12,304 | 2,150  |
| CONCRETE RESLEEPERING  | Various | 2003 | 2005 | 88,043 | 50,630 |
| INFORMATION TECHNOLOGY | Various | 2003 | 2006 | 6.910  | 3.603  |

| PROJECT DESCRIPTION                         | LOCATION        | START | COMPLETE | ESTIMATED<br>TOTAL COST<br>\$000 | EST. EXPEND<br>TO 30-06-03<br>\$000 | ALLOCATION<br>2003-04<br>\$000 |  |  |  |  |  |
|---|-----------------|-------|----------|----------------------------------|-------------------------------------|--------------------------------|--|--|--|--|--|
| RAIL INFRASTRUCTURE CORPORATION (cont)      |                 |       |          |                                  |                                     |                                |  |  |  |  |  |
| JUNCTIONS & TURNOUTS                        | Various         | 2003  | 2007     | 85,096                           |                                     | 12,627                         |  |  |  |  |  |
| LEVEL CROSSING UPGRADES                     | Various         | 2003  | 2004     | 1,075                            |                                     | 1,075                          |  |  |  |  |  |
| OVERHEAD WIRING -<br>BLACKTOWN TO ST MARYS  | Blacktown       | 2003  | 2004     | 3,522                            |                                     | 3,522                          |  |  |  |  |  |
| QUARRIES                                    | Various         | 2003  | 2005     | 3,500                            |                                     | 2,000                          |  |  |  |  |  |
| ROLLINGSTOCK UPGRADES                       | Various         | 2003  | 2007     | 14,620                           |                                     | 3,500                          |  |  |  |  |  |
| SIGNALLING SYSTEMS                          | Various         | 2003  | 2005     | 13,814                           |                                     | 9,689                          |  |  |  |  |  |
| TELECOMMUNICATIONS                          | Various         | 2003  | 2007     | 6,300                            |                                     | 2,736                          |  |  |  |  |  |
| VEHICLES, PLANT AND EQUIPMENT               | Various         | 2003  | 2007     | 12,786                           |                                     | 7,466                          |  |  |  |  |  |
| WORKSHOP UPGRADES                           | Various         | 2003  | 2005     | 3,150                            |                                     | 2,835                          |  |  |  |  |  |
|   |                 |       |          |                                  |                                     | 111,794                        |  |  |  |  |  |
| WORK-IN-PROGRESS                            |                 |       |          |                                  |                                     |                                |  |  |  |  |  |
| BRIDGE UPGRADES                             | Various         | 2002  | 2007     | 15,421                           | 1,086                               | 12,615                         |  |  |  |  |  |
| BUILDING IMPROVEMENTS                       | Various         | 2002  | 2007     | 26,382                           | 3,344                               | 4,450                          |  |  |  |  |  |
| INFORMATION TECHNOLOGY                      | Various         | 2001  | 2007     | 60,213                           | 10,305                              | 14,687                         |  |  |  |  |  |
| JUNCTIONS & TURNOUTS                        | Various         | 2002  | 2005     | 2,927                            | 240                                 | 801                            |  |  |  |  |  |
| LEVEL CROSSINGS SAFETY IMPROVEMENTS PROGRAM | Various         | 2001  | 2007     | 15,309                           | 5,883                               | 2,358                          |  |  |  |  |  |
| ROLLINGSTOCK UPGRADES                       | Various         | 2002  | 2004     | 3,005                            | 645                                 | 2,360                          |  |  |  |  |  |
| SIGNALLING BOX<br>RATIONALISATION           | Various         | 2002  | 2007     | 64,473                           | 5,122                               | 12,219                         |  |  |  |  |  |
| SIGNALLING SYSTEMS                          | Various         | 2002  | 2007     | 20,273                           | 4,002                               | 8,910                          |  |  |  |  |  |
| VEHICLES, PLANT AND<br>EQUIPMENT            | Various         | 2001  | 2007     | 337,779                          | 92,033                              | 49,311                         |  |  |  |  |  |
| WORKSHOP UPGRADES                           | Various         | 2002  | 2007     | 9,799                            | 1,238                               | 1,266                          |  |  |  |  |  |
|   |                 |       |          |                                  |                                     | 108,977                        |  |  |  |  |  |
| TOTAL, MAJOR WORKS                          |                 |       |          |                                  |                                     | 220,771                        |  |  |  |  |  |
| MINOR MISCELLANEOUS WO                      | RKS             |       |          |                                  |                                     | 6,631                          |  |  |  |  |  |
| TOTAL, RAIL INFRASTRUCTU                    | IRE CORPORATION |       |          |                                  |                                     | 227,402                        |  |  |  |  |  |

| PROJECT DESCRIPTION | LOCATION | START | COMPLETE | ESTIMATED  | EST. EXPEND | ALLOCATION |
|---------------------|----------|-------|----------|------------|-------------|------------|
|                     |          |       |          | TOTAL COST | TO 30-06-03 | 2003-04    |
|                     |          |       |          | \$000      | \$000       | \$000      |

## **PARRAMATTA RAIL LINK PROJECT \***

#### **MAJOR WORKS**

#### **WORKS-IN-PROGRESS**

PARRAMATTA RAIL LINK -Various 1999 2008 1,621,000 473,105 420,012 EPPING TO CHATSWOOD (in 2000 \$) AND PARRAMATTA TRANSPORT INTERCHANGE

TOTAL, MAJOR WORKS 420,012

TOTAL, PARRAMATTA RAIL LINK PROJECT

420,012

## STATE TRANSIT AUTHORITY

### PROGRAM OVERVIEW

The program provides for the acquisition of new buses and upgrading ferries and related servicing equipment to meet corporate objectives of passenger growth and service delivery targets.

### **MAJOR WORKS**

| BUS COMMUNICATIONS<br>FEASIBILITY STUDY         | Redfern | 2003 | 2005 | 350   | 200   |
|---|---------|------|------|-------|-------|
| BUS VIDEO SURVEILLANCE -<br>EXISTING FLEET      | Various | 2003 | 2007 | 7,085 | 2,000 |
| BUS VIDEO SURVEILLANCE -<br>NEW FLEET           | Various | 2003 | 2008 | 2,595 | 500   |
| CONCRETE SLAB REPAIRS                           | Various | 2003 | 2004 | 300   | 300   |
| DEPOT ADMINISTRATION<br>BUILDING REARRANGEMENTS | Various | 2003 | 2004 | 250   | 250   |
| DEPOT CAR PARK SECURITY UPGRADES                | Various | 2003 | 2004 | 325   | 325   |
| DEPOT PERIMETER SECURITY UPGRADES               | Various | 2003 | 2004 | 650   | 650   |
| DEPOT REVENUE ROOM<br>ACCESS CONTROL UPGRADE    | Various | 2003 | 2004 | 420   | 420   |
| DIGITAL SECURITY CAMERAS<br>AND RECORDERS       | Various | 2003 | 2004 | 560   | 560   |
| DOCK FLOOR AND LINER                            | Balmain | 2003 | 2004 | 300   | 300   |
| ELECTRONIC ACCESS<br>CONTROL SYSTEMS            | Various | 2003 | 2004 | 420   | 420   |
| FERRY REVENUE ROOM<br>RELOCATION                | Sydney  | 2003 | 2004 | 300   | 300   |
| FIRE SAFETY UPGRADE                             | Various | 2003 | 2004 | 260   | 260   |
|   |         |      |      |       |       |

Parramatta Rail Link is a joint project of the Ministry of Transport, State Rail Authority and Rail Infrastructure Corporation.

| PROJECT DESCRIPTION                          | LOCATION     | START | COMPLETE | ESTIMATED<br>TOTAL COST<br>\$000 | EST. EXPEND<br>TO 30-06-03<br>\$000 | ALLOCATION<br>2003-04<br>\$000 |
|--|--------------|-------|----------|----------------------------------|-------------------------------------|--------------------------------|
| STATE TRANSIT AUTHO                          | ORITY (cont) |       |          |                                  |                                     |                                |
| FLOATING SPILL<br>CONTAINMENT BOOMS          | Balmain      | 2003  | 2004     | 250                              |                                     | 250                            |
| INTERNET AND INTRANET INFRASTRUCTURE         | Redfern      | 2003  | 2006     | 250                              |                                     | 50                             |
| REPLACE DEPOT COMPUTERS                      | Various      | 2003  | 2004     | 850                              |                                     | 850                            |
| REPLACEMENT OF CENTRAL COMPUTERS             | Redfern      | 2003  | 2004     | 600                              |                                     | 600                            |
| ROSTERING AND SCHEDULING<br>SOFTWARE UPGRADE | Redfern      | 2003  | 2004     | 682                              |                                     | 682                            |
| SECURITY UPGRADE                             | Balmain      | 2003  | 2005     | 300                              |                                     | 100                            |
| STAFF INFORMATION KIOSKS -<br>PHASE II       | Various      | 2003  | 2005     | 500                              |                                     | 300                            |
| 117.02 11                                    |              |       |          |                                  |                                     | 9,317                          |
| WORK-IN-PROGRESS                             |              |       |          |                                  |                                     |                                |
| BUS RADIO NETWORK<br>UPGRADE                 | Various      | 2002  | 2007     | 2,690                            | 170                                 | 720                            |
| EXECUTIVE INFORMATION SYSTEM - REDEVELOPMENT | Redfern      | 2002  | 2005     | 650                              | 50                                  | 25                             |
| FERRY ON BOARD TICKETING                     | Various      | 2002  | 2003     | 534                              | 253                                 | 281                            |
| FUEL TANK REPLACEMENTS                       | Various      | 2003  | 2004     | 781                              | 250                                 | 531                            |
| INTERNET AND INTRANET<br>DEVELOPMENT         | Redfern      | 2003  | 2004     | 300                              | 200                                 | 100                            |
| LEICHHARDT REDEVELOPMENT                     | Leichhardt   | 2003  | 2005     | 10,750                           | 200                                 | 1,750                          |
| LIQUID HANDLING SYSTEMS<br>UPGRADE           | Balmain      | 2002  | 2004     | 390                              | 34                                  | 356                            |
| MANLY FERRY CONTROL<br>SYSTEMS               | Balmain      | 2000  | 2003     | 1,904                            | 851                                 | 1,053                          |
| NETWORK COMPUTING<br>UPGRADE                 | Redfern      | 2002  | 2004     | 1,305                            | 781                                 | 524                            |
| PURCHASE OF 30 NEW<br>BUSES - NEWCASTLE      | Hamilton     | 2002  | 2004     | 12,131                           | 8,656                               | 3,475                          |
| PURCHASE OF 80 HIGH<br>CAPACITY BUSES        | Various      | 2002  | 2005     | 48,432                           | 100                                 | 17,396                         |
| REFIT MANLY FERRIES                          | Manly        | 1999  | 2003     | 36,180                           | 33,680                              | 2,500                          |
| RYDE DEPOT<br>RATIONALISATION                | Ryde         | 2001  | 2003     | 600                              | 169                                 | 431                            |
| SIXTY NEW DIESEL BUSES                       | Various      | 2002  | 2004     | 24,502                           | 8                                   | 24,063                         |
| VESSEL MANAGEMENT<br>SYSTEMS                 | Various      | 2002  | 2004     | 1,442                            | 62                                  | 1,380                          |
| 5.51EM6                                      |              |       |          |                                  |                                     | 54,585                         |
| TOTAL, MAJOR WORKS                           |              |       |          |                                  |                                     | 63,902                         |
| MINOR MISCELLANEOUS WO                       | RKS          |       |          |                                  |                                     | 5,806                          |
| TOTAL, STATE TRANSIT AUTI                    | HORITY       |       |          |                                  |                                     | 69,708                         |
|  |              |       |          |                                  |                                     |                                |

## **NEWCASTLE PORT CORPORATION**

### **PROGRAM OVERVIEW**

The program provides for port development works to meet growth in demand from general cargo trade.

## **MAJOR WORKS**

| HEAD OFFICE RELOCATION   | Newcastle  | 2003 | 2005 | 140   |    | 40    |
|--|------------|------|------|-------|----|-------|
| MULTI BEAM ECHO SOUNDER  | Newcastle  | 2003 | 2004 | 700   |    | 700   |
| SWELL ANALYSIS AND<br>UNDER-KEEL CLEARANCE<br>SYSTEM           | Newcastle  | 2003 | 2004 | 500   |    | 500   |
| TOLL HOLDINGS - LEASE<br>INFRASTRUCTURE<br>ACQUISITION PAYMENT | Newcastle  | 2003 | 2004 | 1,090 | _  | 2,330 |
| WORK-IN-PROGRESS   |            |      |      |       |    |       |
| REPLACEMENT PILOT<br>CUTTER NO. 1                              | Newcastle  | 2003 | 2005 | 1,680 | 30 | 1,500 |
| CUTTER NO. 1   |            |      |      |       |    | 1,500 |
| TOTAL, MAJOR WORKS   |            |      |      |       |    | 3,830 |
| MINOR MISCELLANEOUS WO   | RKS        |      |      |       |    | 1,244 |
| TOTAL, NEWCASTLE PORT C  | ORPORATION |      |      |       |    | 5,074 |
|  |            |      |      |       |    |       |

## PORT KEMBLA PORT CORPORATION

## PROGRAM OVERVIEW

The program provides for further development of port lands and provision of port infrastructure.

## **MAJOR WORKS**

| PORT PERIMETER SECURITY SYSTEM | Port Kembla | 2002 | 2005 | 1,300 | 200 | 800   |
|--------------------------------|-------------|------|------|-------|-----|-------|
|                                |             |      |      |       |     | 800   |
| TOTAL, MAJOR WORKS             |             |      |      |       |     | 800   |
| MINOR MISCELLANEOUS WO         | RKS         |      |      |       | _   | 200   |
| TOTAL, PORT KEMBLA PORT        | CORPORATION |      |      |       |     | 1,000 |

## **SYDNEY PORTS CORPORATION**

### **PROGRAM OVERVIEW**

The program provides for business growth of the commercial ports in Glebe Island/White Bay and Botany Bay and fulfilment of renewal and operational requirements of the Corporation's assets.

## **MAJOR WORKS**

|  | RKS |
|--|-----|
|  |     |
|  |     |

| ALCATEL SITE ACQUISITION  | Port Botany  | 2003 | 2005 | 13,376 |        | 11,275        |
|---|--------------|------|------|--------|--------|---------------|
| COOKS RIVER RAIL YARDS<br>ACQUISITION   | St Peters    | 2003 | 2005 | 36,003 |        | 30,750        |
| GLEBE ISLAND SERVICES   | Rozelle      | 2003 | 2005 | 1,935  |        | 359           |
| INTERFACE ROADWORKS<br>PATRICKS SITE  | Port Botany  | 2003 | 2004 | 2,563  |        | 2,563         |
| PROPOSED SECOND BULK<br>LIQUIDS BERTH   | Port Botany  | 2003 | 2008 | 36,682 |        | 52            |
| REPLACE MOORES WHARF<br>CRANE   | Sydney       | 2003 | 2004 | 615    |        | 615           |
| WHITE BAY PAVEMENT<br>UPGRADES  | Rozelle      | 2003 | 2012 | 818    | -      | 513<br>46,127 |
| WORK-IN-PROGRESS  |              |      |      |        |        |               |
|   | D. (D.)      | 4000 | 0040 | 0.040  | 0.040  | 0.050         |
| BULK LIQUIDS BERTH -<br>DOLPHINS  | Port Botany  | 1998 | 2013 | 8,819  | 3,819  | 2,050         |
| COMPUTER SOFTWARE AND HARDWARE  | Sydney       | 1993 | 2013 | 16,832 | 6,497  | 923           |
| GLEBE ISLAND AND WHITE<br>BAY ROADS INFRASTRUCTURE                                    | Rozelle      | 1996 | 2008 | 17,780 | 6,565  | 2,358         |
| GLEBE ISLAND SILO<br>STRUCTURAL UPGRADE   | Rozelle      | 2002 | 2004 | 1,234  | 209    | 1,025         |
| NAVIGATION AID<br>REPLACEMENT PORT BOTANY   | Port Botany  | 2000 | 2010 | 1,343  | 514    | 256           |
| OVERSEAS PASSENGER<br>TERMINAL IMPROVEMENTS   | Sydney       | 2001 | 2006 | 1,154  | 787    | 205           |
| PROPOSED HEAD OFFICE NEW ACCOMODATION   | Port Jackson | 2001 | 2006 | 4,470  | 240    | 1,025         |
| PROPOSED INTERMODAL<br>TERMINAL DEVELOPMENT<br>LAND ACQUISITION AND<br>SCOPING STUDY* | Unknown      | 2000 | 2007 | NA     | 46,336 | 3,075         |
| PROPOSED PORT BOTANY<br>EXPANSION SCOPING<br>STUDY*                                   | Port Botany  | 2000 | 2009 | NA     | 5,321  | 5,125         |
| REPLACE/REFURBISH PILOT<br>VESSELS  | Port Jackson | 2002 | 2012 | 6,469  | 550    | 1,128         |
| SELF SUPPORTING GANGWAYS  | Sydney       | 1999 | 2005 | 4,398  | 1,784  | 513           |

<sup>\*</sup> Approval process not yet complete. As a result estimated total costs are not yet determined.

| PROJECT DESCRIPTION                           | LOCATION       | START | COMPLETE | ESTIMATED<br>TOTAL COST<br>\$000 | EST. EXPEND<br>TO 30-06-03<br>\$000 | ALLOCATION<br>2003-04<br>\$000 |
|---|----------------|-------|----------|----------------------------------|-------------------------------------|--------------------------------|
| SYDNEY PORTS CORF                             | ORATION (cont) |       |          |                                  |                                     |                                |
| SIGNAGE AND LANDSCAPING                       | Port Botany    | 2000  | 2004     | 1,413                            | 1,362                               | 51                             |
| UPGRADING OF<br>INTER-TERMINAL ACCESS<br>ROAD | Port Botany    | 2001  | 2005     | 2,180                            | 80                                  | 1,049                          |
| WHITE BAY 1 WHARF<br>STRENGTHENING            | Rozelle        | 2002  | 2005     | 3,114                            | 500                                 | 513                            |
|   |                |       |          |                                  |                                     | 19,296                         |
| TOTAL, MAJOR WORKS                            |                |       |          |                                  |                                     | 65,423                         |
| MINOR MISCELLANEOUS WORKS                     |                |       |          |                                  |                                     | 5,208                          |
| TOTAL, SYDNEY PORTS CORPORATION               |                |       |          |                                  |                                     | 70,631                         |
|   |                |       |          |                                  |                                     |                                |

 PROJECT DESCRIPTION
 LOCATION
 START
 COMPLETE
 ESTIMATED TOTAL COST
 EST. EXPEND TO 30-06-03
 ALLOCATION 2003-04

 8000
 \$000
 \$000
 \$000
 \$000

## TREASURER AND MINISTER FOR STATE DEVELOPMENT

The following agencies have a Minor Works Program only.

LAND DEVELOPMENT WORKING ACCOUNT

25

## **COMPETITIVE GOVERNMENT SECTOR**

## PROGRAM OVERVIEW

The program comprises works undertaken by the electricity generators and distributors, Transgrid and Waste Recycling and Processing Corporation. Given the competitive nature of works undertaken by these agencies, individual details are treated as commercial in confidence.

| AGGREGATE COMPETITIVE GOVERNMENT SECTOR | Various | 1,389,499 |
|---|---------|-----------|
| TOTAL, COMPETITIVE GOVERNMENT SECTOR    |         | 1,389,499 |

| AGENCY  | CONTACT NAME AND POSITION   | TELEPHONE<br>NUMBER                              |
|---|---|--|
| THE LEGISLATURE   |   |  |
| The Legislature   | Greg McGill, Financial Controller   | 9230 2292  |
| PREMIER, MINISTER FOR THE ARTS AND  | MINISTER FOR CITIZENSHIP  |  |
| Art Gallery of New South Wales Audit Office of New South Wales  | Rachel Cheetham, Finance Controller<br>Vic Anderson, Accountant   | 9228 3218<br>9285 0119                           |
| Australian Museum Cabinet Office  | Rachel Lennon, Manager, Finance<br>Danyel Chasle, Team Leader CCSU  | 9228 3218<br>9228 4058                           |
| Community Relations Commission<br>Historic Houses Trust of New South Wales                              | Nic Borbe, Accountant<br>Rachel Lennon, Manager, Finance  | 8255 6728<br>9228 3218                           |
| Independent Commission Against Corruption   | Minh Luong, Chief Accountant  | 8281 5829  |
| Independent Pricing and Regulatory Tribunal   | Meryll McCracken, General Manager,<br>Support Services  | 9290 8484  |
| Ministry for the Arts   | Rachel Lennon, Manager, Finance   | 9228 3218  |
| Museum of Applied Arts and Sciences<br>New South Wales Film and Television<br>Office                    | Rachel Lennon, Manager, Finance<br>Rachel Lennon, Manager, Finance  | 9228 3218<br>9228 3218                           |
| Ombudsman's Office  | Anita Whittaker, Manager, Corporate Support   | 9286 1037  |
| Parliamentary Counsel's Office<br>Premier's Department  | Danyel Chasle, Finance Officer CCSU<br>Rod Lloyd, Team Leader, Financial<br>Services CCSU   | 9228 4058<br>9228 4188                           |
| State Library of New South Wales  | Rachel Lennon, Manager, Finance   | 9228 3218  |
| State Records Authority   | Rachel Lennon, Manager Finance  | 9228 3218  |
| Sustainable Energy Development Authority  | John Cahill, Chief Finance Officer  | 9249 6182  |
| Sydney Opera House  | Rachel Lennon, Manager, Finance   | 9228 3218  |
| MINISTER FOR AGRICULTURE AND FISHE  | RIES  |  |
| Department of Agriculture New South Wales Fisheries Rural Assistance Authority Safe Food Production NSW | Chris Weale, Assets Manager<br>Warren Dewar, Manager, Finance<br>Michael Pickett, Manager, Administration<br>Sian Malyn, Financial Controller | 6391 3454<br>9527 8491<br>6391 3020<br>9295 5722 |

| AGENCY   | CONTACT NAME AND POSITION  | TELEPHONE<br>NUMBER    |  |  |  |  |
|--|--|------------------------|--|--|--|--|
| ATTORNEY GENERAL AND MINISTER FOR THE ENVIRONMENT                                |  |                        |  |  |  |  |
| Attorney General's Department  | Russell Cox, Director, Management<br>Services  | 9228 8334              |  |  |  |  |
| <b>Environment Protection Authority</b>  | Clare Hamilton, Director of Finance  | 9995 6142              |  |  |  |  |
| Judicial Commission of New South Wales   | Mario Devjak, Administrative Officer   | 9299 4421              |  |  |  |  |
| Legal Aid Commission of New South Wales  | Margaret Brodie, Director, Business<br>Services  | 9219 5917              |  |  |  |  |
| Office of the Director of Public<br>Prosecutions                                 | Cathiramalai Satcunarajah, Manager, Financial Services                                     | 9285 2572              |  |  |  |  |
| National Parks and Wildlife Service  | Clarel Castagnet, Financial Controller   | 9585 6312              |  |  |  |  |
| Public Trust Office – Administration   | Helen Richards, Finance Manager  | 9240 0766              |  |  |  |  |
| Registry of Births, Deaths and Marriages   | Kim Cubbin, Manager, Finance   | 8306 8560              |  |  |  |  |
| Resource NSW   | Sharon Rumble, Accountant  | 9995 6301              |  |  |  |  |
| Royal Botanic Gardens and Domain Trust   | Kim Smith, Manager, Visitor Services<br>Agencies Finance                                   | 9931 1537              |  |  |  |  |
| Sydney Catchment Authority   | Rhonda Wheatley, Manager, Finance & Procurement  | 4725 2550              |  |  |  |  |
| Zoological Parks Board   | Hunter Rankin, General Manager,<br>Corporate Services, Finance and Legal                   | 9978 4621              |  |  |  |  |
| MINISTER FOR COMMUNITY SERVICES, MINISTER FOR COMMUNITY SERVICES AND MINISTER F  |  |                        |  |  |  |  |
| Department of Ageing, Disability and Home Care                                   | John Parisi, Chief Finance Officer   | 8270 2250              |  |  |  |  |
| Department of Community Services   | Alan Ramsey, Executive Director,<br>Corporate Services                                     | 9716 2222              |  |  |  |  |
| Home Care Service of New South Wales   | Warren Moss, Manager, Finance and Property   | 9895 8925              |  |  |  |  |
| Office of the Children's Guardian<br>Commission for Children and Young<br>People | Sharon Cannard, Manager, Administration<br>Liz McGee, Manager, Administration              | 9025 4200<br>9286 7275 |  |  |  |  |
| MINISTER FOR EDUCATION AND TRAINING AND MINISTER FOR ABORIGINAL AFFAIRS          |  |                        |  |  |  |  |
| Department of Aboriginal Affairs<br>Department of Education and Training         | Clive Moulstone, Manager, Administration<br>John Burkhardt, General Manager,<br>Properties | 9219 0728<br>9561 8930 |  |  |  |  |
|  | Neil Gover, Manager, Finance,<br>Administrative Support                                    | 9561 1239              |  |  |  |  |
| Office of the Board of Studies   | David Murphy, Director, Finance & Administration   | 9367 8171              |  |  |  |  |
| Teacher Housing Authority  | Darren Ford, Property Manager  | 9260 2003              |  |  |  |  |

| AGENCY  | CONTACT NAME AND POSITION  | TELEPHONE<br>NUMBER                 |  |  |  |
|---|--|-------------------------------------|--|--|--|
| MINISTER FOR ENERGY AND UTILITIES A MEDICAL RESEARCH  | ND MINISTER FOR SCIENCE AND  |                                     |  |  |  |
| Fish River Water Supply Authority   | Piers Toop, Manager, Urban Water Cycle<br>Planning   | 9895 5920                           |  |  |  |
| Hunter Water Corporation  | Sharon Smith, Manager, Corporate Finance   | 4979 9411                           |  |  |  |
| Ministry of Energy and Utilities<br>Sydney Water Corporation  | Bruce Morcombe, Finance Manager<br>Matthew Pollinger, Business Analyst,<br>Finance                   | 9901 8686<br>9350 6280              |  |  |  |
| MINISTER FOR GAMING AND RACING  |  |                                     |  |  |  |
| Casino Control Authority<br>Department of Gaming and Racing   | Brian Farrell, Chief Executive<br>Michael Foggo, Director, Revenue and<br>Resource Management        | 8234 8800<br>9995 0670              |  |  |  |
| New South Wales Lotteries Corporation   | Brian McIntyre, Director, Finance  | 9752 5784                           |  |  |  |
| MINISTER FOR HEALTH   |  |                                     |  |  |  |
| Department of Health  | Arthur Neuman, Director Capital Program  | 9391 9442                           |  |  |  |
| MINISTER INFRASTRUCTURE AND PLANN   | IING AND MINISTER FOR NATURAL RESO   | URCES                               |  |  |  |
| Department of Infrastructure, Planning and Natural Resources  | Murray Sheather, General Manager,<br>Corporate Finance   | 9228 6101                           |  |  |  |
| Department of Lands Environmental Planning and Assessment Act (Incorporating Sydney Region Development Fund and Land Development Contribution Fund) | lan Holt Manager, Budget<br>Glenn Rowles, Acting Client Service<br>Manager, Financial Services, CCSU | 9228 6704<br>9228 4529              |  |  |  |
| Heritage Office   | Maxwell Gray, Administration<br>Co-ordinator   | 9849 9582                           |  |  |  |
| Honeysuckle Development Corporation<br>Land and Property Information<br>State Forests of New South Wales  | Craig Norman, Manager Finance<br>Ian Holt, Manager, Budget<br>Brad McCartney, Manager, Corporate     | 4927 3811<br>9228 6704<br>9980 4234 |  |  |  |
| Sydney Harbour Foreshore Authority  | Finance<br>Michelle Haerewa, Financial Controller  | 9240 8576                           |  |  |  |
| MINISTER FOR JUSTICE  |  |                                     |  |  |  |
| Department of Corrective Services   | Neil Daines, Director, Capital Works   | 9289 1500                           |  |  |  |
| MINISTER FOR JUVENILE JUSTICE AND MINISTER FOR WESTERN SYDNEY   |  |                                     |  |  |  |
| Department of Juvenile Justice  | Stephen O'Malley, Finance, Manager   | 9289 3316                           |  |  |  |

| AGENCY  | CONTACT NAME AND POSITION  | TELEPHONE<br>NUMBER   |  |  |
|---|--|---|--|--|
| MINISTER FOR MINERAL RESOURCES  |  |   |  |  |
| Department of Mineral Resources   | Brad Mullard, Director, Information and  | 9901 8704   |  |  |
| Coal Compensation Board   | Corporate Services Diane Glass, Assistant Accountant   | 99018911  |  |  |
| MINISTER FOR POLICE   |  |   |  |  |
| Ministry for Police   | Janet Taverner, Policy Manager,  | 9339 0681   |  |  |
| New South Wales Crime Commission NSW Police   | Resources Nathan Gray, Finance Manager John Lowcock, Acting Manager, Capital Works Unit  | 9269 3816<br>9339 5142  |  |  |
| Police Integrity Commission   | lan McDonald, Finance and<br>Administration Manager  | 9321 6755   |  |  |
| MINISTER FOR ROADS AND MINISTER FO  | R HOUSING  |   |  |  |
| Aboriginal Housing Office Department of Housing – Land and Housing Corporation  | Elizabeth West, Acting Director<br>Jo Devine, Chief Financial Officer  | 8836 9419<br>8753 8747  |  |  |
| Roads and Traffic Authority   | Barry Garratt, Manager, Reporting and Analysis   | 9218 6123   |  |  |
| City West Housing Pty Ltd<br>Landcom  | Maria Tierney, Accountant Greg South, General Manager, Corporate and Finance   | 9281 8622<br>9841 8783  |  |  |
| MINISTER FOR RURAL AFFAIRS, MINISTE MINISTER FOR EMERGENCY SERVICES   | R FOR LOCAL GOVERNMENT AND   |   |  |  |
| Department of Local Government<br>Department of Rural Fire Service  | John Hogg, Manager, Business Services<br>Peter Hennessy, Manager, Financial<br>Services  | 4428 4200<br>8845 3528  |  |  |
| New South Wales Fire Brigades   | Chris Dunn, Manager, Management Accounting   | 9265 2610   |  |  |
| State Emergency Service   | John Heath, Manager, Finance and Administration  | 4224 2229   |  |  |
| SPECIAL MINISTER OF STATE, MINISTER FOR COMMERCE, MINISTER FOR INDUSTRIAL RELATIONS AND MINISTER FOR THE CENTRAL COAST  |  |   |  |  |
| Building and Construction Industry Long<br>Service Payments Corporation   | Robert Walker, Finance Manager   | 4321 5650   |  |  |
| Department of Commerce Motor Accidents Authority Office of Government Business Office of Government Procurement Superannuation Administration Corporation WorkCover Authority Workers' Compensation (Dust Diseases) Board | Stephen Mudge, Chief Financial Officer<br>Mamoonur Rashid, Financial Controller<br>Ken Page, Manager Corporate Finance<br>Ken Page, Manager Corporate Finance<br>Eric Lo, GM Finance and Administration<br>Roger Matthews, Management Accountant<br>Terrence Zachariah, Manager, Financial<br>Services | 9372 7150<br>8267 1911<br>9372 7170<br>9372 7170<br>9238 5555<br>4321 5369<br>8223 6641 |  |  |

| AGENCY   | CONTACT NAME AND POSITION   | TELEPHONE<br>NUMBER                              |  |  |
|--|---|--|--|--|
| MINISTER FOR TOURISM AND SPORT AN WOMEN  | ID RECREATION AND MINISTER FOR  |  |  |  |
| Department Sport and Recreation<br>Department for Women<br>Centennial Park and Moore Park Trust                                  | John Cuthbert, Finance Manager<br>Sue Gorst, Corporate Services Manager<br>Kim Smith, Manager, Visitor Services<br>Agencies Finance             | 9006 3714<br>9287 1919<br>9931 1537              |  |  |
| Parramatta Stadium Trust<br>State Sports Centre Trust<br>Sydney Cricket and Sports Ground Trust<br>Sydney Olympic Park Authority | Rob Walker, General Manager John Elliot, Manager, Corporate Services Lynda Mackie, Manager, Finance Elizabeth Ogle, Manager, Financial Services | 9683 5755<br>9763 0108<br>9380 0363<br>9714 7144 |  |  |
| Tourism New South Wales  | Kim Smith, Manager, Visitor Services<br>Agencies Finance  | 9931 1537  |  |  |
| MINISTER FOR TRANSPORT SERVICES A  | AND MINISTER FOR THE HUNTER   |  |  |  |
| Ministry of Transport  | Kevin Robinson, Program Manager,<br>Capital Projects  | 9268 2253  |  |  |
| Parramatta Rail Link Project   | Bill Grant, Government Relations Manager  | 9895 2818  |  |  |
| Rail Infrastructure Corporation<br>Port Kembla Port Corporation  | Fred Walker, Finance Manager Tonilee Andrews, Engineering Manager/Port Engineer   | 9224 4464<br>4275 0136                           |  |  |
| Newcastle Port Corporation   | Steve Edmonds, Corporate Secretary-<br>Commercial Manager   | 4985 8207  |  |  |
| Sydney Ports Corporation   | Stephen Potter, Senior Manager, Engineering Services  | 9296 4747  |  |  |
| State Rail Authority   | Ron Bruce, Program Director, Capital Works and Development Division   | 9379 1978  |  |  |
| State Transit Authority  | Paul Schuman, Manager, Business<br>Analysis and Planning  | 9245 5722  |  |  |
| Waterways Authority  | Peter Maunder, Manager, Asset Services  | 9563 8848  |  |  |
| TREASURER AND MINISTER FOR STATE DEVELOPMENT   |   |  |  |  |
| Department of State and Regional<br>Development  | John Grady, Manager, Finance  | 9228 4900  |  |  |
| Treasury   | Robert Mielnik, Deputy Director,<br>Management Services, Office of State<br>Revenue   | 9689 6182  |  |  |
| Crown Property Portfolio   | Graham Fry, Capital Works Engineer,<br>Department of Public Works and<br>Services   | 9372 7304  |  |  |
| Land Development Working Account   | Heny Tan, Senior Financial Analyst,<br>Corporate Accounting and Policy  | 9895 7890  |  |  |